# UCA Staff Senate

Concealed Carry Survey Results Conducted: 3.20.13 – 4.10.13

# **Overall Survey Snapshot**

| Question #1                                       |
|---|
| Please identify if you are a student, faculty, or |
| staff member at UCA                               |

#### Question #2

Faculty and staff should be allowed to carry concealed handguns on campus for self-defense?

#### Question #3

UCA should opt-out of the legislation allowing faculty and staff to carry concealed handguns on campus for self-defense?

#### Question #4

Having concealed handguns on campus for selfdefense would make the campus safer?

#### Question #5

There should be strict regulations and policies governing a person's ability to carry a concealed handgun on campus?

| Students | Faculty | Staff |
|----------|---------|-------|
| 56%      | 25%     | 19%   |

| Agree | Disagree | Neutral |
|-------|----------|---------|
| 47%   | 48%      | 4%      |

| Agree | Disagree | Neutral |
|-------|----------|---------|
| 47%   | 46%      | 7%      |

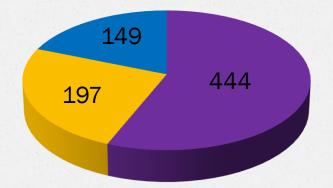
| Agree | Disagree | Neutral |
|-------|----------|---------|
| 44%   | 49%      | 6%      |

| Agree | Disagree | Neutral |
|-------|----------|---------|
| 80%   | 12%      | 8%      |

Question #1 Please identify if you are a student, faculty, or staff member at UCA Question #1 Please identify if you are a student, faculty, or staff member at UCA

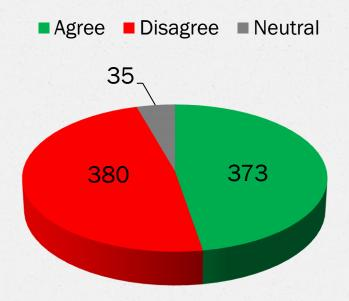
<u>Responses:</u> Student – 444 (56%) Faculty – 197 (25%) Staff – 149 (19%) Total Entries for Q1 = 790 Respondents

Students Faculty Staff




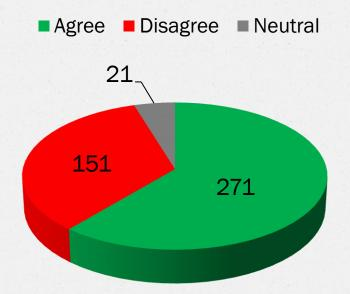
<u>Responses:</u> Agree – 373 (47%) Disagree – 380 (48%) Neutral – 35 (4%) Total Entries for Q2 = 788

#### **Total Responses**



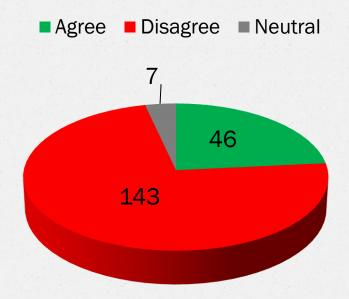
Student Only Responses: Agree - 271 (61%) Disagree - 151 (34%) Neutral - 21 (5%) Total Student Entries for Q2 = 443



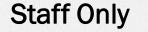


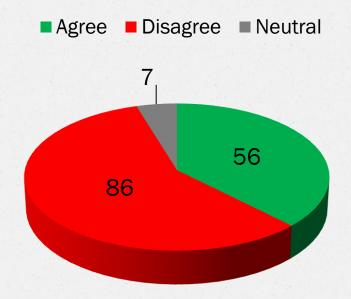
<u>Faculty Only Responses:</u> Agree – 46 (23%) Disagree – 143 (73%) Neutral – 7 (4%) Total Faculty Entries for Q2 = 196



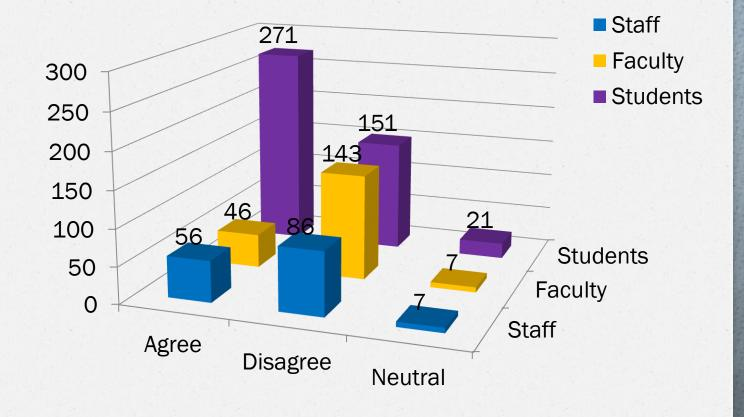


<u>Staff Only Responses:</u> Agree – 56 (38%) Disagree – 86 (58%) Neutral – 7 (5%) Total Staff Entries for Q2 = 149



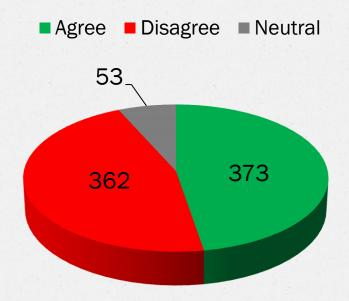


### Question #2 Respondent Comparison Faculty and staff should be allowed to carry concealed handguns on campus for self-defense?

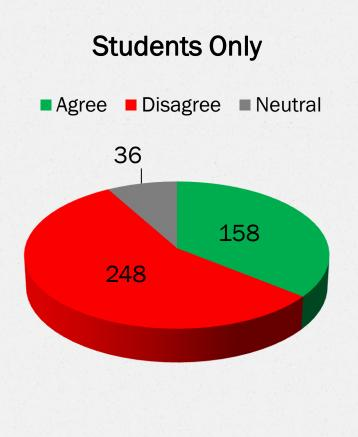


#### <u>Responses:</u> Agree – 373 (47%) Disagree – 362 (46%) Neutral – 53 (7%) Total Entries for Q3 = 788

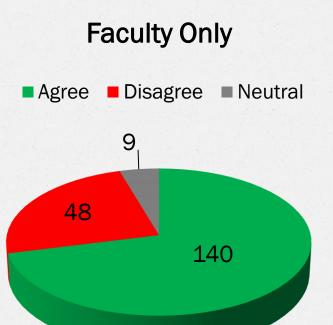
#### **Total Responses**



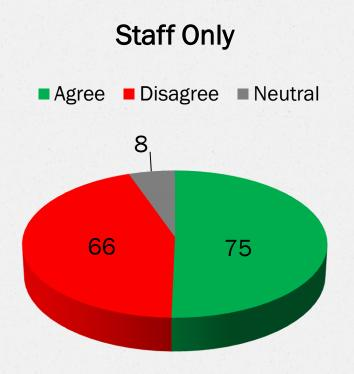
<u>Student Only Responses:</u> Agree – 158 (36%) Disagree – 248 (56%) Neutral – 36 (8%) Total Student Entries for Q3 = 442

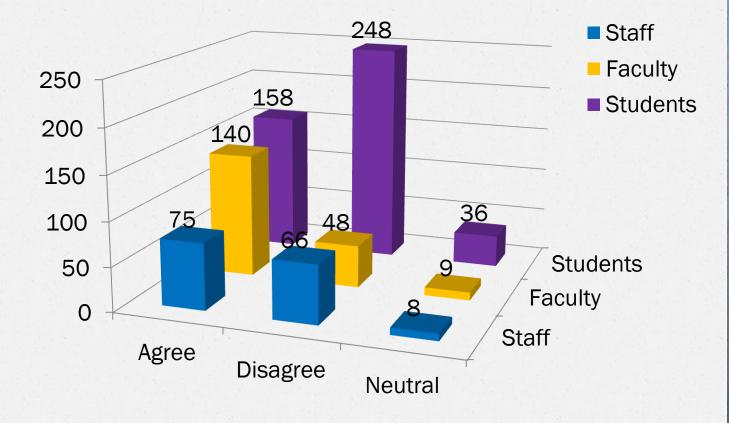


<u>Faculty Only Responses:</u> Agree – 140 (71%) Disagree – 48 (24%) Neutral – 9 (5%) Total Faculty Entries for Q3 = 197



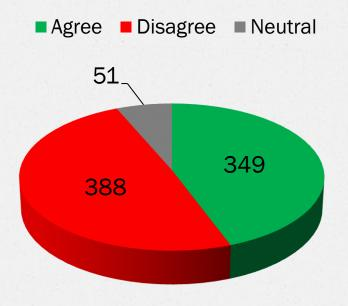
<u>Staff Only Responses:</u> Agree – 75 (50%) Disagree – 66 (44%) Neutral – 8 (5%) Total Staff Entries for Q3 = 149



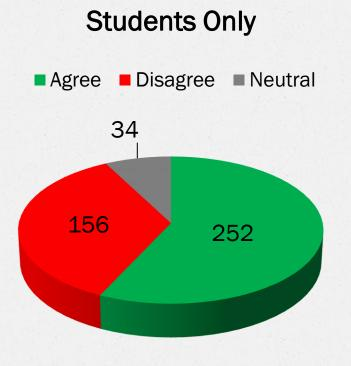


<u>Responses:</u> Agree - 349 (44%) Disagree - 388 (49%) Neutral - 51 (6%) Total Entries for Q4 = 788

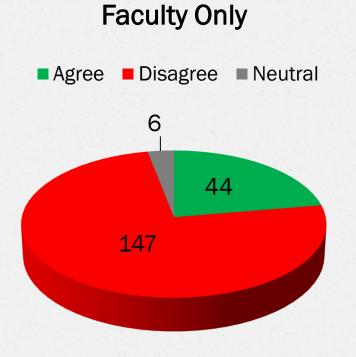
### **Total Responses**



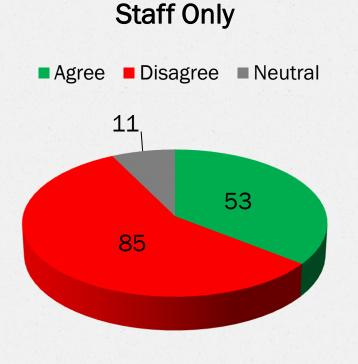
Student Only Responses: Agree - 252 (57%) Disagree - 156 (35%) Neutral - 34 (8%) Total Student Entries for Q4 = 442



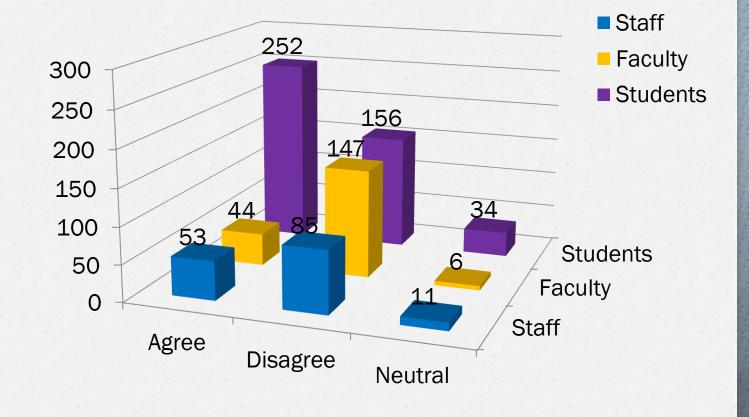
<u>Faculty Only Responses:</u> Agree – 44 (22%) Disagree – 147 (75%) Neutral – 6 (3%) Total Faculty Entries for Q4 = 197




<u>Staff Only Responses:</u> Agree – 53 (36%) Disagree – 85 (57%) Neutral – 11 (7%) Total Staff Entries for Q4 = 149

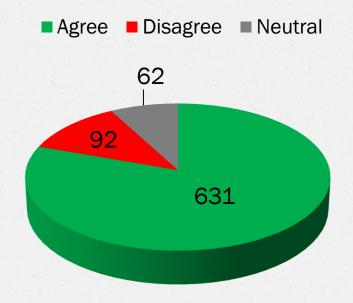


### Question #4 Respondent Comparison Having concealed handguns on campus for self-defense would make the campus safer?

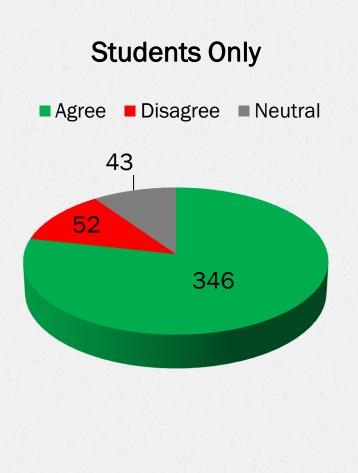


> <u>Responses:</u> Agree – 631 (80%) Disagree – 92 (12%) Neutral – 62 (8%) Total Entries for Q5 = 785

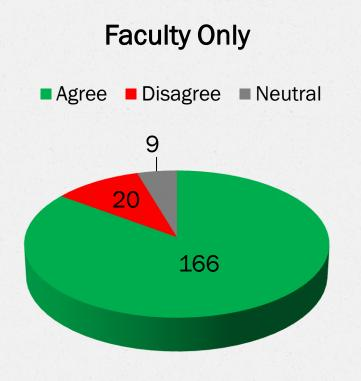




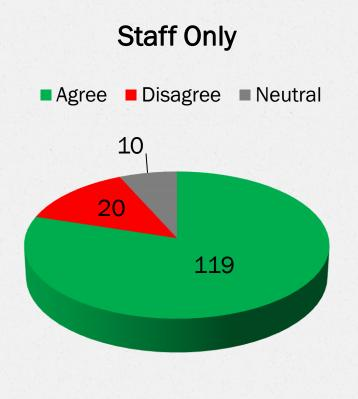
> Student Only Responses: Agree - 346 (78%) Disagree - 52 (12%) Neutral - 43 (10%) Total Student Entries for Q5 = 441

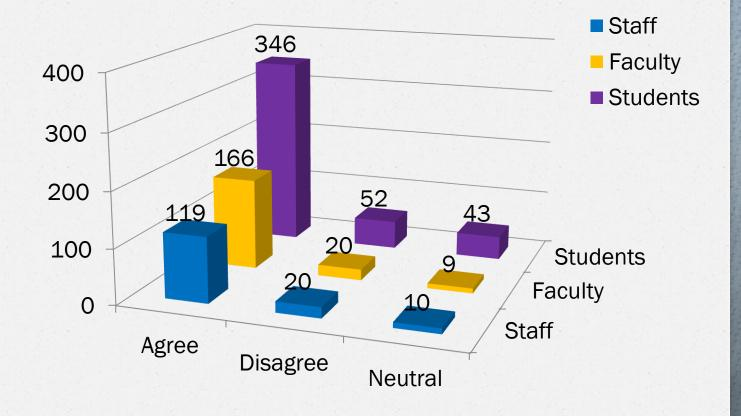


<u>Faculty Only Responses:</u> Agree – 166 (85%) Disagree – 20 (10%) Neutral – 9 (5%) Total Faculty Entries for Q5 = 195



> <u>Staff Only Responses:</u> Agree – 119 (80%) Disagree – 20 (13%) Neutral – 10 (7%) Total Staff Entries for Q5 = 149





For questions about this survey and our two public forums, please contact the UCA Staff Senate.

http://uca.edu/staffsenate/contact/

THANK YOU