201 Donaghey Avenue Harrin Hall 222A Conway, AR 72034 Phone: 501-852-7407 Fax: 501-450-5734 regofc@uca.edu


# Address Change (myUCA Self Service)

**INSTRUCTIONS**: Below are instructions on how to update your address, telephone number, or emergency contacts in myUCA Self Service.

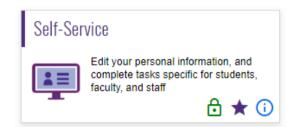
If you are updating your address, as a result of an address hold being placed on your account, please contact the UCA Student Accounts Office at **501-450-5015** or **studentaccounts@uca.edu** to inquire about having that hold removed.

---

#### 1) Log into myUCA using your username and password.




#### 2) Locate and click on the Self-Service task.



### 3) Once you are directed to Self - Service, click on Personal Information



## 4)Click on View Addresses and Phones



5) All available addresses and phone numbers will be shown on this screen. To update, click Update Addresses and Phones



6) Click the Current link beside the address that you would like to update.



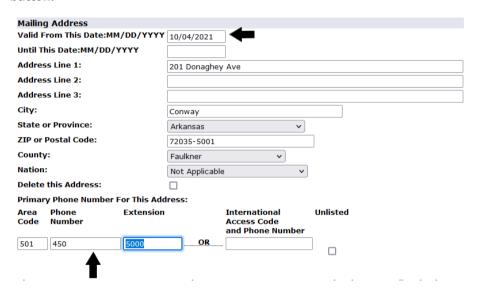
7) Update the "Until This Date" to the current date. This tells the system that your current address is no longer valid as of this date. Once you have entered the date, click Submit at the bottom of the page.



8) You will now see that the "until" date is present on the old address. Insert a new mailing address, using the drop-down and click Submit.



9) Enter the most current date in the "From This Date" field and enter your new address in the fields below. You can also update the primary phone number that should be associated with this address. Once all fields are entered, click the Submit button.



10) Your most current address should now be shown on your screen.

