# **University of Central Arkansas**<sup>™</sup>



# **Operating Budget 2025-2026**





# **Table of Contents**

Letter to the Board of Trustees	
Student Tuition & Fees	SF1-SF8
Operating Budget, FY2025-2026	
Salaries	
Salary Index	i-1–i-6



May 29, 2025

Members of the Board of Trustees:

The following is a summary of the proposed operating budget for fiscal year 2026 (July 1, 2025-June 30, 2026).

This operating budget has been prepared based on the following:

- a. Approval of a 3.96% increase in undergraduate and graduate mandatory tuition and student fees as set forth in the schedule of tuition and fees;
- b. Student semester credit hour production based on 100% of FY24 actual;
- c. Restore 3% reductions from FY25 budget.
- d. Recognized State Appropriations decrease of \$994,654. Educational Excellence Trust Fund (EETF) revenue is budgeted at the FY25 level of \$7,537,862;
- e. Previous approval of the overall increase in room 5.00% and board rates of 5.00%;
- f. Adjustments within existing budgets; and
- g. Commitment of prior year-end funding. Covered expenses are included in the FY26 operating budget, offset by a transfer from Plant Funds.

The budget totals \$211,440,485, an increase of \$10,199,716 or 5.07% over the October revised budget.

The departmental expense budgets are generally held to the same levels as the prior fiscal year (FY25) with a few strategic exceptions.

This budget is prepared with cautious optimism. Primary objectives are to 1) focus on student success, 2) maintain stable reserves, and 3) minimize the financial impact to students and their families.

## **Major Components of Sources**

- a. The Educational & General (E&G) Tuition and Fee budget at \$93,100,346 comprises 44.03% of the total budgeted revenue (58.00% of E&G only) and is based on 100% of FY24 student semester credit hours. The annualized increase in Tuition and Fees is 3.96% or \$417 per year for an undergraduate student enrolled in 15 hours per semester.
- b. The State Appropriation budget at \$62,556,427 represents 29.59% of the total budgeted revenue (38.97% of E&G only). Funding consists of the Revenue Stabilization Act (RSA) and Educational Excellence Trust Fund (EETF).



c. Auxiliary revenues account for 24.09% of the budgeted revenue, which reflects a net increase of 7.62% over all auxiliary units.

### **Major Components of Uses**

- a. Salaries and benefits together make up 55.00% of the operating budget for E&G and Auxiliary, which is consistent with industry standards. Salary items include (i) \$2,067,282 for a 2% COLA for faculty and staff, (ii) \$220,000 for increases related to faculty promotions and advancement, (iii) \$249,741 for a minimum wage increase to \$15 per hour at an annual salary of \$31,200 for all full-time positions, and (iv) \$249,741 faculty longevity bonuses similar to staff career service bonuses.
- b. Maintenance and Operation (M&O) makes up 17.66% of the budget and includes increases for technology contracts, a custodial services contract, food service and housing contracts, and other smaller adjustments.
- c. Scholarships and waivers account for 14.43% of the budget. The change reflects an increase in scholarships based on the change in tuition/fees/room/board.
- d. Debt service comprises 7.54% of the university's operating budget and reflects increases related to the normal payment schedule.

Pursuant to Board Policy 200, this budget is presented for consideration by the Board of Trustees.

Respectfully,

Terri Canuto

Terri Canino Vice President



# UNIVERSITY OF CENTRAL ARKANSAS<sup>™</sup>

2025-2026

Student Tuition & Fees

		2025	5-2026
UNDERGRADUATE	FALL/SPRING	Per Hour	15 Hrs.
General Registration		260.20	3,903.00
Athletic		21.50	322.50
Student Center		4.75	71.25
Facilities Fee		26.25	393.75
HPER/Rec		9.12	136.80
Fine/Performing Arts	i	4.00	60.00
Cooperative Education	on	0.50	7.50
Technology		20.50	307.50
Library		3.00	45.00
Student Success		1.50	22.50
SAB (Student Activity	/ Board)	1.59	23.85
Access and Security		5.00	75.00
Activity Fee	Sem		15.50
Publication	Sem		6.00
Radio Station	Sem		5.00
Health Service	Sem		75.00
Total Per Hour and P	er Sem	357.91	5,470.15
Out of State (Nate 1		200.20	2 002 00
Out-of-State (Note 1	)	260.20	3,903.00
Out-of-State Total		618.11	9,373.15

	2026		
UNDERGRADUATE SUMMER	Per Hour	15 Hrs.	
<u>Per Hour Fees</u>			
General Registration	260.20	3,903.00	
Athletic	21.50	322.50	
Student Center	4.75	71.25	
Facilities Fee	26.25	393.75	
HPER/Rec	9.12	136.80	
Fine/Performing Arts	4.00	60.00	
Cooperative Education	0.50	7.50	
Technology	20.50	307.50	
Library	3.00	45.00	
Student Success	1.50	22.50	
SAB (Student Activity Board)	1.59	23.85	
Access and Security	5.00	75.00	
Total Per Hour	357.91	5,368.65	

		Full Term		
Per Semester/Term Fees	May	& 10-Week	Summer 1	Summer 2
Health Services (Note 2)	37.50	75.00	37.50	37.50
Student Activity	3.50	3.50	3.50	3.50
Total Per Semester/Term Fees	41.00	78.50	41.00	41.00

	2025	5-2026
ONLINE UG FALL/SPRING	Per Hour	15 Hrs.
Online Registration	260.20	3,903.00
Online Fee	122.71	1,840.65
Health Service Sem		75.00
Total Per Hour and Per Sem	382.91	5,818.65

	2	.026
ONLINE UG SUMMER	Per Hour	15 Hrs.
Per Hour Fees		
Online Registration	260.20	3,903.00
Online Fee	122.71	1,840.65
Total Per Hour	382.91	5,743.65

		Full Term		
Per Semester/Term Fees	May	& 10-Week	Summer 1	Summer 2
Health Services (Note 2)	37.50	75.00	37.50	37.50
Total Per Semester/Term Fees	37.50	75.00	37.50	37.50

	2025-2026		
UNDERGRADUATE FULLY ONLINE PROGRAMS	Per Hour	15 Hrs.	
			_
Undergraduate Fully Online Program Registration	319.00	4,785.00	

	2025	5-2026	
UNDERGRADUATE STUDY ABROAD	Per Hour	15 Hrs.	
Undergraduate Study Abroad Registration	291.00	4,365.00	

		2025	5-2026
GRADUATE FALL/S	PRING	Per Hour	12 Hrs.
General Registration		320.70	3,848.40
Athletic		21.50	258.00
Student Center		4.75	57.00
Facilities Fee		26.25	315.00
HPER/Rec		9.12	109.44
Fine/Performing Arts		4.00	48.00
Technology		20.50	246.00
Library		3.00	36.00
Student Success		1.50	18.00
SAB (Student Activity	Board)	1.59	19.08
Access and Security		5.00	60.00
Activity Fee	Sem		15.50
Publication	Sem		6.00
Radio Station	Sem		5.00
Health Service	Sem		75.00
Total Per Hour and Pe	er Sem	417.91	5,116.42
Out-of-State (Note 1)		320.70	3,848.40
Out-of-State Total		738.61	8,964.82

	20	026
GRADUATE SUMMER	Per Hour	12 Hrs.
Per Hour Fees		
General Registration	320.70	3,848.40
Athletic	21.50	258.00
Student Center	4.75	57.00
Facilities Fee	26.25	315.00
HPER/Rec	9.12	109.44
Fine/Performing Arts	4.00	48.00
Technology	20.50	246.00
Library	3.00	36.00
Student Success	1.50	18.00
SAB (Student Activity Board)	1.59	19.08
Access and Security	5.00	60.00
Total Per Hour	417.91	5,014.92

		Full Term		
Per Semester/Term Fees	May	& 10-Week	Summer 1	Summer 2
Health Services (Note 2)	37.50	75.00	37.50	37.50
Student Activity	3.50	3.50	3.50	3.50
Total Per Semester/Term Fees	41.00	78.50	41.00	41.00

	2025-2026			
ONLINE GRAD FALL/SPRING	Per Hour	12 Hrs.		
Online Registration	320.70	3,848.40		
Online Fee	122.21	1,466.52		
Health Service Sem		75.00		
Total Per Hour and Per Sem	442.91	5,389.92		

# **BOARD POLICY 630 FEE SCHEDULE**

	2026			
ONLINE GRAD SUMMER		Per Hour	12 Hrs.	
Per Hour Fees				
Online Registration		320.70	3,848.40	
Online Fee		122.21	1,466.52	
Total Per Hour		442.91	5,314.92	
		Full Term		
Per Semester/Term Fees	May	& 10-Week	Summer 1	Summer 2
Health Services (Note 2)	37.50	75.00	37.50	37.50
Total Per Semester/Term Fees	37.50	75.00	37.50	37.50

	2025-2026		
GRADUATE FULLY ONLINE PROGRAMS	Per Hour	12 Hrs.	
Graduate Fully Online Program Registration	363.00	4,356.00	

The eligible Program List can be found at the following link: <u>https://uca.edu/go/dflat</u>

	2025-2026		
GRADUATE STUDY ABROAD	Per Hour	12 Hrs.	
Graduate Study Abroad Registration	335.00	4,020.00	

# **BOARD POLICY 630 FEE SCHEDULE**

### **Explanatory Notes:**

Note 1 – Scholarships for Out-of-State Tuition are awarded for:

- a. Students residing in University housing may qualify for the out-of-state tuition scholarship by admission with the following minimum GPA:
  - i. Entering freshmen must have a minimum 2.5 high school GPA (on a 4.00 scale)
  - ii. Undergraduate transfer students must have a minimum 2.0 GPA (on a 4.00 scale) on prior undergraduate coursework
  - iii. Graduate students must have a minimum 2.7 undergraduate GPA (on a 4.00 scale), a 3.0 undergraduate GPA in the last 60 credit hours, or a 3.0 graduate GPA on any coursework taken at another institution
     Students not meeting the above may qualify based upon a successful admissions appeal or admission pursuant to other University requirements.
- b. Full-time students receiving a full tuition scholarship provided by unrestricted funds of the University (State Statute 6-82-103)
- c. UCA graduates who are dues paying members of the UCA Alumni Association
- d. Children or grandchildren (age 26 or under) of UCA graduates who are dues paying members of the UCA Alumni Association
- e. Students who are members or dependents of members of the armed forces stationed in the State of Arkansas pursuant to military orders as stated in State Statute 6-60-205 or Section 702 of the Veterans Access, Choice and Accountability Act of 2014
- f. Students who are veterans or dependents of veterans where: 1) the veteran was discharged no more than 3 years prior to enrollment, after a period of service of at least 90 days, and 2) the veteran is using VA education benefits under the Montgomery GI Bill (Chapter 30) or the veteran or dependent is using benefits under the Post 9/11 GI Bill (Chapter 33), and 3) the veteran resides in the state in which the institution is located while the student is attending (pursuant to military orders as stated in the Veterans Access, Choice, and Accountability Act of 2014 (HR 3230))
- g. Undergraduate students whose permanent address is in one of the states contiguous to the state of Arkansas (Texas, Oklahoma, Missouri, Tennessee, Mississippi, and Louisiana)
- h. Graduate students whose permanent address is in one of the states contiguous to the state of Arkansas (Texas, Oklahoma, Missouri, Tennessee, Mississippi, and Louisiana)
- i. Graduate students who have a full-time graduate assistantship
- j. Graduate students enrolled in a clinical residency program that requires the student to be employed and reside in-state during program enrollment.
- k. Courses offered through the Division of Outreach and Community Engagement.
- I. Courses offered online
- m. Courses offered during the summer

Note 2 - The maximum Health Services fee is \$75 for summer.

### **Additional Information:**

- 1. Course, lab, and department fees are not included and vary per individual class schedule.
- 2. Undocumented students pay out-of-state tuition unless they live in university housing.

There may be exceptions/modifications for international students pursuant to a contract with another entity.



### HOUSING & RESIDENCE LIFE

## 2025-2026 Room & Board Rates

<u>Residence Halls/Greek Village</u>	Double Room Rate Per Semester	Single Room Rate Per Semester
TER 1: Arkansas Hall, Bernard Hall, and Housing Staff Room	\$2,604	\$3,305
TER 2: Baridon, Bear, Carmichael, Conway, Hughes, and State Halls, BUCs/KS	\$2,770	\$3,670
TER 3: Farris Hall and New Hall	N/A	\$3,745
TER 4: Donaghey Hall, The 425 House, Greek Village Phase I & II	\$3,113	\$4,233

#### **Apartments**

TIER 1: Stadium Park, Oak Tree, Georgetown	\$2,935	\$3,735
TIER 2: Erbach, Torreyson, Bear Village, The Edge	\$3,113	\$4,233

Break Housing	Double Room Rate	Single Room Rate
Winter Break	\$475	\$650
Spring Break	\$150	\$225
May Intersession	\$575	\$575
Summer I	\$635	\$835
Summer II + August Intersession (\$185 credit if you properly check out by August 8th)	\$820	\$1,020
Nightly Rate used for approved early arrivals, late stays, camps, and other special circumstances	\$23 per night	\$30 per night
NOTE: Apartments, Donaghey Hall, and Greek Village are open during Winter and Spring Breaks	•	

rtments, Donaghey Hall, and Greek Village are open during Winter and Spring Brea

#### Meal Plans

Residence Hall Meal Plan Options Rate per s	
Total Access (in the cafe) + \$250 Dining Dollars	\$2,179
200 Block meals + \$250 Dining Dollars	\$2,472

#### **Apartment Meal Plan Options**

ONLY Apartments, Greek Village, and Donaghey Hall:	-
\$800 Dining Dollars (+ \$35 Bonus DD)	\$800
\$1100 Dining Dollars (+ \$75 Bonus DD)	\$1,100

IMPORTANT: Freshmen are required to live on campus. Apartments are available to students who are entering their second academic year. Single rooms are limited and upgrades are available space permitting. Meal plans are mandatory for all residents and may only be changed before classes begin each term. Any resident can choose a Residence Hall meal plan. You must be in an Apartment, Donaghey, or Greek Village to choose from the All Dining Dollar plans. Unused Dining Dollars will expire at the end of the Summer II term. Unused Block meals do not carry over from fall to spring. The residence halls close for break periods with housing available for additional cost. Apartments, Donaghey, and Greek Village are open during winter and spring breaks. Summer Housing is available in one of the residence halls.



# UNIVERSITY OF CENTRAL ARKANSAS<sup>™</sup>

2025-2026

**Operating Budget** 



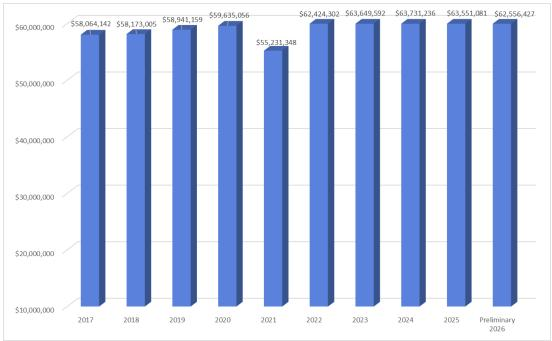
# **Operating Budget**



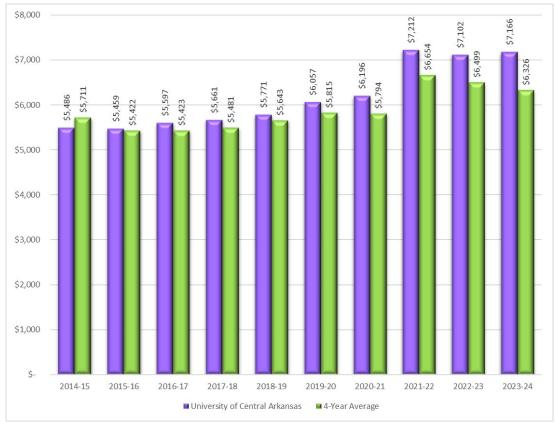
# **Table of Contents**

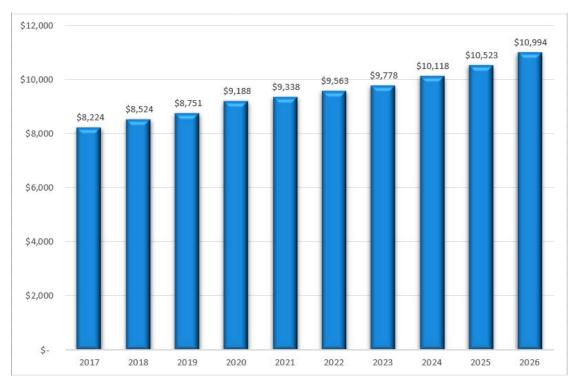
Income & Expense Summary & Charts	1-8
Income & Expense Detail	-24

# University of Central Arkansas RSA & Educational Excellence FY17-FY26




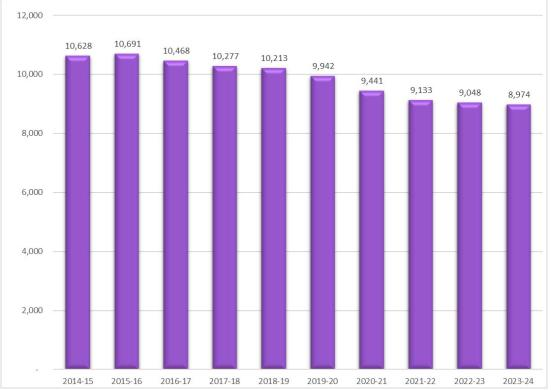
# University of Central Arkansas State Funding Per Annualizes FTE 2014-2015 to 2023-2024





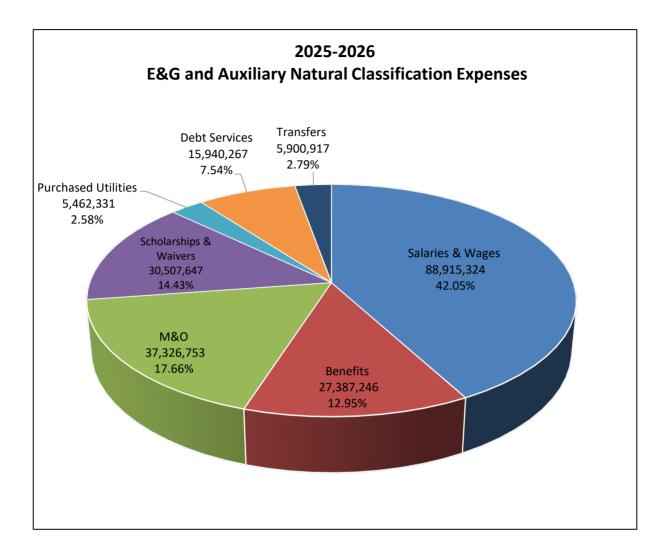
# UCA Annualized Tuition & Fees, FY17-FY26 Based on 15 Hours Per Semester





	University of Central Arkansas FY26 Budget						
	October Revised FY25 Compared to FY26 Budget FY25 October FY26 Dollar % % of						
		Revised	Budget	Change	Change	Budget	
1	Tuition & Fees	85,944,240	93,100,346	7,156,106	8.33%	44.03%	
2	State Appropriations	63,551,081	62,556,427	(994,654)	-1.57%	29.59%	
3	Sales & Services	381,215	407,042	25,827	6.77%	0.19%	
4	Organized Activities	171,699	471,128	299,429	174.39%	0.22%	
5	Grants & Contracts	115,000	175,000	60,000	52.17%	0.08%	
6	Other Sources	3,750,195	3,797,412	47,217	1.26%	1.80%	
7	Total E&G Revenue	153,913,430	160,507,355	6,593,925	4.28%	75.91%	
8	Auxiliary Income	47,327,339	50,933,130	3,605,791	7.62%	24.09%	
9	Total Income	201,240,769	211,440,485	10,199,716	5.07%	100.00%	
10	Salaries & Wages	86,430,836	88,915,324	2,484,488	2.87%	42.05%	
11	Benefits	26,542,001	27,387,246	845,245	3.18%	12.95%	
12	M&O	34,398,941	37,326,753	2,927,812	8.51%	17.66%	
13	Scholarships & Waivers	29,766,736	30,507,647	740,911	2.49%	14.43%	
14	Purchased Utilities	5,619,057	5,462,331	(156,726)	-2.79%	2.58%	
15	Debt Service	15,885,420	15,940,267	54,847	0.35%	7.54%	
16	Transfers	2,597,778	5,900,917	3,303,139	127.15%	2.79%	
17	Total Expenditures	201,240,769	211,440,485	10,199,716	5.07%	100.00%	

Notes	Notes to the Budget			
1	Restore 3% reduction from FY25 \$2,378,567; New Tuition \$3,112,848; Other Adjustments \$1,664,691.			
2	Decrease in State Appropriations \$994,654.			
3-6	Restore 3% reductions from FY25 and other adjustments.			
10-11	E&G and Auxiliary consists of 2% COLA, Hourly Rate increase to \$15/hr, Faculty Longevity Bonus, Faculty Promotion and Advancement, Net position upgrades for critical areas.			
12	E&G maintenance and operational expense increase to support software, physical plant, and professional services; Auxiliary expense increase for the food service contract, and other increased expenses.			
13	E&G scholarships correlate with tuition and fees increases. Athletic scholarships correspond with tuition/fees/room/board increases.			
14	Reallocation of utility costs.			
15	E&G and Auxiliary net debt service related to normal payment schedule.			
16	E&G transfers include College of Health and Behavioral Science college and program fees, First Year Experience fees, College of Business fees, and Applied Music fees. Auxiliary R&R transfers increase in the contingency reserves.			



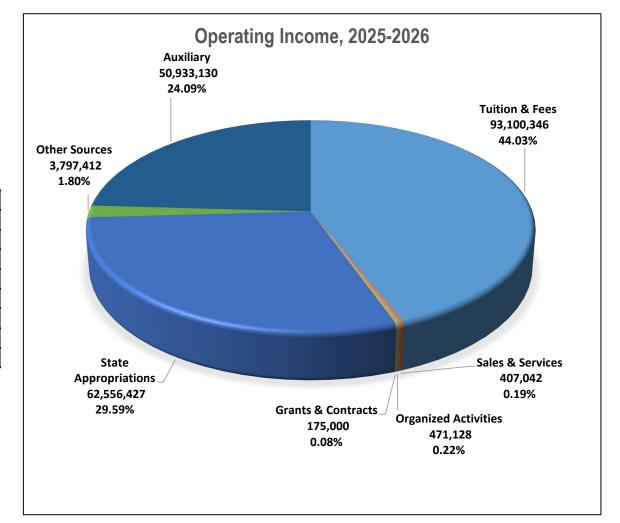
# 2025-2026 Budget for Operating Expenses-Natural Classification

	FY25 October Revised	FY26 Budget Change		% Change	% of Budget
Salaries & Wages	86,430,836	88,915,324	2,484,488	2.87%	42.05%
Benefits	26,542,001	27,387,246	845,245	3.18%	12.95%
M&O	34,398,941	37,326,753	2,927,812	8.51%	17.66%
Scholarships & Waivers	29,766,736	30,507,647	740,911	2.49%	14.43%
Purchased Utilities	5,619,057	5,462,331	(156,726)	-2.79%	2.58%
Debt Service	15,885,420	15,940,267	54,847	0.35%	7.54%
Transfers	2,597,778	5,900,917	3,303,139	127.15%	2.79%
Total Expenditures	201,240,769	211,440,485	10,199,716	5.07%	100.00%

# UCA 2025-2026 Budget

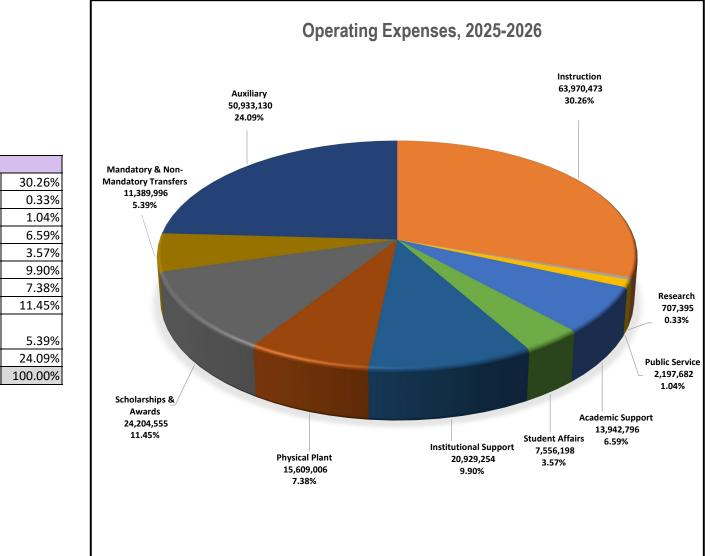
E&G and Auxiliary Operating Income

2025-2026 Sources Operating Income							
Tuition & Fees	93,100,346	44.03%					
Sales & Services	407,042	0.19%					
Organized Activities	471,128	0.22%					
Grants & Contracts	175,000	0.08%					
State Appropriations	62,556,427	29.59%					
Other Sources	3,797,412	1.80%					
Auxiliary	50,933,130	24.09%					
TOTAL	211,440,485	100.00%					



INCOME SUMMARY	2025-2026	October Revised 2024-2025	INCREASE/ DECREASE AMOUNT	% CHANGE PREVIOUS YEAR
EDUCATIONAL AND GENERAL				
Tuition & Fees	93,100,346	85,944,240	7,156,106	8.33%
Sales & Services	407,042	381,215	25,827	6.77%
Organized Activities Related to Instruction	471,128	171,699	299,429	174.39%
Grants & Contracts	175,000	115,000	60,000	52.17%
State Appropriations	$62,\!556,\!427$	63,551,081	(994,654)	-1.57%
Other Sources	3,797,412	3,750,195	47,217	1.26%
TOTAL E&G INCOME	160,507,355	153,913,430	6,593,925	4.28%
AUXILIARY ENTERPRISES Athletics	8,355,808	8,301,765	54,043	0.65%
Housing	23,626,407	21,925,267	1,701,140	7.76%
Food Service	11,689,755	10,873,544	816,211	7.51%
<b>Ronnie Williams Student Center</b>	1,210,252	1,180,573	29,679	2.51%
Farris Fields	$124,\!552$	120,815	3,737	3.09%
Thomas Courtway Recreation Center	2,257,297	2,190,224	67,073	3.06%
Bookstore	609,057	590,949	18,108	3.06%
Dr. Pastor Student Health Clinic	$1,\!575,\!294$	1,530,523	44,771	2.93%
Post Office	46,151	45,000	1,151	2.56%
Access and Security	1,438,557	568,679	869,878	152.96%
TOTAL AUXILIARY INCOME	50,933,130	47,327,339	3,605,791	7.62%
GRAND TOTAL INCOME	211,440,485	201,240,769	10,199,716	5.07%

# UCA 2025-2026 Budget



#### **E&G and Auxiliary Operating Expenses**

2025-2026 Operating Expense								
Instruction	63,970,473	30.26%						
Research	707,395	0.33%						
Public Service	2,197,682	1.04%						
Academic Support	13,942,796	6.59%						
Student Affairs	7,556,198	3.57%						
Institutional Support	20,929,254	9.90%						
Physical Plant	15,609,006	7.38%						
Scholarships & Awards	24,204,555	11.45%						
Mandatory & Non-								
Mandatory Transfers	11,389,996	5.39%						
Auxiliary	50,933,130	24.09%						
TOTAL	211,440,485	100.00%						

		October Revised	INCREASE/	% CHANGE
	2025-2026	2024-2025	DECREASE AMOUNT	PREVIOUS YEAR
EXPENSE SUMMARY				
EDUCATIONAL AND GENERAL				
Instruction	63,970,473	62,408,536	1,561,937	2.50%
Research	707,395	662,334	45,061	6.80%
Public Service	2,197,682	2,161,935	35,747	1.65%
Academic Support				
Library	3,378,858	3,184,877	193,981	6.09%
Organized Activities	911,419	595,146	316,273	$\boldsymbol{53.14\%}$
Other Academic Support	9,652,519	9,467,645	184,874	1.95%
Student Affairs	7,556,198	7,088,978	467,220	6.59%
Institutional Support	20,929,254	20,793,767	135,487	0.65%
Physical Plant				
<b>Operation &amp; Maintenance</b>	13,439,939	12,097,385	1,342,554	11.10%
Utilities	2,169,067	2,169,067	-	0.00%
Scholarships and Awards	24,204,555	23,868,555	336,000	1.41%
Mandatory Transfers	7,952,097	7,913,168	38,929	0.49%
Non-Mandatory Transfers	3,437,899	1,502,037	1,935,862	128.88%
TOTAL E & G EXPENSES	160,507,355	153,913,430	6,593,925	4.28%
AUXILIARY ENTERPRISES				
Athletics	8,355,808	8,301,765	54,043	0.65%
Housing	23,626,407	21,925,267	1,701,140	7.76%
Food Service	11,689,755	10,873,544	816,211	7.51%
<b>Ronnie Williams Student Center</b>	1,210,252	1,180,573	29,679	2.51%
Farris Fields	124,552	120,815	3,737	3.09%
Thomas Courtway Recreation Center	2,257,297	2,190,224	67,073	3.06%
Bookstore	609,057	590,949	18,108	3.06%
Dr. Pastor Student Health Clinic	1,575,294	1,530,523	44,771	2.93%
Post Office	46,151	45,000	1,151	2.56%
Access & Security	1,438,557	568,679	869,878	152.96%
TOTAL AUXILIARY EXPENSES	50,933,130	47,327,339	3,605,791	7.62%
GRAND TOTAL EXPENSES	211,440,485	201,240,769	10,199,716	5.07%

		October Revised	INCREASE/ DECREASE	% CHANGE
	2025-2026	2024-2025		<b>REVIOUS YEAR</b>
INCOME DETAIL	2023-2020	2024-2020	AMOUNT	MEVIOUS IEAN
EDUCATIONAL AND GENERAL				
TUITION & FEES				
Registration Fees	49,407,607	45,674,134	3,733,473	8.17%
Online Tuition	17,945,245	16,659,102	1,286,143	7.72%
Concurrent Credit Fees	829,627	800,000	29,627	3.70%
Out of State Fees	5,352,838	5,192,253	160,585	3.09%
Facilities Fees	6,508,715	6,313,454	195,261	3.09%
Performing Arts Fees	902,198	902,198	-	0.00%
Cooperative Education Fees	103,870	100,754	3,116	3.09%
Tuition Payment Plan	99,930	96,932	2,998	3.09%
Technology Fee	5,089,902	4,944,613	145,289	2.94%
Online Technology Fees	1,633,045	1,584,053	48,992	3.09%
Library Fee	727,742	727,742	-	0.00%
Student Success Fee	348,857	338,391	10,466	3.09%
Applied Music Fees	25,000	24,104	896	3.72%
<b>Division of Outreach &amp; Community Engagement</b>				
OCE Non-Credit	44,115	42,792	1,323	3.09%
Late Registration Fees	7,365	7,146	219	3.06%
Coll of Health and Behav Sci Fee	1,138,677	656,017	482,660	73.57%
Coll of Nat Science and Math Fee	385,691	374,120	11,571	3.09%
Coll of Business Fee	850,000	425,000	425,000	100.00%
Coll of Arts, Humanities & Soc Sci Fee	215,868	275,868	(60,000)	-21.75%
Coll of Health and Behav Sci Lab Fee	919,019	252,139	666,880	264.49%
Coll of Nat Science and Math Lab Fee	147,620	143,191	4,429	3.09%
Honors College Participant Fees	64,570	62,633	1,937	3.09%
Graduation Fees	136,930	132,822	4,108	3.09%
International Student Activity/Adm Fee	178,165	178,165	-	0.00%
Teacher Education Candidate Fees	37,750	36,617	1,133	3.09%
Student Activity Fees	842,458	817,185	25,273	3.09%
Less Transfer/Student Government Assoc	(842,458)	(817,185)	(25,273)	3.09%
TOTAL TUITION & FEES - NET	93,100,346	85,944,240	7,156,106	8.33%
SALES AND SERVICES				
VA Reporting Fee	4,266	4,000	266	6.65%
<b>Reynolds Performance Hall Ticket Sales</b>	382,442	356,881	25,561	7.16%
Theatre Receipts	6,667	6,667	- ,	0.00%
Music Receipts	6,667	6,667	-	0.00%
M&R Proceeds	7,000	7,000	-	0.00%
TOTAL SALES AND SERVICES	407,042	381,215	25,827	6.77%
		, -		

			INCREASE/	%CHANGE
	2025-2026	October Revised 2024-2025	DECREASE AMOUNT	PREVIOUS YEAR
EDUCATIONAL AND GENERAL INCOME - CONT.				
ORGANIZED ACTIVITIES RELATED TO INSTRUCTION	N			
Reading Center	1,170	1,170	-	0.00%
Communication Science & Disorders Clinic	30,958	30,029	929	3.09%
Community Language School	11,000	12,500	(1,500)	-12.00%
Child Study Center	128,000	128,000	-	0.00%
Interprofessional Teaching Clinic	300,000	-	300,000	100.00%
TOTAL ORGANIZED ACTIVITIES	471,128	171,699	299,429	174.39%
GRANTS & CONTRACTS	175,000	115,000	60,000	52.17%
STATE APPROPRIATIONS	62,556,427	63,551,081	(994,654)	-1.57%
OTHER SOURCES				
E&G Building Rentals	226,541	203,611	22,930	11.26%
Collection Fees	215,000	215,000	,	0.00%
Traffic Fines	68,982	65,566	3,416	5.21%
Technology Revenue	52,730	57,230	(4,500)	-7.86%
Miscellaneous	3,234,159	3,208,788	25,371	0.79%
TOTAL OTHER SOURCES	3,797,412	3,750,195	47,217	1.26%
TOTAL EDUCATIONAL & GENERAL INCOME	160,507,355	153,913,430	6,593,925	4.28%

			INCREASE/	6 CHANGE
		October Revised	DECREASE	OTANGE
	2025-2026	2024-2025	AMOUNT PRE	VIOUS YEAR
INCOME DETAIL				
AUXILIARY ENTERPRISES				
ATHLETICS				
Athletic Fees	5,202,267	5,072,565	129,702	2.56%
UCA Foundation Transfers	278,200	278,200	-	0.00%
Ticket Sales/Transfers	520,000	520,000	-	0.00%
NCAA Conference Revenue Share	974,341	1,250,000	(275,659)	-22.05%
Game Guarantees	1,006,000	806,000	200,000	24.81%
Special Events/Royalties	170,000	170,000	-	0.00%
Sky Box Rentals	205,000	205,000	-	0.00%
TOTAL ATHLETICS	8,355,808	8,301,765	54,043	0.65%
HOUSING				
Sales and Services	410,916	397,000	13,916	3.51%
Rent	20,731,636	19,246,817	1,484,819	7.71%
BearCard	5,982	5,950	32	0.54%
Retirement Center	2,477,873	2,275,500	202,373	8.89%
TOTAL HOUSING	23,626,407	21,925,267	1,701,140	7.76%
FOOD SERVICE	11,689,755	10,873,544	816,211	7.51%
RONNIE WILLIAMS STUDENT CENTER				
Student Center Fees	1,115,330	1,085,689	29,641	2.73%
Commissions	94,922	94,884	38	0.04%
TOTAL RONNIE WILLIAMS STUDENT CENTER	1,210,252	1,180,573	29,679	2.51%

AUXILIARY ENTERPRISES INCOME - CONT.	2025-2026	October Revised 2024-2025	INCREASE/ DECREASE AMOUNT	% CHANGE PREVIOUS YEAR
FARRIS FIELDS	124,552	120,815	3,737	3.09%
THOMAS COURTWAY RECREATION CENTER	2,257,297	2,190,224	67,073	3.06%
BOOKSTORE	609,057	590,949	18,108	3.06%
DR. PASTOR STUDENT HEALTH CLINIC	1,575,294	1,530,523	44,771	2.93%
POST OFFICE	46,151	45,000	1,151	2.56%
ACCESS AND SECURITY	1,438,557	568,679	869,878	152.96%
TOTAL AUXILIARY ENTERPRISES INCOME	50,933,130	47,327,339	3,605,791	7.62%
GRAND TOTAL INCOME	211,440,485	201,240,769	10,199,716	5.07%

	2025-2026								
	Salaries	Fringes	GA/Student & Extra Help	Supplies & Services	Capital Equipment	Transfers	TOTAL	Oct Rev 2024-2025 Total	% Change Previous Year
EXPENSE DETAIL			r						
EDUCATIONAL & GENERAL									
INSTRUCTION									
NATURAL SCIENCES & MATHEMATICS Math and Science Start-Up Math and Science Lab Fee	-	-	-	97,000 27,020	-	-	97,000 27,020	97,000 27,020	0.00% 0.00%
Jewel Moore Nature Reserve Biology	- 2,377,593	- 760.830	-	5,826 118,036	-	-	5,826 3,256,459	5,826 3,199,773	0.00% 1.77%
Chemistry & Biochemistry Mathematics	1,353,105 1,329,168	432,993 425,334	-	73,645	-	-	1,859,743 1,763,124	1,822,788 1,574,987	2.03% 11.95%
Physics, Astronomy, & Engineering	1,029,339	329,388	-	43,979		-	1,402,706	1,360,798	3.08%
Computer Science & Engineering Geography	1,345,965 466,506	430,709 149,282	-	4,987 12,959	9,195 -	-	1,790,856 628,747	1,767,336 617,635	1.33% 1.80%
TOTAL NATURAL SCIENCES & MATHEMATICS	7,901,676	2,528,536	-	392,074	9,195	-	10,831,481	10,473,163	3.42%
ARTS, HUMANITIES & SOCIAL SCIENCES School of Language & Literature	1,711,713	547,748	-	19.982	-	-	2,279,443	2,241,744	1.68%
History Philosophy & Religious Studies	1,085,744 601,079	347,438 192,345	-	14,368 4,742	-	-	1,447,550 798,166	1,419,515 780,674	1.97% 2.24%
Gov, Pubic Service, & Int'l Studies	740,792	237,054	-	4,825	-	-	982,671	994,272	-1.17%
Sociology, Criminology and Anthropology Film, Theatre, & Creative Writing	915,722 1,341,769	293,031 429,366	-	5,294 36,443	-	-	1,214,047 1,807,578	1,189,729 1,770,910	2.04% 2.07%
Drama Dept of Art & Design	- 1,382,921	-442,535	-	14,485 26,981	-	-	14,485 1,852,437	14,485 1,866,563	0.00% -0.76%
Music School of Communication	2,070,504 1,539,158	662,561	-	5,517 30,339	-	-	2,738,582 2,062,028	2,704,917 1,841,268	1.24%
Center for Writing & Communication	1,039,108 -	492,531 -	-	27,529	-	-	27,529	27,529	11.99% 0.00%
Band/Symphony/Choral/Special Music/Pep Band Bears Marching Band	-	-	-	12,079 51,400	-	-	12,079 51,400	12,079 50,000	0.00% 2.80%
Performing Arts Fees TOTAL ARTS, HUMANITIES & SOCIAL SCIENCES	- 11,389,402		-	451,099 705,083	-	-	451,099 15,739,094	451,099 15,364,784	0.00%
HEALTH & BEHAVIORAL SCIENCES	_,,_0_	.,,		,			001		
Dept of Communication Science & Disorders	975,407	312,130	-	43,182	-	-	1,330,719	1,315,235	1.18%
Exercise and Sport Science Dept of Nutrition & Family Sciences	1,240,447 700,370	396,943 224,118	10,000	76,544 57,453	-	-	1,723,934 981,941	1,675,464 995,976	2.89% -1.41%

		2025-2026							
								Oct Rev	
			GA/Student	Supplies	Capital			2024-2025	% Change
	Salaries	Fringes	& Extra Help	& Services	Equipment	Transfers	TOTAL	TOTAL	<b>Previous Year</b>
HEALTH & BEHAVIORAL SCIENCES - CONT.									
Psychology/Counseling	1,618,184	517,819	-	67,422	-	-	2,203,425	2,136,453	3.13%
Health Sciences	842,213	269,508	-	91,550	-	-	1,203,271	1,135,928	5.93%
School of Nursing	2,182,502	698,401	-	76,944	-	-	2,957,847	2,890,335	2.34%
Nursing Graduate & Assessment	-	-	-	19,810	-	-	19,810	19,810	0.00%
Occupational Therapy	963,737	308,396	-	44,239	-	-	1,316,372	1,199,915	9.71%
Physical Therapy	1,473,596	471,551	-	114,520	-	-	2,059,667	2,003,709	2.79%
Military Science	31,200	9,984	-	3,816	-	-	45,000	42,254	6.50%
Physical Therapy Special	-	-	-	1,774	-	-	1,774	1,774	0.00%
TOTAL HEALTH & BEHAVIORAL SCIENCES	10,027,656	3,208,850	10,000	597,254	-	-	13,843,760	13,399,311	3.32%
BUSINESS ADMINISTRATION									
Marketing and Management	2,209,034	706,891	-	6,860	-	-	2,922,785	2,870,204	1.83%
Master Business Administration	74,347	23,791	-	2,039	-	-	100,177	98,251	1.96%
Economics	1,834,865	587,157	-	7,801	-	-	2,429,823	2,388,661	1.72%
<b>Computer Information Systems &amp; Analytics</b>	1,263,943	404,462	-	5,914	-	-	1,674,319	1,639,670	2.11%
Accounting	1,371,008	438,722	-	6,500	-	-	1,816,230	1,820,705	-0.25%
AACSB Support	27,068	8,662	-	-	-	-	35,730	25,695	39.05%
TOTAL BUSINESS ADMINISTRATION	6,780,265	2,169,685	-	29,114	-	-	8,979,064	8,843,186	1.54%
EDUCATION									
Dept of Elem, Literacy, & Special Educ	1,067,833	341,706	_	26,729	-	-	1,436,268	1,303,432	10.19%
Teaching & Learning	1,007,033	395,609	-	32,080	-	-	1,663,968	1,303,432 1,750,622	-4.95%
Candidate Services & Field Experience	1,230,275	35,605	-	32,080 72,297	-	-	227,710	234,889	-4.95%
Technology Learning Center	85.164	27,252	_	3.091	_		115,507	113,330	1.92%
Leadership Studies	882,358	282,355	_	25,729	_	_	1,190,442	1,174,207	1.32%
NCATE	13,749	4,400	_	4,400	_	_	22,549	12,515	80.18%
TOTAL EDUCATION	3,403,120	1,088,998	-	164,326	-	-	4,656,444	4,588,995	1.47%
	0,100,120	1,000,000		101,020			1,050,111	1,000,000	1.1770
CENTER GLOBAL LEARNING & ENGAGEMENT	515,495	164,958	-	32,169	-	_	712,622	693,629	2.74%
ED ABROAD & NATIONAL STUDENT EXC	-	-	-	8,104	-	_	8,104	8,104	0.00%
INTENSIVE ENGLISH	166,346	53,231	_	7,649	-	-	227,226	222,923	1.93%
HONORS COLLEGE	633,851	202,832	_	81,951	-	-	918,634	886,185	3.66%
GRADUATE ASSISTANTS	-		1,273,082	-	-	-	1,273,082	1,273,082	0.00%
LEARNING COMMUNITIES	128,005	40,962	45,000	39,381	-	-	253,348	216,272	17.14%
CTR FOR EXC IN TEACH & ACAD LEADSHP	340.491	108.957	-	47.485	-	-	496,933	487.644	1.90%

				2025-2026					
				2020 2020				Oct Rev	
			GA/Student	Supplies	Capital			2024-2025	% Change
	Salaries	Fringes	& Extra Help	& Services	Equipment	Transfers	TOTAL	TOTAL	Previous Year
SUMMER TEACHING SALARY	1,937,061	619,860	-	-	-	-	2,556,921	2,556,921	0.00%
SUMMER SCHOOL PROFITS	-	-	-	78,409	-	-	78,409	78,409	0.00%
INSTRUCTIONAL RESERVE	564,473	180,631	-	-	-	-	745,104	707,557	5.31%
DEPT OF STUDENT TRANSITIONS	573,292	183,453	-	6,004	-	-	762,749	747,604	2.03%
UCA ONLINE	123,960	39,667	-	-	-	-	163,627	163,627	0.00%
TUTORING SERVICES	93,883	30,043	11,000	12,148	-	-	147,074	144,835	1.55%
CONCURRENT ENROLLMENT	-	-	-	5,053	-	-	5,053	5,053	0.00%
OCE NON-CREDIT	123,168	39,414	-	71,939	-	-	234,521	217,462	7.84%
EXPERIENTIAL & COMMUNITY ENGAGED LEARNING	55,040	17,613	-	6,890	-	-	79,543	79,543	0.00%
AVIATION ACADEMY	75,571	24,183	-	670,800	-	-	770,554	768,600	0.25%
AR CODING ACADEMY	211,689	67,740	-	207,697	-	-	487,126	481,647	1.14%
TOTAL INSTRUCTION	45,044,444	14,414,222	1,339,082	3,163,530	9,195	-	63,970,473	62,408,536	2.50%
RESEARCH									
Research Administration	111,688	35,740	-	3,224	-	-	150,652	137,629	9.46%
Academic Research	-	-	-	120,165	-	-	120,165	95,165	26.27%
Sponsored Programs Admin	227,300	72,736	-	16,897	-	-	316,933	311,106	1.87%
Research Compliance	46,818	14,982	-	1,347	-	-	63,147	61,935	1.96%
Sponsored Programs Research & Grant Development	-	-	-	56,498	-	-	56,498	56,498	0.00%
TOTAL RESEARCH	385,806	$123,\!458$	-	198,131	-	-	707,395	662,333	6.80%
PUBLIC SERVICE		10.150							1.000/
OCE Camps & Conferences	154,604	49,473	-	310,335	-	-	514,412	509,343	1.00%
Arkansas Model UN	-	-	-	2,979	-	-	2,979	2,979	0.00%
Baum Art Gallery	-	-	-	4,183	-	-	4,183	4,183	0.00% 2.19%
Reynolds Performance Hall Windgate Center	$355,778 \\ 41,616$	113,849 13,317	-	717,047 37,720	-	-	1,186,674 92,653	1,161,212 91,576	2.19%
Ida Waldran Auditorium	41,010	10,017	-	1,456	-	-	92,655 1,456	91,576 1,456	0.00%
Opera Workshop	-	-	-	1,456	-	-	1,456 524	1,456	0.00%
Boys State	-	-	-	5,826	-	-	5,826	5,826	0.00%
Faculty Service	-	-	-	5,826 688	-	-	5,826 688	5,826 688	0.00%
Mashburn Institute	- 24,250	- 7,760	-	688 13,473	-	-	688 45,483	45,483	0.00%
Oxford American	24,200	1,160	- 11.000	13,473 64.000	-	-	45,483 75.000	45,483 75,000	0.00%
Oxforu American	-	-	11,000	04,000	-	-	75,000	75,000	0.00%

				a 1'				Oct Rev 2024-2025	
	Salaries	Fringes	GA/Student & Extra Help	Supplies & Services	Capital Equipment	Transfers	TOTAL	2024-2025 TOTAL	% Change Previous Year
	Salaries	Fringes	& Extra help	& Services	Equipment	Transfers	IOIAL	IOIAL	rievious iear
PUBLIC SERVICE - CONT.									
UCA STEM	-	-	-	-	-	-	-	-	0.00%
OCE Center for Community & Econ Develop	161,689	51,741	14,000	35,727	-	-	263,157	259,018	1.60%
CBA Technology Services	-	-	-	4,647	-	-	4,647	4,647	0.00%
TOTAL PUBLIC SERVICE	737,937	236,140	25,000	1,198,605	-	-	2,197,682	2,161,935	1.65%
ACADEMIC SUPPORT									
TORREYSON LIBRARY									
<b>Operating Expenses /Library Holdings</b>	1,387,309	443,939	-	819,868	-	-	2,651,116	2,454,948	7.99%
Library Usage Fee	-	-	-	727,742	-	-	727,742	729,929	-0.30%
TOTAL TORREYSON LIBRARY	1,387,309	443,939	-	1,547,610	-	-	3,378,858	3,184,877	6.09%
ORGANIZED ACTIVITIES									
Film Program	-	-	-	7,851	-	-	7,851	7,851	0.00%
Interprofessional Teaching Clinic	358,837	114,828	75,000	60,000	-	-	608,665	302,613	101.14%
Special Ed Clinic	-	-	-	1,019	-	-	1,019	1,019	0.00%
Communication Science & Disorders Clinic	-	-	-	20,595	-	-	20,595	19,666	4.72%
Community Language School	-	-	-	11,000	-	-	11,000	5,923	85.72%
UCA Debate	-	-	-	12,981	-	-	12,981	12,981	0.00%
Channel 6	44,860	14,355	-	9,932	-	-	69,147	68,012	1.67%
Child Study	118,952	38,065	-	22,282	-	-	179,299	176,219	1.75%
Reading Center	-	-	-	862	-	-	862	862	0.00%
TOTAL ORGANIZED ACTIVITIES	522,649	167,248	75,000	146,522	-	-	911,419	595,146	53.14%
OTHER ACADEMIC SUPPORT									
Dean of Graduate School	241,727	77,353	_	55,487	-	-	374,567	359,198	4.28%
Office of Student Success	257,551	82,416	63,775	31,311	-	-	435,053	427,535	1.76%
Athletic Academic Advising	106,892	34,205	7,761	880	-	-	149,738	144,621	3.54%
Audio Visual	48.997	15.679	-	3,790	8,199	-	76.665	75.164	2.00%
Dean of Health & Behavioral Sciences	315,349	100.912	20,000	23,727	-	-	459,988	451,826	1.81%
Dean of Business	497,256	159,122		37,090	-	-	693,468	673,083	3.03%
Dean of Education	379,204	121,345	-	20,298	-	-	520,847	455,264	14.41%
Dean College of Science & Engineering	413,204	132,225	-	24,909	-	-	570,338	555,313	2.71%
Dean of Arts, Humanities, & Social Sciences	376,415	120,453	-	32,733	-	-	529,601	523,390	1.19%

				2025-2026					
	-			2020 2020				Oct Rev	
			GA/Student	Supplies	Capital			2024-2025	% Change
	Salaries	Fringes	& Extra Help	& Services	Equipment	Transfers	TOTAL	TOTAL	Previous Year
OTHER ACADEMIC SUPPORT - CONT.									
Academic Advising Center	999,332	319,786	-	13,749	-	_	1,332,867	1,221,068	9.16%
OCE Administration	312,475	99,992		54,954	_	_	467,421	561,825	-16.80%
Computer Charge/Support - Instructional Depts	512,475	-	_	2,977,818	_	_	2,977,818	2,964,795	0.44%
Associate Provost	148,569	47,542		1,117			197,228	193,383	1.99%
Assessment & General Education	115,820	37,062	-	156,629	-	-	309,511	306,514	0.98%
Summer School Admin	115,520	57,002	_	8,740	_	_	8,740	8,740	0.00%
Interview Travel			_	115,000			115,000	115,000	0.00%
University Testing	106.811	34,180	-	10,279	-	-	151,270	148,527	1.85%
Business Collaborations	24,000	7,680	-	250,000	-	-	281,680	281,680	0.00%
Exemplary Studies	24,000	7,000	-	250,000	-	-	201,000	201,000	0.00%
TOTAL OTHER ACADEMIC SUPPORT	4,343,602	1,389,952	91,536	3,819,230	8,199	-	9,652,519	9,467,645	1.95%
IOTAL OTHER ACADEMIC SUPPORT	4,343,002	1,309,932	91,000	3,019,230	0,199	-	9,052,519	9,407,045	1.99%
TOTAL ACADEMIC SUPPORT	6,253,560	2,001,139	166,536	5,513,362	8,199	-	13,942,796	13,247,668	5.25%
STUDENT AFFAIRS	000.017	000 750		00.017			0.45 500	001 510	1 500/
Registrar's Office	689,915	220,773	-	36,841	-	-	947,529	931,710	1.70%
Admissions & Enrollment Services	697,216	223,109	-	201,570	-	-	1,121,895	1,103,261	1.69%
Online Transfers & Returning Students	308,778	98,809	9,000	12,292	-	-	428,879	420,321	2.04%
Catalogue & Bulletins	-		-	508	-	-	508	508	0.00%
Career Services	270,367	86,517	-	926	-	-	357,810	350,633	2.05%
Student Financial Aid	891,408	285,251	-	68,125	-	-	1,244,784	1,176,190	5.83%
Counseling Center	498,956	159,666	34,650	51,125	-	-	744,397	707,914	5.15%
Dean of Students	160,589	51,389	-	14,937	-	-	226,915	211,352	7.36%
Miss UCA	-	-	-	6,725	-	-	6,725	7,500	-10.33%
First Year Experience	10,920	3,494	-	10,000	-	-	24,414	16,836	45.01%
Intramurals	17,408	5,571	-	-	-	-	22,979	19,681	16.76%
Office of Accessibility Resources and Services	213,294	68,254	-	46,958	-	-	328,506	320,717	2.43%
OARS Transportation	44,177	14,137	-	2,100	-	-	60,414	59,547	1.46%
Student Life	246,216	78,789	13,000	21,145	-	-	359,150	297,718	20.63%
Student Advocay & Community	318,025	101,768	6,000	20,370	-	-	446,163	233,723	90.89%
Internships & Cooperative Education	89,306	28,578	18,877	15,016	-	-	151,777	146,492	3.61%
Bear Experience	45,632	14,602	-	6,117	-	-	66,351	62,920	5.45%
Centralized Scheduling	-	-	-	48,654	-	-	48,654	17,479	178.36%
Center for Leadership Development	-	-	-	-	-	-	-	66,878	-100.00%
UCA Food Pantry	-	-	5,000	-	-	-	5,000	5,000	0.00%
IDEAL (Freshman Leadership)	-	-	-	3,095	-	-	3,095	4,150	-25.42%
Service & Leadership	-	-	24,800	6,690	-	-	31,490	3,100	915.81%
Marketing/Recruiting	-	-	-	600,000	-	-	600,000	600,000	0.00%
Family Day	-	-	-	10,500	-	-	10,500	7,705	36.28%
Student Affairs Operations	-	-	-	81,410	-	-	81,410	85,515	-4.80%
Student Support & Resource Center	76,088	24,348	-	3,386	-	-	103,822	102,253	1.53%
SGA Advisers	-	-	-	4,000	-	-	4,000	4,000	0.00%
Project X	-	-	-	3,640	-	-	3,640	7,275	-49.97%
Amigo Fest		-	-	4,500	-	-	4,500	-	100.00%
Veteran Services	88,554	28,337	-	4,000	-	-	120,891	118,600	1.93%
TOTAL STUDENT AFFAIRS	4,666,849	1,493,392	111,327	1,284,630	-	-	7,556,198	7,088,978	6.59%

		2025-2026							
	Salaries	Fringes	GA/Student & Extra Help	Supplies & Services	Capital Equipment	Transfers	TOTAL	Oct Rev 2024-2025 TOTAL	% Change Previous Year
		8			1.1.				
INSTITUTIONAL SUPPORT									
Board of Trustees	-	-	-	14,465	2,299	-	16,764	16,764	0.00%
President's Office	658,193	210,622	-	83,040	-	-	951,855	935,269	1.77%
Executive Vice President & Provost	468,532	149,930	11,000	954,667	-	-	1,584,129	1,679,865	-5.70%
VP for Finance & Administration	208,436	66,699	-	105,736	-	-	380,871	325,515	17.01%
Associate VP for Finance & Administration	287,561	92,020	-	-	-	-	379,581	356,490	6.48%
Division of Student Affairs VP for Institutional Advancement	370,928 190,925	118,697 61,096	-	20,585	-	-	510,210	516,910 248,223	-1.30% 2.13%
Chief of Staff	252,924	80,936	-	1,500 4,787	-	-	253,521 338,647	248,223 335,147	2.13% 1.04%
Office of Chief Diversity Officer	232,924	00,930	-	4,101	-	-	330,047	216,151	-100.00%
Associate VP for Enrollment Management	649,997	207,999		-	-	_	857,996	669,571	28.14%
University Marketing/Communications	554,840	177,549		84.942		_	817,331	807,176	1.26%
Annual Media Relations	-	-	_	47,479		_	47,479	47,479	0.00%
Background Screening	-	-	-	13,029	-	-	13,029	13,029	0.00%
Institutional Research	243,492	77,918	-	22,216	-	-	343.626	337,111	1.93%
Information Technology	2,508,563	802,740	10,000	2,622,609	11,724	-	5,955,636	5,929,590	0.44%
Less Charges/Acad Support & Instruction	-	-	-	(2,977,818)	-	-	(2,977,818)	(2,964,795)	0.44%
Office-Institutional Advancement	982,362	314,356	-	106,145	-	-	1,402,863	1,369,217	2.46%
Development Office	-	-	-	100,000	-	-	100,000	100,000	0.00%
Budget Office	396,718	126,950	-	3,677	-	-	527,345	316,303	66.72%
Grants and Contracts Accounting	225,486	72,155	-	624	-	-	298,265	265,284	12.43%
<b>Compliance Office for Fin &amp; Adm</b>	107,186	34,300	-	925	-	-	142,411	139,657	1.97%
Procurement & Travel Services	507,704	162,465	-	23,137	-	-	693,306	673,444	2.95%
Human Resources & Risk Management	974,441	311,821	-	182,626	-	-	1,468,888	1,385,271	6.04%
Employee Service Awards	-	-	-	1,748	-	-	1,748	1,748	0.00%
Employee Engagement & Enrichment	-	-	-	10,590	-	-	10,590	7,850	34.90%
Internal Auditor	256,372	82,039	-	21,372	-	-	359,783	371,006	-3.03%
Student Accounts	331,854	106,193	-	268,565	-	-	706,612	640,870	10.26%
Financial Accounting Inventory	573,184 32,802	183,419 10,497	-	9,498 874	-	-	$766,101 \\ 44,173$	761,887 43,336	0.55% 1.93%
Office of Alumni Relations	127,610	40.835	-	40,862	-	-	44,173 209.307	43,336 206.031	1.59%
Environmental Health & Safety Office	32.400	10,368		40,802	-	_	205,507 51,570	48,824	5.62%
Campus Mail Service	52,400	10,500		1,880			1,880	1,880	0.00%
Staff Senate	_	_	_	3,883	_	-	3,883	3,883	0.00%
Faculty Senate	-	-	-	1,384	-	-	1,384	1,384	0.00%
Faculty Athletic Representative	-	-	-	450	-	-	450	450	0.00%
Institutional Membership	-	-	-	122,000	-	-	122,000	122,000	0.00%
Commencement	2,295	734	-	47,731	-	-	50,760	50,760	0.00%
Legal Counsel & Fees	268,906	86,050	-	11,148	-	-	366,104	358,148	2.22%
Liability Insurance	-	-	-	240,425	-	-	240,425	240,425	0.00%
Accreditation	-	-	-	51,935	-	-	51,935	51,935	0.00%
M&R Warehouse	-	-	-	1,748	-	-	1,748	1,748	0.00%

								Oct Rev	
			GA/Student	Supplies	Capital			2024-2025	% Change
	Salaries	Fringes	& Extra Help	& Services	Equipment	Transfers	TOTAL	TOTAL	Previous Year
INSTITUTIONAL SUPPORT - CONT.									
President's House	-	-	-	5,000	-	-	5,000	5,000	0.00%
Strategic Planning Council	-	-	-	583	-	-	583	583	0.00%
Staff Professional Development	-	-	-	32,045	-	-	32,045	32,045	0.00%
Bad Debt Expense	-	-	-	75,743	-	-	75,743	75,743	0.00%
Credit Card Fees	-	-	-	100,000	-	-	100,000	100,000	0.00%
VP for Finance & Admin Travel	-	-	-	350	-	-	350	350	0.00%
Legal Counsel Travel	-	-	-	1,500	-	-	1,500	1,500	0.00%
Office of Planned Giving	94,860	30,355	-	50,000	-	-	175,215	172,760	1.42%
UCA Special Events	57,222	18,311	-	28,214	-	-	103,747	102,266	1.45%
Contingency Reserve	152,969	355,206	1,221,406	1,509,102	100,000	-	3,338,683	3,670,684	-9.04%
TOTAL INSTITUTIONAL SUPPORT	11,518,762	3,992,260	1,242,406	4,061,803	114,023	-	20,929,254	20,793,767	0.65%
DIVELOAT DI ANT									
PHYSICAL PLANT									
<b>OPERATION &amp; MAINTENANCE</b>									
Physical Plant Administration	656,722	210,151	-	55,000	-	-	921,873	1,984,005	-53.53%
University Architect	-	-	-	16,254	-	-	16,254	16,254	0.00%
Building Maintenance	1,458,003	466,561	-	1,397,974	9,195	-	3,331,733	2,130,347	56.39%
University Police	1.824.636	583,884	-	41,924	3,208	-	2,453,652	2,350,121	4.41%
Custodial Care	1,345,375	430,520	-	1,051,401	2,299	-	2,829,595	2,266,444	24.85%
Grounds Maintenance	828,967	265,269	-	194,001	2,299	-	1,290,536	1,065,048	21.17%
Physical Plant Reserve	-	-	-	-	-	-	-	9,867	0.00%
Property Insurance	-	-	-	479,660	-	-	479.660	479,660	0.00%
Warehouse	139,741	44,717	-	279,740	-	-	464,198	214,652	116.26%
Moving	153,310	49.059	-	41,457	_	_	243,826	205,452	18.68%
Buses/Shuttle	333,556	106,738	-	45,284	-	_	485,578	460,334	5.48%
E&G Space Rental/Facilities	555,550	-	-	158,720	-	_	158,720	157,367	0.86%
PBX	31,200	9,984	_	379,542		_	420,726	417,980	0.66%
Motor Pool	126,603	40,513	_	63,479	15,172		245.767	242,033	1.54%
Campus Construction Projects	120,005	40,515	_	81,569	-	-	81,569	81,569	0.00%
President's House Maintenance	-	-	-	8,740	4,598	-	13,338	13,338	0.00%
120 Elizabeth Guest House	-	-	-	2,914	4,550	-	2,914	2,914	0.00%
TOTAL OPERATION & MAINTENANCE	6,898,113	2.207.396	-	4,297,659	36,771		13,439,939	12,097,385	11.10%
IOTAL OPERATION & MAINTENANCE	0,090,115	2,207,390	-	4,297,009	30,771	-	15,459,959	12,097,385	11.10%
UTILITIES									
District Cooling	-	-	-	70,789	-	-	70,789	70,789	0.00%
Purchased Utilities		-		2,098,278	-	-	2,098,278	2,098,278	0.00%
TOTAL UTILITIES	-	-	-	2,169,067	-	-	2,169,067	2,169,067	0.00%
TOTAL PHYSICAL PLANT	6,898,113	2,207,396	-	6,466,726	36,771	-	15,609,006	14,266,452	9.41%

	2025-2026								
								Oct Rev	
			GA/Student	Supplies	Capital			2024-2025	% Change
	Salaries	Fringes	& Extra Help	& Services	Equipment	Transfers	TOTAL	TOTAL	Previous Year
SCHOLARSHIPS & FEE WAIVERS									
Academic	-	-	-	15,411,842	-	-	15,411,842	15,518,842	-0.69%
Music Scholarships	-	-	-	759,580	-	-	759,580	759,580	0.00%
Broadcasting	-	-	-	7,500	-	-	7,500	7,500	0.00%
Theatre	-	-	-	15,000	-	-	15,000	15,000	0.00%
Art	-	-	-	18,200	-	-	18,200	18,200	0.00%
Interior Design	-	-	-	4,200	-	-	4,200	4,200	0.00%
Debate Scholarships	-	-	-	16,000	-	-	16,000	16,000	0.00%
Student Senate	-	-	-	85,000	-	-	85,000	85,000	0.00%
Conway Adult Education Scholarship	-	-	-	-	-	-	-	3,000	-100.00%
Misc Performing Scholarships	-	-	-	586,000	-	-	586,000	586,000	0.00%
Student with Exceptional Circumstance	-	-	-	100,000	-	-	100,000	100,000	0.00%
International Fee Waivers	-	-	-	183,000	-	-	183,000	183,000	0.00%
Scholarship & Fee Waivers Contingency	-	-	-	212,931	-	-	212,931	212,931	0.00%
Misc Scholarships & Fee Waivers	-	-	-	534,704	-	-	534,704	563,704	-5.14%
Upward Bound Bridge Scholarships	-	-	-	12,000	-	-	12,000	12,000	0.00%
Out-of-State Fee Waivers Undergrad/Grad	-	-	-	4,656,598	-	-	4,656,598	5,156,598	-9.70%
Mentor Teacher Waivers	-	-	-	19,000	-	-	19,000	19,000	0.00%
Student Success Challenge Scholarship	-	-	-	-	-	-	-	150,000	-100.00%
Boys/Girls State	-	-	-	10,000	-	-	10,000	10,000	0.00%
Arch Ford Matching Scholarship	-	-	-	23,000	-	-	23,000	48,000	-52.08%
UCA Commitment Scholarship	-	_	-	575,000	-	_	575,000	_	100.00%
UCA Commitment Scholarship Continuing	_	_	_	575,000	_	_	575,000	_	100.00%
Future Leaders	_	_	_	200,000	-	-	200,000	200,000	0.00%
Future Leaders Continuing				200,000			200,000	200,000	0.00%
TOTAL SCHOLARSHIP/FEE WAIVERS		-	-	24,204,555	-	-	24,204,555	23,868,555	1.41%
TOTAL SCHOLARSHIT/FEE WAIVERS	-	-	-	24,204,000	-	-	24,204,000	23,000,555	1.41/0
FRINGE BENEFITS									
Teacher Retirement Matching	-	1,082,260	-	-	-	-	1,082,260	975,341	10.96%
State Retirement Matching	-	1,318,252	-	-	-	-	1,318,252	1,318,252	0.00%
TIAA Matching	-	6,486,000	-	-	-	-	6,486,000	6,486,000	0.00%
Social Security Matching	-	5,833,335	-	-	-	-	5,833,335	5,633,335	3.55%
Unemployment Insurance	-	150,000	-	-	-	-	150,000	150,000	0.00%
Workmen's Compensation	-	195,000	-	-	-	-	195,000	195,000	0.00%
Health Insurance	-	9,175,242	-	-	-	_	9,175,242	8,636,916	6.23%
GAP	-	81,470	-	-	-	_	81.470	81,470	0.00%
Life Insurance	_	65,809	_	-	_	_	65,809	65,809	0.00%
Dental Insurance	_	460,383	_	-	_	_	460,383	460,383	0.00%
Long Term Disability		82,309				_	82,309	82,309	0.00%
Athletic Events Admission	_	280,000	-	-	_	_	280,000	280,000	0.00%
Performing Arts Events Admission		30,000	-	-		_	30,000	30,000	0.00%
Faculty & Staff Fee Waivers		1,250,000	-	-	-	-	1,250,000	1,250,000	0.00%
Campus Recreation & Wellness Admin.		30,000	-	-	_	_	30,000	30,000	0.00%
Student Health Admin.	_	140,000	-	-	-	-	140,000	140,000	0.00%
Compensated Absences	-	527,186	-	-	-	-	527,186	527,186	0.00%
OPEB Benefits		200,000	-	-	-	-	527,186 200,000	200,000	0.00%
Less Transfer to E & G & Auxiliary	_	(27,387,246)	-	-	-	-	(27,387,246)	(26,542,001)	3.18%
TOTAL FRINGE BENEFITS	-	(21,381,240)	-		-	-	(27,387,240)	(20,542,001)	0.00%
TO THE FRANCE DEMERTIN	-	-	-	-	-	-	-	-	0.00%

				2025-2026					
			GA/Student	Supplies	Capital			Oct Rev 2024-2025	% Change
	Salaries	Fringes	& Extra Help		Equipment	Transfers	TOTAL	TOTAL	Previous Year
TOTAL UNRESTRICTED - EDUCATIONAL									
& GENERAL EXPENDITURES	75,505,471	24,468,007	2,884,351	46,091,342	168,188	-	149,117,359	144,498,225	3.20%
	, ,		, ,		,				
E&G TRANSFERS									
MANDATORY TRANSFERS									
Debt Retirement Funds	-	-	-	-	-	7,341,726	7,341,726	7,302,797	0.53%
R&R-ADHE CCCS	-	-	-	-	-	130,388	130,388	130,388	0.00%
R&R-ADHE IHSB	-	-	-	-	-	220,375	220,375	220,375	0.00%
R&R-Windgate Center	-	-	-	-	-	259,608	259,608	259,608	0.00%
TOTAL MANDATORY TRANSFERS	-	-	-	-	-	7,952,097	7,952,097	7,913,168	0.49%
NON-MANDATORY TRANSFERS									
Athletic Transfer	-	-	-	-	-	3,193,833	3,193,833	3,116,746	2.47%
E&G Transfers to Other E&G	-	-	-	-	-	1,608,001	1,608,001	(15,614)	-10398.46%
Auxiliary Transfers	-	-	-	-	-	(765,000)	(765,000)	(807,460)	-5.26%
Federal Work Study Transfers	-	-	-	-	-	(279,720)	(279,720)	(279,720)	0.00%
Unexpended Plant Funds	-	-	-	-	-	(319,215)	(319,215)	(511,915)	-37.64%
TOTAL NON-MANDATORY TRANSFERS	-	-	-	-	-	3,437,899	3,437,899	1,502,037	128.88%
TOTAL E&G TRANSFERS	-	-	-	-	-	11,389,996	11,389,996	9,415,205	20.97%
TOTAL UNRESTRICTED - EDUCATIONAL		24 400 007	0.004.071	40.001.0.12	100 100	11 000 000		180.010.400	1.0001
& GENERAL EXPEN & TRANSFERS	75,505,471	24,468,007	2,884,351	46,091,342	168,188	11,389,996	160,507,355	153,913,430	4.28%

## UNIVERSITY OF CENTRAL ARKANSAS OPERATING BUDGET COMPARATIVE DETAIL FOR FISCAL YEARS 2026 & 2025

EXPENSE DETAIL         Salaries         Fringes         GA/Student & Estra Help         Supplies & Services         Capital Equipment         Transfers         Oct Rev 2024.025         St. Change TOTAL         St. Change Previous Year           AUXILLARY ENTERPRISES         Affiliate to the services         Startes         Fringes         St.					2025-2026					
Salaries         Fringes         & Extra Help         & Services         Equipment         Transfers         TOTAL         TOTAL         Previous Year           EXPENSE DETAIL         - </td <td></td> <td></td> <td></td> <td></td> <td></td> <td></td> <td></td> <td></td> <td>Oct Rev</td> <td></td>									Oct Rev	
EXPENSE DETAIL         C <thc< th="">         C         C         &lt;</thc<>				GA/Student	Supplies	Capital			2024-2025	% Change
AUXILIARY ENTERPRISES         Feature         Feature         Feature         Feature         Feature           Administration         552.693         176,862         55.235         1.118,593         -         -         172,806         173,136         -0.195           Men's Golf         66.00         12,700         -         -         172,806         173,136         -0.195           Men's Golf         66.00         22,062         30,000         2966,985         5,000         -         4,124,323         3995,347         -         2.065,825         5,000         -         4,124,323         3995,347         2.065           Men's Baskethall         113,265         163,844         5,000         991,708         -         -         164,642         628,594         2.785           Men's Soccer         129,998         41,599         13,000         149,030         -         -         101,016,810         1.125           Athietic Trainers         205,040         65,613         30,000         39,640         -         -         340,233         270,250         2.5,895           Women's Socter         111,098         35,551         10,000         445,635         -         -         130,036         2.715		Salaries	Fringes	& Extra Help	& Services	Equipment	Transfers	TOTAL	TOTAL	Previous Year
ATHLETICS         C	EXPENSE DETAIL									
Administration       552,893       176,862       52,323       1,118,593       -       -       1,903,383       1,576,890       22,070*         Sports Information       107,618       34,483       1,000       12,770       -       -       1,72,806       17,885       29,073         Mer's Golf       66,600       21,216       8,000       1,99,047       -       -       29,453       289,421       1,785         Football       880,255       272,082       30,000       2,966,955       5,000       -       4,124,33       3,996,317       3,20%         Mer's Baserball       11,1953       3,5857       8,000       490,132       -       -       646,012       628,022       783,003       2,28%         Mer's Soccer       129,998       41,599       10,000       19,500       -       -       644,118       599,555       2,36%         Womer's Socter       111,098       35,551       0,000       39,640       -       -       1,000,788       92,777       5,76,80       2,28%         Womer's Softball       60,11       30,000       245,635       -       -       64,012       25,284       5,76,869       2,715,78,80       2,28%       2,75%       2,76%	AUXILIARY ENTERPRISES									
Administration       552,893       176,862       52,323       1,118,593       -       -       1,903,383       1,576,890       22,070*         Sports Information       107,618       34,483       1,000       12,770       -       -       1,72,806       17,885       29,073         Mer's Golf       66,600       21,216       8,000       1,99,047       -       -       29,453       289,421       1,785         Football       880,255       272,082       30,000       2,966,955       5,000       -       4,124,33       3,996,317       3,20%         Mer's Baserball       11,1953       3,5857       8,000       490,132       -       -       646,012       628,022       783,003       2,28%         Mer's Soccer       129,998       41,599       10,000       19,500       -       -       644,118       599,555       2,36%         Womer's Socter       111,098       35,551       0,000       39,640       -       -       1,000,788       92,777       5,76,80       2,28%         Womer's Softball       60,11       30,000       245,635       -       -       64,012       25,284       5,76,869       2,715,78,80       2,28%       2,75%       2,76%	ATHLETICS									
Sports Information         107,618         34,438         15,000         12,760         -         12,266         173,136         -0.19%           Men's Golf         66,300         21,216         80,000         2,966,985         5,000         -         4,124,323         3,986,447         3,29%           Men's Basketball         418,8261         133,844         5,000         4991,708         -         -         66,64,42         628,944         2,78%           Men's Basketball         117,966         56,696         4,014         566,946         -         -         66,64,42         628,794         2,78%           Men's Basketball         117,966         56,696         4,014         429,521         -         -         66,412         628,794         2,78%           Men's Soccer         129,998         41,599         10,000         429,521         -         -         614,115         599,955         2,26%           Women's Screer         11,090         19,976         10,000         436,655         -         -         300,293         270,286         2,55%           Women's Screer         11,090         15,277         7,676%         -         159,287         35,566         2,55%		552 693	176 862	55 235	1 118 593	_	_	1 903 383	1 576 890	20 70%
		,		· · · · ·		-	-			
Football880,256272,98230,0002,966,9855,000-4,12,4233,96,3473,20%Men's Track & Field/Cross Country112,05335,8578,000919,7081,548,8131,456,65661,115Men's Baseball177,98656,6564,014566,946614,118639,902783,8032,82%Men's Soccer129,99841,59913,000429,521614,11859,9952,85%Strength & Conditioning62,42419,97610,00019,500310,023270,2202,59%Women's Strength Training62,40019,968-18,400100,76895,2775,76%Women's Soccer111,09835,55110,000435,65359,224573,8692,85%Women's Sothall170,38554,5237,000446,642675,556661,5082,55%Women's Sothall154,17949,3372,00041,6401,387,9711,296,6676,75%Women's Track & Field/Cross Country112,45035,9846,000556,2821,387,9711,296,676,75%Women's Track & Field/Cross Country112,45035,9846,000556,2821,387,9711,296,676,75%Women's Track & Field/Cross Country112,45035,9846,000556,2821,387,9711,296,676,75% <td>-</td> <td>· · · · · ·</td> <td>,</td> <td>· · ·</td> <td>· · ·</td> <td>_</td> <td>_</td> <td>· · ·</td> <td>· · ·</td> <td></td>	-	· · · · · ·	,	· · ·	· · ·	_	_	· · ·	· · ·	
			,	· · ·	· · · · ·	5 000	_	· · ·	,	
					, ,	-				
				,	· · ·	_				
	•			- ,	· · · · ·			,-		
			,	· · · ·	,			· · · ·		
Athletic Trainers       205,040       65,613       30,000       39,640       -       -       340,293       270,280       25,90%         Women's Stocer       111,098       35,651       10,000       435,635       -       -       502,844       575,869       2.85%         Women's Golf       67,626       21,640       8,000       241,708       -       -       338,974       330,036       2.71%         Women's Softball       170,885       54,523       7,000       446,642       -       -       677,156       665,967       2.78%         Women's Softball       154,179       49,337       2,000       471,640       -       -       677,156       665,967       2.78%         Women's Track & Field/Cross Country       112,450       35,984       6,000       256,728       -       -       710,660       689,690       3.04%         Women's Tennis       45,371       14,519       5,000       226,776       -       -       23,000       34,000       34,000       34,000       24,6409       2.73%         Cheerleaders       -       -       120,000       -       -       23,000       -       -       23,200       0.00%       34,000       34,000				· · · · · ·		_			,	
Women's Strength Training $62,400$ $19,968$ $18,400$ $100,768$ $95,278$ $5,786$ Women's Soccer $111,098$ $33,551$ $10,000$ $435,635$ $592,284$ $575,869$ $2.578$ Women's Softball $170,385$ $54,523$ $7,000$ $446,642$ $678,550$ $661,508$ $2.71\%$ Women's Softball $170,385$ $54,523$ $7,000$ $446,642$ $678,550$ $661,508$ $2.78\%$ Women's Softball $154,179$ $49,337$ $2.000$ $471,640$ $678,550$ $661,508$ $2.78\%$ Women's Basketball $328,501$ $105,120$ $20,500$ $933,856$ $1,387,977$ $1,299,667$ $6.79\%$ Women's Teanks $Field/Cross Country$ $112,450$ $35,984$ $6,000$ $566,226$ $71,666$ $689,691$ $3.14\%$ Women's Beach Volleyball $41,616$ $13,317$ $216,976$ $31,618$ $34,600$ $2.73\%$ Dance Team $12,000$ $22,000$ $34,000$ $32,200$ $23,2$	5		,	.,	,	_	_	· · ·	- )	
Women's Soccer111.098 $35,551$ 10,000 $435,635$ 592.284 $575.869$ $2.85\%$ Women's Golf $67,626$ $21,640$ $8,000$ $241,708$ $338,974$ $330,036$ $2.71\%$ Women's Softball $170,385$ $54,523$ $7,000$ $446,642$ $678,550$ $661,508$ $2.58\%$ Women's Volleyball $154,179$ $49,337$ $2,000$ $471,640$ $677,156$ $658,967$ $2.76\%$ Women's Track & Field/Cross Country $112,450$ $35,984$ $6,000$ $556,226$ 1 $1,88,977$ $12,9667$ $6.79\%$ Women's Track & Field/Cross Country $112,450$ $35,984$ $6,000$ $256,226$ 1 $351,618$ $340,914$ $3.14\%$ Women's Tennis $45,371$ $14,519$ $5,000$ $226,728$ $34,000$ $34,000$ $0.00\%$ Dance Team $12,000$ $22,000$ $34,000$ $34,000$ $0.00\%$ STUNT $42,448$ $13,583$ - $120,930$ $73,220$ $23,200$ $0.00\%$ Sty Boxes $70,000$ $73,230$ $23,215\%$ Athletic Projects $100,000$ $45,500$ $0.00\%$ Athletic Projects $100,000$ $100,000$ $100,000$ $0.00\%$ Athletic Projects<				50,000	· · · · ·	_	_	,	,	
$ \begin{array}{c c c c c c c c c c c c c c c c c c c $				10 000	· · · · ·			· · ·	,	
Women's Softball170,385 $54,523$ 7,000 $446,642$ 678,550661,5082.58%Women's Volleyball154,17949,3372,000471,640677,156658,9672.76%Women's Basketball322,500933,8561,387,9771,299,6676.79%Women's Basketball322,501105,12020,500933,8561,367,9771,299,6676.79%Women's Tennis45,37114,5195,000286,728351,618340,9143.14%Women's Beach Volleyball41,61613,317-216,97634,00034,0000.00%Dance Team12,00011,20023,2000.00%34,0000.00%STUNT42,44813,583-12,093070,00070,0000.00%Stadium67,34921,55215,000290,7865,000-39,68739,4330.06%Sky Boxes100,0004,5004,5000.00%Athletic Projects100,000100,000100,0000.00%Auxiliary Transfers-Commissions1(12,000)(12,000)(12,000)0.00%Auxiliary Transfers-R&R(13,23,818)(3,116,716)2.77%Federal Work Study Transfers<			,	· · ·	· · · · ·			· · ·		
Women's Volleyball154,17949,3372,000471,640677,156658,9672.76%Women's Basketball328,501105,12020,500933,8561,387,9771,299,667657,9%Women's Tack & Field/Cross Country112,45035,9846,000556,226710,660689,6693.04%Women's Tennis45,37114,5195,000286,728351,618340,9143.14%Women's Beach Volleyball41,61613,317-216,976271,909264,6002.73%Cheerleaders12,00022,00034,00034,0000.00%Dance Team12,00011,20034,00032,2000.00%STUNT42,44813,583-120,930176,961173,2332.15%Athletic Facilities70,00070,0000.00%Stadium67,34921,55215,000290,7865,000-30,9000.00%Athletic Projects100,000-100,000100,000E&G Transfer100,000126,000(126,000)(126,000)0.00%Athletic Projects120,000(126,000)(126,000)0.00%Auxiliary Transfers-Commissions <t< td=""><td></td><td>· · · · · ·</td><td></td><td>,</td><td>· · · · ·</td><td></td><td>_</td><td>,</td><td></td><td></td></t<>		· · · · · ·		,	· · · · ·		_	,		
Women's Basketball328,501105,12020,500933,8561,387,9771,29,6676.79%Women's Trank & Field/Cross Country112,45035,9846,000556,226710,660689,9903.04%Women's Tennis45,37114,5195,000286,728710,6618340,9143.14%Women's Beach Volleyball41,61613,317-216,976271,909264,6902.73%Cheerleaders12,00022,00034,00034,0000.00%Dance Team12,00011,20034,00023,2000.00%STUNT42,44813,583-120,930176,961173,2332.15%Athletic Facilities70,000390,4330.00%Stadium67,34921,55215,000290,7865,0004,5004,5000.00%Athletic Projects100,0004,5004,0000.00%Auxiliary Transfers10,9331(3,116,746)2,47%Federal Work Study Transfers1(2,000)(126,000)(126,000)0.00%Auxiliary Transfers-Intra Transfers1(3,20,833)(3,116,746)2,47%Auxiliary Transfers-Intra Transfe				· · · ·	,			· · · ·		
Women's Track & Field/Cross Country112,450 $35,984$ $6,000$ $556,226$ 710,660 $689,690$ $3.04\%$ Women's Tennis $45,371$ $14,519$ $5,000$ $226,728$ $351,618$ $340,914$ $3.14\%$ Women's Beach Volleyball $41,616$ $13,317$ - $216,976$ $271,900$ $264,690$ $2.73\%$ Cheerleaders $12,000$ $22,000$ $23,200$ $34,000$ $0.00\%$ Dance Team $12,000$ $11,200$ $23,200$ $23,200$ $0.00\%$ STUNT $42,448$ $13,583$ - $120,930$ 176,961 $173,233$ $21.552$ Athletic Facilities $70,000$ $70,000$ $0.00\%$ Stadium $67,349$ $21,552$ $15,000$ $290,786$ $5,000$ - $399,687$ $399,433$ $0.06\%$ Sty Boxes $4,500$ $4,500$ $0.00\%$ $0.00\%$ Athletic Projects $100,000$ - $100,000$ $0.00\%$ E&G Transfer $(126,000)$	•		,	· · · ·	,			,		
Women's Tennis $45,371$ $14,519$ $5,000$ $286,728$ $351,618$ $340,914$ $3.14\%$ Women's Beach Volleyball $41,616$ $13,317$ - $216,976$ $271,909$ $264,690$ $2.73\%$ Cheerleaders $12,000$ $22,000$ $34,000$ $34,000$ $0.00\%$ Dance Team $12,000$ $11,200$ $33,000$ $23,200$ $0.00\%$ STUNT $42,448$ $13,583$ - $120,930$ 176,961 $173,233$ $2.15\%$ Athletic Facilities70,000399,687 $399,433$ $0.06\%$ Stadium $67,349$ $21,552$ $15,000$ $290,786$ $5,000$ -4,500 $4,500$ $0.00\%$ Athletic Projects4,5004,500 $0.00\%$ Athletic Projects100,000 $100,000$ $0.00\%$ E&G Transfer(126,000) $(126,000)$ $(126,000)$ $0.00\%$ Auxiliary Transfers-Commissions(1821,896) $(1,694,615)$ $7.51\%$ Auxiliary Transfers-Intra Transfers $(1,821,896)$ $(1,694,615)$ $7.51\%$ Auxiliary Transfers-R&R $(2,000)$ $(126,000)$ $0.00\%$ Auxiliary Transfers-R&R <t< td=""><td></td><td></td><td></td><td>· · · ·</td><td>,</td><td></td><td></td><td></td><td></td><td></td></t<>				· · · ·	,					
Women's Beach Volleyball41,61613,317-216,976271,909264,6902.73%Cheerleaders12,00022,00034,00034,0000.00%Dance Team12,00011,20033,20034,0000.00%STUNT42,44813,583-120,930176,961173,2332.15%Athletic Facilities70,00070,0000.00%Stadium67,34921,55215,000290,7865,000-399,687399,4330.06%Sky Boxes4,500100,0000.00%E&G Transfer100,000100,0000.00%E&G Transfer(126,000)(126,000)0.00%Auxiliary Transfers-Commissions(14,821,896)(126,000)0.00%Auxiliary Transfers-Intra Transfers(14,821,896)(1,821,896)(1594,615)7.51%Auxiliary Transfers-ReR20,00820,0080.00%Auxiliary Transfers-ReR20,00820,0080.00%Auxiliary Transfers-ReR20,00820,0080.00%Auxiliary Transfers-Rex20,008 <td< td=""><td></td><td></td><td>,</td><td>· · · · · ·</td><td></td><td>_</td><td></td><td>,</td><td>· ·</td><td></td></td<>			,	· · · · · ·		_		,	· ·	
Cheerleaders12,00022,00034,00034,0000.00%Dance Team12,00011,20023,20023,2000.00%STUNT42,44813,583-120,930176,961173,2332.15%Athletic Facilities70,00070,0000.00%Stadium67,34921,55215,000290,7865,000-399,687399,4330.06%Sky Boxes4,500290,7865,000-4,5004,5000.00%Athletic Projects4,500-4,5004,5000.00%E&G Transfer100,000100,000100,0000.00%Federal Work Study Transfers(126,000)(126,000)0.00%Auxiliary Transfers-Commissions(137,4881)(3,91,384)19,85%Auxiliary Transfers-Intra Transfers20,00820,0080.00%Auxiliary Transfers-R&R1659,701658,8140.03%Debt Retirement/Reserve659,701658,8140.13%			,	5,000	,	_		· · ·	) -	
Dance Team12,00011,20023,20023,2000.00%STUNT42,44813,583-120,930176,961173,2332.15%Athletic Facilities70,00070,00070,0000.00%Stadium67,34921,55215,000290,7865,000-39,687399,4330.06%Sky Boxes4,500-4,5004,5000.00%Athletic Projects100,00010,0000.00%E&G Transfer100,00010,0000.00%Federal Work Study Transfers(126,000)(126,000)(126,000)0.00%Auxiliary Transfers-Commissions(1,821,896)(1,694,615)7.51%Auxiliary Transfers-Intra Transfers(3,704,881)(3,704,881)(3,91,384)19.85%Auxiliary Transfers-R&R2,00,0820,00820,0080.00%Auxiliary Transfers-R&R2,3202,43225,43220.00%Auxiliary Transfers-R&R2,42254,3220.00%Auxiliary Transfers-R&R2,432254,3220.00%Debt Retirement/Reserve659,701<	•	41,010	-	12 000	· · · · ·			,	,	
STUNT $42,448$ $13,583$ $ 120,930$ $  176,961$ $173,233$ $2.15\%$ Athletic Facilities $   70,000$ $  70,000$ $70,000$ $0.00\%$ Stadium $67,349$ $21,552$ $15,000$ $290,786$ $5,000$ $ 399,687$ $399,433$ $0.06\%$ Sky Boxes $   4,500$ $  4,500$ $0.00\%$ Athletic Projects $   4,500$ $  4,500$ $0.00\%$ E&G Transfer $   100,000$ $  4,500$ $0.00\%$ Federal Work Study Transfers $    (126,000)$ $(126,000)$ $(126,000)$ $0.00\%$ Auxiliary Transfers-Commissions $     (122,000)$ $(122,000)$ $(122,000)$ $0.00\%$ Auxiliary Transfers-Admin Charge $     (13,21,896)$ $(1,694,615)$ $7.51\%$ Auxiliary Transfers-R&R $    (3,704,881)$ $(3,074,881)$ $(3,091,384)$ $19.85\%$ Auxiliary Transfers-R&R $     20,008$ $20,008$ $0.00\%$ Auxiliary Transfers-R&R $    54,322$ $54,322$ $54,322$ $54,322$ $54,322$ $54,322$ $54,322$ $54,322$ $54,322$ $54,322$ $54,322$ <td></td> <td>_</td> <td></td> <td>· · ·</td> <td>· · · · ·</td> <td>-</td> <td>_</td> <td>· · ·</td> <td></td> <td></td>		_		· · ·	· · · · ·	-	_	· · ·		
Athletic Facilities70,00070,00070,0000.00%Stadium $67,349$ $21,552$ $15,000$ $290,786$ $5,000$ - $399,687$ $399,433$ $0.06\%$ Sky Boxes4,500 $4,500$ 4,500 $0.00\%$ Athletic Projects4,500 $4,500$ $0.00\%$ E&G Transfer100,000100,000 $0.00\%$ Federal Work Study Transfers $(126,000)$ $(126,000)$ $(126,000)$ $0.00\%$ Auxiliary Transfers-Commissions $(126,000)$ $(12,000)$ $0.00\%$ Auxiliary Transfers-Intra Transfers $(1,821,896)$ $(1,694,615)$ $7.51\%$ Auxiliary Transfers-R&R $(3,704,881)$ $(3,04881)$ $(3,04881)$ $(3,04881)$ $(3,04881)$ $(3,04881)$ Auxiliary Transfers-R&R $20,008$ $20,008$ $20,008$ $0.00\%$ Auxiliary Transfers-R&R $54,322$ <		12 118	13 583	·	· · · · ·			- ,		
Stadium $67,349$ $21,552$ $15,000$ $290,786$ $5,000$ $ 399,687$ $399,433$ $0.06\%$ Sky Boxes $  4,500$ $  4,500$ $4,500$ $0.00\%$ Athletic Projects $   100,000$ $  100,000$ $100,000$ $0.00\%$ E&G Transfer $     100,000$ $100,000$ $0.00\%$ Federal Work Study Transfers $    (126,000)$ $(126,000)$ $(126,000)$ $0.00\%$ Auxiliary Transfers-Commissions $     (126,000)$ $(12,000)$ $0.00\%$ Auxiliary Transfers-Intra Transfers $    (126,000)$ $(12,000)$ $0.00\%$ Auxiliary Transfers-R&R $    (126,000)$ $(12,000)$ $0.00\%$ Auxiliary Transfers-R&R $    (126,000)$ $(12,000)$ $0.00\%$ Auxiliary Transfers-R&R $    (1,821,896)$ $(1,624,615)$ $7.51\%$ Auxiliary Transfers-R&R $    (3,704,881)$ $(3,091,884)$ $30,00\%$ Auxiliary Transfers-R&R $    20,008$ $20,008$ $20,00\%$ Auxiliary Transfers-R&R $    54,322$ $54,322$ $54,322$ $54,322$ $54,322$ Debt Retirement/Re		12,110	10,000		,			,		
Sky Boxes         -         -         4,500         -         -         4,500         0.00%           Athletic Projects         -         -         100,000         -         -         100,000         0.00%           E&G Transfer         -         -         100,000         -         -         100,000         0.00%           E&G Transfer         -         -         -         0.3,193,833         (3,193,833)         (3,116,746)         2.47%           Federal Work Study Transfers         -         -         -         -         (126,000)         (126,000)         0.00%           Auxiliary Transfers-Commissions         -         -         -         -         (12,000)         (12,000)         0.00%           Auxiliary Transfers-Commissions         -         -         -         -         (1,821,896)         (1,821,896)         (1,694,615)         7.51%           Auxiliary Transfers-Intra Transfers         -         -         -         -         (3,704,881)         (3,091,884)         19.85%           Auxiliary Transfers-R&R         -         -         -         20,008         20,008         0.00%           Auxiliary Transfers-R&R         -         -         -         20,008 </td <td></td> <td>67 349</td> <td>21 552</td> <td>15 000</td> <td>,</td> <td>5 000</td> <td>-</td> <td>,</td> <td></td> <td></td>		67 349	21 552	15 000	,	5 000	-	,		
Athletic Projects       -       -       100,000       -       -       100,000       0.00%         E&G Transfer       -       -       -       -       -       100,000       100,000       0.00%         E&G Transfer       -       -       -       -       -       3,193,833       (3,193,833)       (3,116,746)       2.47%         Federal Work Study Transfers       -       -       -       -       (126,000)       (126,000)       0.00%         Auxiliary Transfers-Commissions       -       -       -       -       (12,000)       (12,000)       0.00%         Auxiliary Transfers-Commissions       -       -       -       -       (12,000)       (12,000)       0.00%         Auxiliary Transfers-Commissions       -       -       -       -       (1,821,896)       (1,821,896)       (1,694,615)       7.51%         Auxiliary Transfers-Intra Transfers       -       -       -       -       (3,704,881)       (3,091,3084)       19.85%         Auxiliary Transfers-R&R       -       -       -       20,008       20.00%       0.00%         Auxiliary Transfers-R&R       -       -       -       -       54,322       54,322       54,322		01,040	21,502	,	,	-	_	· · ·	,	
E&G Transfer       -       -       -       -       (3,193,833)       (3,193,833)       (3,116,746)       2.47%         Federal Work Study Transfers       -       -       -       -       (126,000)       (126,000)       (126,000)       0.00%         Auxiliary Transfers-Commissions       -       -       -       -       (12,000)       (12,000)       0.00%         Auxiliary Transfers-Commissions       -       -       -       -       (12,000)       (12,000)       0.00%         Auxiliary Transfers-Admin Charge       -       -       -       -       (1,821,896)       (1,821,896)       (1,694,615)       7.51%         Auxiliary Transfers-Intra Transfers       -       -       -       -       (3,704,881)       (3,091,384)       19.85%         Auxiliary Transfers-R&R       -       -       -       -       20,008       20,008       0.00%         Auxiliary Transfers-R&R       -       -       -       20,008       20,008       0.00%         Auxiliary Transfers-R&R       -       -       -       -       54,322       54,322       0.00%         Debt Retirement/Reserve       -       -       -       -       -       659,701       659,701 <td></td> <td></td> <td></td> <td></td> <td>,</td> <td></td> <td></td> <td>· · ·</td> <td></td> <td></td>					,			· · ·		
Federal Work Study Transfers       -       -       -       -       (126,000)       (126,000)       (0.00%)         Auxiliary Transfers-Commissions       -       -       -       -       (126,000)       (126,000)       0.00%         Auxiliary Transfers-Commissions       -       -       -       -       (126,000)       (12,000)       0.00%         Auxiliary Transfer-Admin Charge       -       -       -       -       (1,821,896)       (1,694,615)       7.51%         Auxiliary Transfers-Intra Transfers       -       -       -       -       (3,704,881)       (3,091,384)       19.85%         Auxiliary Transfers-R&R       -       -       -       -       20,008       20,008       0.00%         Auxiliary Transfers-R&R       -       -       -       -       20,008       20,008       0.00%         Auxiliary Trsf-Athletics Rent to Housing       -       -       -       -       54,322       54,322       54,322       0.00%         Debt Retirement/Reserve       -       -       -       -       -       659,701       659,701       658,814       0.13%		_			100,000	-	- (3 193 833)	,		
Auxiliary Transfers-Commissions       -       -       -       -       (12,000)       (12,000)       0.00%         Auxiliary Transfer-Admin Charge       -       -       -       (1,821,896)       (1,694,615)       7.51%         Auxiliary Transfers-Intra Transfers       -       -       -       (1,821,896)       (1,694,615)       7.51%         Auxiliary Transfers-Intra Transfers       -       -       -       (3,704,881)       (3,091,384)       19.85%         Auxiliary Transfers-R&R       -       -       -       -       20,008       20,008       0.00%         Auxiliary Trsf-Athletics Rent to Housing       -       -       -       -       54,322       54,322       54,322       0.00%         Debt Retirement/Reserve       -       -       -       -       -       659,701       659,701       658,814       0.13%		_			_		( ) ) )			
Auxiliary Transfer-Admin Charge       -       -       -       (1,821,896)       (1,694,615)       7.51%         Auxiliary Transfers-Intra Transfers       -       -       -       (3,704,881)       (3,091,384)       19.85%         Auxiliary Transfers-R&R       -       -       -       -       20,008       20,008       20,008       0.00%         Auxiliary Transfers-R&R       -       -       -       -       20,008       20,008       0.00%         Auxiliary Trsf-Athletics Rent to Housing       -       -       -       -       54,322       54,322       54,322       0.00%         Debt Retirement/Reserve       -       -       -       -       659,701       659,701       658,814       0.13%		_			_			· · ·		
Auxiliary Transfers-Intra Transfers       -       -       -       (3,704,881)       (3,091,384)       19.85%         Auxiliary Transfers-R&R       -       -       -       -       20,008       20,008       20,008       0.00%         Auxiliary Transfers-R&R       -       -       -       -       20,008       20,008       0.00%         Auxiliary Trsf-Athletics Rent to Housing       -       -       -       -       54,322       54,322       54,322       0.00%         Debt Retirement/Reserve       -       -       -       -       659,701       659,701       658,814       0.13%		_			_					
Auxiliary Transfers-R&R       -       -       -       -       20,008       20,008       20,008       0.00%         Auxiliary Trsf-Athletics Rent to Housing       -       -       -       -       54,322       54,322       54,322       0.00%         Debt Retirement/Reserve       -       -       -       -       659,701       658,814       0.13%		_			_		( ) ) )			
Auxiliary Trsf-Athletics Rent to Housing         -         -         -         54,322         54,322         0.00%           Debt Retirement/Reserve         -         -         -         -         659,701         658,814         0.13%	e e e e e e e e e e e e e e e e e e e	-	-	-	-					
Debt Retirement/Reserve         -         -         -         659,701         659,701         658,814         0.13%		-	-	-	-					
		-	-		-				,	
	TOTAL ATHLETICS	3,886,052	1,243,537	278,749	11,062,049	10,000	(8,124,579)	8,355,808	8,301,765	0.65%

## UNIVERSITY OF CENTRAL ARKANSAS OPERATING BUDGET COMPARATIVE DETAIL FOR FISCAL YEARS 2026 & 2025

				2025-2026					
								Oct Rev	
			GA/Student	Supplies	Capital			2024-2025	% Change
	Salaries	Fringes	& Extra Help	& Services	Equipment	Transfers	TOTAL	TOTAL	Previous Year
HOUSING									
Housing Office	833,035	266,571	95,793	618,500	-	-	1,813,899	1,683,402	7.75%
Conferences-Camps Rental	-	-	6,000	98,200	-	-	104,200	143,200	-27.23%
General Housing Maintenance	1,266,488	405,276	-	874,600	-	-	2,546,364	2,035,975	25.07%
Residence Life	-	-	-	37,000	-	-	37,000	32,000	15.63%
Arkansas Hall	-	-	30,000	162,549	-	-	192,549	104,523	84.22%
Baridon St Duplexes/Georgetown	-	-	-	39,600	-	-	39,600	45,427	-12.83%
Conway Hall	-	-	44,314	120,200	-	-	164,514	167,795	-1.96%
State Hall	-	-	40,000	124,000	-	-	164,000	135,139	21.36%
Carmichael Hall	-	-	10,000	151,500	-	-	161,500	119,541	35.10%
Hughes Hall	-	-	45,000	99,200	-	-	144,200	145,884	-1.15%
Oak Tree Apts	-	-	10,500	4,500	-	-	15,000	14,795	1.39%
Bernard Hall	-	-	40,000	67,500	-	-	107,500	104,683	2.69%
Baridon Hall	-	-	20,000	199,000	-	-	219,000	202,434	8.18%
New Hall	-	-	25,026	138,300	-	-	163,326	174,917	-6.63%
Farris Hall	-	-	18,000	157,800	-	-	175,800	201,696	-12.84%
Bear Hall	-	-	40,000	215,300	-	-	255,300	378,156	-32.49%
321 Western Apts	-	-	-	5,800	-	-	5,800	7,793	-25.57%
Torreyson Place Apts	-	-	18,000	206,200	-	-	224,200	144,261	55.41%
BearCard Center	127,851	40,912	3,000	313,700	-	-	485,463	327,843	48.08%
College Square	743,787	238,012	65,000	704,938	-		1,751,737	1,652,751	5.99%
Debt Retirement & Transfers	-	-	-	-	-	12,471,258	12,471,258	11,609,194	7.43%
Apartments/Residence Hall Rent Admin Charge	-	-	-	-	-	1,181,321	1,181,321	1,096,264	7.76%
Federal Work Study Transfer	-	-	-	-	-	(60,793)	(60,793)	(60,793)	0.00%
Bear Village	-	-	60,000	532,000	-	-	592,000	571,428	3.60%
Greek Village	-	-	67,836	132,700	-	-	200,536	261,072	-23.19%
Greek Village II	-	-	-	74,000	-	-	74,000	160,000	-53.75%
Donaghey Hall	-	-	33,833	134,300	-	-	168,133	171,805	-2.14%
Stadium Park	-	-	40,000	173,000	-	-	213,000	269,082	-20.84%
Bear Village Storm Shelter	-	-	-	16,000	-	-	16,000	25,000	-36.00%
TOTAL HOUSING	2,971,161	950,771	712,302	5,400,387	-	13,591,786	23,626,407	21,925,267	7.76%
FOOD SERVICE									
Contract Food Service	10.150	0 1 9 9		0 909 601			0 418 070	0.000 570	9.704
	19,150	6,128	-	9,393,681	-	-	9,418,959	9,082,576	3.70%
Debt Retirement & Transfers	-	-	-	-	-	2,270,796	2,270,796	1,790,968	26.79%
TOTAL FOOD SERVICE	19,150	6,128	-	9,393,681	-	2,270,796	11,689,755	10,873,544	7.51%

## UNIVERSITY OF CENTRAL ARKANSAS OPERATING BUDGET COMPARATIVE DETAIL FOR FISCAL YEARS 2026 & 2025

				2025-2026					
	Salaries	Fringes	GA/Student & Extra Help	Supplies & Services	Capital Equipment	Transfers	TOTAL	Oct Rev 2024-2025 TOTAL	% Change Previous Year
RONNIE WILLIAMS STUDENT CENTER Student Center Debt Retirement & Transfers	597,736	191,276	138,000	295,595	-	- (12,355)	1,222,607 (12,355)	1,193,722 (13,149)	2.42% -6.04%
TOTAL RONNIE WILLIAMS STUDENT CENTER	597,736	191,276	138,000	295,595	-	(12,355) (12,355)	1,210,252	1,180,573	2.51%
RADIO STATION	49,195	15,742	-	(64,937)	-	-	-	-	0.00%
FARRIS FIELDS Operating Costs Debt Retirement & Transfers	18,320	5,862	24,000	56,158	-	- 20.212	104,340 20,212	83,207 37,608	25.40% -46.26%
TOTAL FARRIS FIELDS	18,320	5,862	24,000	56,158	-	20,212	124,552	120,815	3.09%
THOMAS COURTWAY RECREATION CENTER Operating Costs Debt Retirement & Transfers TOTAL THOMAS COURTWAY RECREATION CTR	648,272 - 648,272	207,447	109,159 - 109,159	296,163 - 296,163	-	- 996,256 996,256	1,261,041 996,256 2,257,297	1,199,068 991,156 2,190,224	5.17% 0.51% 3.06%
BOOKSTORE	41,324	13,224	-	80,231	-	474,278	609,057	590,949	3.06%
DR. PASTOR STUDENT HEALTH CLINIC Operating Costs Debt Retirement & Transfers TOTAL DR. PASTOR STUDENT HEALTH CLINIC	790,011 - 790,011	252,804 - 252,804	119,726 - 119,726	215,980 - 215,980	-	- 196,773 196,773	1,378,521 196,773 1,575,294	1,332,257 198,266 1,530,523	3.47% -0.75% 2.93%
POST OFFICE	101,400	32,448	20,945	26,741	-	(135,383)	46,151	45,000	2.56%
ACCESS AND SECURITY	-	-	-	265,153	-	1,173,404	1,438,557	568,679	152.96%
TOTAL AUXILIARY ENTERPRISES EXPENSE	9,122,621	2,919,239	1,402,881	27,027,201	10,000	10,451,188	50,933,130	47,327,339	7.62%
TOTAL UNRESTRICTED CURRENT FUND EXPENDITURES & TRANSFERS	84,628,092	27,387,246	4,287,232	73,118,543	178,188	21,841,184	211,440,485	201,240,769	5.07%

Note: Fringes are 32% of salaries plus a \$306,256 fringe reserve for health insurance



## UNIVERSITY OF CENTRAL ARKANSAS<sup>TM</sup>

2025-2026

Salaries

PRESIDENT	PRESIDENT'S OFFICE		ACCT CODE	DEPT SALARY	TOTAL SALARY
FRESIDENT	HOUSTON DAVIS	PRESIDENT	620100	385,416	
	JEREMY GILLAM	DIRECTOR OF GOVERNMENTAL AFFAIRS & EXTERNAL RELATIONS	620100	142,124	
	ALICIA CROW	EXECUTIVE ASSISTANT TO THE PRESIDENT	620100	64,086	
	MICHELLE KEPKE	ADMINISTRATIVE & OPERATIONS ASSISTANT	620100	38,967	
				630,593	
	ALICIA CROW	CAREER SERVICE	620120	800	
	MICHELLE KEPKE	CAREER SERVICE	620120	800	
	JEREMY GILLAM	CAREER SERVICE	620120	1,000	
				2,600	
		NON-CLASSIFIED PART-TIME	620115	15,000	
		ATHLETIC REPRESENTATIVE	620141	10,000	
		Tota		658,193	
	UCA SPECIAL EVENTS				
	JUSTIN HOADLEY	SPECIAL EVENTS COORDINATOR	620100	57,222	
		Tota		57,222	
	LEGAL COUNSEL & FEES				
	WARREN READNOUR	GENERAL COUNSEL	620100	158,573	
	JENNIFER CRAUN	ASSOCIATE GENERAL COUNSEL/COMPLIANCE OFFICER	620100	108,033	
				266,606	
	WARREN READNOUR	CAREER SERVICE	620120	1,500	
	JENNIFER CRAUN	CAREER SERVICE	620120	800	
				2,300	
		Tota		268,906	
	INTERNAL AUDITOR				
	MATTHEW CRANE	CHIEF AUDITOR	620100	119,646	
	SHANECE HILL	LEAD SENIOR INTERNAL AUDITOR	620100	70,462	
	DEBORAH LAFAVE	SENIOR INTERNAL AUDITOR	620100	63,464	
				253,572	
	MATTHEW CRANE	CAREER SERVICE	620120	1,000	
	DEBORAH LAFAVE	CAREER SERVICE	620120	1,000	
	SHANECE HILL	CAREER SERVICE	620120	800	
				2,800	
		Tota		256,372	
		DIVISION TOTA		1,240,693	

			ACCT CODE	DEPT SALARY	TOTAL SALARY
CHIEF OF STAFF	CHIEF OF STAFF				
	AMY WHITEHEAD	CHIEF OF STAFF	620100	162,365	
	FREDRICKA SHARKEY	DIRECTOR OF MEDIA RELATIONS	620100	88,759	
				251,124	
	AMY WHITEHEAD	CAREER SERVICE	620120	1,000	
	FREDRICKA SHARKEY	CAREER SERVICE	620120	800	
			020120	1,800	
	UNIVERSITY POLICE		Total	252,924	
	BASE SALARY DOES NOT INCLUDE SHIFT				
	JOHN MERGUIE	CHIEF OF POLICE	620100	104,040	
	JAMIE BOOTHE	PROGRAM MANAGER	620100	72,828	
	CHRISTOPHER BENTLEY	PROGRAM MANAGER	620100	83,232	
	MICHAEL SHAW	HE PUBLIC SAFETY COMMANDER II-LIEUTENANT	620100	66,586	
	CAROL WALTON	EMERGENCY MANAGEMENT COORDINATOR	620100	66,586	
	TYRA PHILLIPS	ACCREDITATION MANAGER/ACCOUNTANT I/ADMIN ASSISTANT TO CHIEF OF POLICE	620100	45,778	
	MICHAEL HOPPER	PUBLIC SAFETY SUPERVISOR	620100	57,222	
	JOHN HILL	PUBLIC SAFETY SUPERVISOR	620100	57,222	
	JAMES ROBINSON	PUBLIC SAFETY SUPERVISOR	620100	57,222	
	KEVIN FORD	PUBLIC SAFETY SUPERVISOR	620100	57,222	
	NICHOLAS TUFU	PUBLIC SAFETY OFFICER	620100	46,818	
	WILLIAM COLVIN	PUBLIC SAFETY SUPERVISOR	620100	55,141	
	BRIAN BUSBY	PUBLIC SAFETY OFFICER	620100	44,737	
	DAVID STONE	PUBLIC SAFETY OFFICER	620100	49,939	
	CORY DIELMANN	PUBLIC SAFETY OFFICER	620100	46,777	
	NICOLE SUMNER-WHEELER	PUBLIC SAFETY OFFICER	620100	46,818	
	DURWIN LASKER	PUBLIC SAFETY OFFICER	620100	51,438	
	MICHAEL BOCK	PUBLIC SAFETY OFFICER	620100	46,777	
	VACANT	PUBLIC SAFETY OFFICER	620100	45,900	
	DANIEL RIDGE	PUBLIC SAFETY OFFICER	620100	46,777	
	GENE HODGES	PUBLIC SAFETY SUPERVISOR	620100	55,141	
	SANDRA KEEFE	PUBLIC SAFETY OFFICER	620100	43,860	
	THOMAS GLOVER	PUBLIC SAFETY OFFICER	620100	46,777	
	JESSICA BUSS	PUBLIC SAFETY OFFICER	620100	46,777	
	STEPHEN POINTER	PUBLIC SAFETY OFFICER	620100	49,939	
	HOLLI REEVES	TELECOMMUNICATIONS SUPERVISOR	620100	47,858	
	ERINN STONE	TELECOMMUNICATIONS SUPERVISOR	620100	43,697	
	COLBY COCHRAN	TELECOMMUNICATIONS SPECIALIST	620100	36,414	
	JULIA POINTER	TELECOMMUNICATIONS SPECIALIST	620100	36,414	
	ZEB MILLS	TELECOMMUNICATIONS SPECIALIST	620100	36,414	
	SUMMER WHITE	TELECOMMUNICATIONS SPECIALIST	620100	35,700	
	KATRINA PICKETT	TELECOMMUNICATIONS SPECIALIST	620100	41,616	
	KALEIGH SMITH	TELECOMMUNICATIONS SPECIALIST	620100	35,700	
	SHELLY RITCHIE	TELECOMMUNICATIONS SPECIALIST/DISPATCHER	620100	36,414	
				1,741,781	
	JAMIE BOOTHE	CAREER SERVICE	620120	1,200	
	CHRISTOPHER BENTLEY	CAREER SERVICE	620120	1,500	
	CAROL WALTON	CAREER SERVICE	620120	1,200	
	TYRA PHILLIPS	CAREER SERVICE	620120	1,000	
	MICHAEL HOPPER	CAREER SERVICE	620120	1,200	
	JOHN HILL	CAREER SERVICE	620120	800	
	KEVIN FORD	CAREER SERVICE	620120	800	
	BRIAN BUSBY	CAREER SERVICE	620120	1,000	

MICHAEL BOCK THOMAS GLOVER HOLLI REEVES JOHN MERGUIE KATRINA PICKETT MICHAEL SHAW	CAREER SERVICE CAREER SERVICE CAREER SERVICE CAREER SERVICE CAREER SERVICE CAREER SERVICE NON-CLASSIFIED SHIFT DIFFERENTIAL NON-CLASSIFIED CERTIFICATE PAY		ACCT CODE 620120 620120 620120 620120 620120 620122 620122 620122	DEPT SALARY 1,500 1,000 800 1,500 800 1,200 15,500 27,940 7,270	TOTAL SALARY
	NON-CLASSIFIED OVERTIME		620127	32,145	
		Total		1,824,636	
HUMAN RESOURCES & RISK MANAGEMENT					
BRIDGET FORTENBERRY	ASSOCIATE VICE PRESIDENT FOR HUMAN RESOURCES & RISK MANAGEMENT		620100	145,656	
TAYLOR MAY RACHEL HALL	ASSISTANT VICE PRESIDENT FOR HUMAN RESOURCES & RISK MANAGEMENT PAYROLL DIRECTOR		620100	93,636	
CHARLOTTE STRICKLAND			620100	72,420	
	DIRECTOR OF EMPLOYEE ENGAGEMENT & ENRICHMENT		620100	68,921	
ALEIGHLA WEBB	HUMAN RESOURCES GENERALIST II		620100	46,818	
JERRI WORTHINGTON	TOTAL REWARDS DIRECTOR		620100	67,626	
DEBRA BAKER	DIRECTOR OF RECRUITMENT & HUMAN RESOURCES OPERATIONS		620100	67,626	
SARAH TUTTLE	APPLICANT TRACKING SYSTEM ADMINISTRATOR		620100	41,616	
LESHA SMITH	HUMAN RESOURCES GENERALIST I		620100	41,616	
ERIN HOGAN DEBBIE BRIGHAM	PAYROLL & SYSTEMS ANALYST		620100 620100	45,900	
	FISCAL SUPPORT SPECIALIST			36,414	
LINDSAY CARRUTH	BENEFITS FINANCE ANALYST		620100	41,616	
SARAH LUNSFORD	HUMAN RESOURCES GENERALIST I LEAVE SPECIALIST		620100 620100	40,800	
PHILOMENA ALLEN				41,616	
CLEMENTINE GARRETT	EMPLOYEE BENEFITS ANALYST		620100	41,616	
ALEXANDRA WRIGHT	PAYROLL SPECIALIST WELLNESS COORDINATOR		620100 620100	43,860	
MADELINE KIMBRELL	WELLNESS COORDINATOR		620100	32,784 970,541	
BRIDGET FORTENBERRY	CAREER SERVICE		620120	800	
SARAH TUTTLE	CAREER SERVICE		620120	800	
PHILOMENA ALLEN	CAREER SERVICE		620120	800	
CHARLOTTE STRICKLAND	CAREER SERVICE		620120	1,500	
				3,900	
		Total		974,441	

DIVISION TOTAL

3,052,001

				ACCT CODE	DEPT SALARY	TOTAL SALARY
EXECUTIVE VP & PROVOST	EXECUTIVE VICE PRESIDENT & PROVOST MICHAEL HARGIS APRIL GUNN SUZANNE MASSEY LORI HUDSPETH ALYSON MCENTIRE	EXECUTIVE VICE PRESIDENT/PROVOST/PROFESSOR ASSISTANT TO THE EXECUTIVE VICE PRESIDENT AND PROVOST ACADEMIC SERVICES COORDINATOR/ ACRE ADMINISTRATOR MANAGER OF ACADEMIC ADMINISTRATION & BUDGET ASSESSMENT RESEARCH ASSOCIATE		620100 620100 620100 620100 620100	239,700 48,709 48,709 76,407 50,407 463,932	
	APRIL GUNN SUZANNE MASSEY LORI HUDSPETH ALYSON MCENTIRE	CAREER SERVICE CAREER SERVICE CAREER SERVICE CAREER SERVICE		620120 620120 620120 620120 620120	1,500 800 1,500 800 4,600	
	BUSINESS COLLABORATIONS	CONTINGENCY RESERVE	Total Total	620930	468,532 24,000 24,000	
	<u>UCA ONLINE</u>	ONLINE INSTRUCTION	Total	610750	123,960 123,960	
	<u>COMMENCEMENT</u>	NON-CLASSIFIED PART-TIME	Total	620115	2,295 2,295	
	SUMMER TEACHING SALARIES	SUMMER I		610402 610502	1,225,417 711,644	
	<u>ASSOCIATE PROVOST</u> KURT BONIECKI	ASSOCIATE PROVOST FOR ACADEMIC SUCCESS/ASSOCIATE PROFESSOR	Total		1,937,061 148,569	
	ASSESSMENT & GENERAL EDUCATION JACOB HELD	ASSISTANT PROVOST FOR ASSESSMENT & GENERAL EDUCATION/PROFESSOR	Total Total	620100	148,569 115,820 115,820	
	CENTER FOR EXCELLENCE IN TEACHING & ACADEMIC LEADERSHIP AMY HAWKINS JESSICA UNDERWOOD STACY O'BRIEN JENNIFER BREWER VICKI PARISH	ASSISTANT PROVOST FOR TEACHING & ACADEMIC LEADERSHIP/ASSOCIATE PROFESSOR INSTRUCTIONAL DESIGNER INSTRUCTIONAL DESIGNER INSTRUCTIONAL DESIGNER INSTRUCTIONAL DESIGNER		620100 620100 620100 620100 620100	108,243 58,855 57,120 57,120 57,153 338,491	

EXECUTIVE VP			ACCT CODE	DEPT SALARY	TOTAL SALARY
& PROVOST	JESSICA UNDERWOOD	CAREER SERVICE	620120	1,000	
	VICKI PARISH	CAREER SERVICE	620120	1,000	
				2,000	
		То	al	340,491	
	UNIVERSITY TESTING				
	COURTNEY DYCUS	DIRECTOR OF UNIVERSITY TESTING	620100	63,563	
	CARRIE JOINER	ASSISTANT DIRECTOR OF UNIVERSITY TESTING	620100	42,448	
				106,011	
	COURTNEY DYCUS	CAREER SERVICE	620120	800	
		Το	al	106,811	
	TORREYSON LIBRARY			100,011	
	BASE SALARY DOES NOT INCLUDE SHIFT				
	RODNEY LIPPARD	DIRECTOR OF LIBRARY	620100	116,733	
	PHOENIX SMITHEY	ARCHIVES	620100	59,303	
	JOANNA WARREN	ASSISTANT LIBRARIAN/ASSISTANT PROFESSOR	620100	59,160	
	ELIZABETH DIPRINCE	ASSISTANT LIBRARIAN/ SENIOR LECTURER	620100	59,221	
	AMBER WILSON	ASSISTANT LIBRARIAN/ASSOCIATE PROFESSOR	620100	61,200	
	RENEE LEBEAU-FORD	ASSISTANT LIBRARIAN/ASSISTANT PROFESSOR	620100	61,555	
		FACULTY LIBRARIAN - REFERENCE AND INSTRUCTION	620100	56,100	
	JESSICA RIEDMUELLER JANICE WEDDLE	ASSISTANT LIBRARIAN/ASSOCIATE PROFESSOR ASSISTANT LIBRARIAN/LECTURER I	620100 620100	60,615 62,220	
	VACANT	LIBRARY STAFF COORDINATOR	620100	40,000	
	JONATHAN CALVERY	FISCAL SUPPORT ANALYST	620100	31,663	
	JACOB HILLMAN	LIBRARY TECHNICIAN-CATALOGING	620100	31,200	
	VELORIA HUNT	LIBRARY TECHNICIAN	620100	31,200	
	MORIA JONES	LIBRARY TECHNICIAN	620100	31,200	
	LEETTA BREWER	LIBRARY TECHNICIAN	620100	34,309	
	DAMIEN HILL	LIBRARY TECHNICIAN FOR COMPUTER SUPPORT	620100	31,200	
	EMILY CARTWRIGHT	LIBRARY TECHNICIAN	620100	31,200	
	KRISTI ROMINE	LIBRARY TECHNICIAN	620100	31,200	
	BABERELY WATERS	LIBRARY TECHNICIAN	620100	31,200	
	VACANT	LIBRARY TECHNICIAN	620100	31,200	
	SARAH PETERSON	LIBRARY TECHNICIAN	620100	31,200	
		LIBRARY TECHNICIAN	620100	31,200	
	EMILY BOWIE ANGELA MUSTAPHA	LIBRARY TECHNICIAN LIBRARY TECHNICIAN-MUSIC	620100 620100	31,200 31,200	
	CHRISTOPHER PAGLIANITE	LIBRARY TECHNICIAN	620100	31,200	
	DANIELLE KRAUS	LIBRARY SUPERVISOR	620100	34,333	
	AMBER GUYETTE	LIBRARY SUPERVISOR	620100	34,645	
	ERIN MORAVEC	LIBRARY SUPERVISOR FOR COMPUTER SUPPORT	620100	34,333	
	KAREN PRUNEDA	LIBRARY SUPERVISOR	620100	34,333	
	BOBBY MIDDLETON	LIBRARY SPECIALIST FOR USER EXPERIENCE AND STUDENT ENGAGEMENT	620100	34,853	
	SHELBEA GENTRY	LIBRARY ARCHIVES SUPPORT SPECIALIST	620100	34,333	
	KELLY RAMSEY	ADMINISTRATIVE SPECIALIST III	620100	31,200	
	ERIC FULTON	ADMINISTRATIVE SPECIALIST II	620100	31,200	
				1,376,909	
	MORIA JONES	CAREER SERVICE	620120	1,200	
	LEETTA BREWER	CAREER SERVICE	620120	1,500	
	BABERELY WATERS	CAREER SERVICE	620120	1,200	
	KRISTI ROMINE	CAREER SERVICE	620120	800	
	ERIC FULTON	CAREER SERVICE	620120	800	

EXECUTIVE VP & PROVOST	DANIELLE KRAUS AMBER GUYETTE KAREN PRUNEDA	CAREER SERVICE CAREER SERVICE CAREER SERVICE NON-CLASSIFIED SHIFT DIFFERENTIAL		ACCT CODE 620120 620120 620120	DEPT SALARY 800 800 7,900 2,500	TOTAL SALARY
		NUN-CLASSIFIED SHIFT DIFFERENTIAL	Total	020122	1,387,309	
			TOLAI		1,387,309	
	EXPERIENTIAL & COMMUNITY ENGAGED LEARNING					
	VACANT	DIRECTOR OF SERVICE-LEARNING		620100	55,040	
			Total		55,040	
	CENTER FOR COMMUNITY AND ECONOMIC DEVELOPMENT					
	SHELBY FIEGEL	DIRECTOR OF CCED		620100	70,359	
	MARY DUVALL	CCED ASSISTANT DIRECTOR		620100	48,899	
	TRACIE SPIVEY	PROJECT COORDINATOR		620100	40,576 159,834	
					155,654	
	SHELBY FIEGEL	CAREER SERVICE		620120	800	
	TRACIE SPIVEY	CAREER SERVICE		620120	800	
					1,000	
		NON-CLASSIFIED PART-TIME		620115	255	
			Total		161,689	
	INSTITUTIONAL RESEARCH					
	AMBER HALL KRISTIN HEFFINGTON	DIRECTOR OF INSTITUTIONAL RESEARCH SENIOR RESEARCH ASSOCIATE		620100 620100	109,835 68,193	
	MACHARRIS	RESEARCH ASSOCIATE		620100	63,464	
					241,492	
	AMBER HALL	CAREER SERVICE		620120	1,000	
	KRISTIN HEFFINGTON	CAREER SERVICE		620120	1,000	
					2,000	
			Total		243,492	
	DEAN/BUSINESS TIM BISPING	ACADEMIC DEAN/PROFESSOR		620100	228,500	
	LACI LYONS	ASSOCIATE DEAN/ASSOCIATE PROFESSOR		620100	74,357	148,713
	BETTY MORROW	PROJECT & COMMUNICATIONS COORDINATOR		620100	42,873	,
	LOUISA MOSELEY	DIRECTOR/PROJECT MANAGER		620100	67,626	
	VACANT	SENIOR DIRECTOR OF DEVELOPMENT		620100	36,400	74,285
	DEANNA ABREGO	ADMINISTRATIVE SPECIALIST III		620100	45,900 495,656	
					455,650	
	DEANNA ABREGO	CAREER SERVICE		620120	800	
	LOUISA MOSELEY	CAREER SERVICE		620120	800	
					1,600	
			Total		497,256	

EXECUTIVE VP	AACSB SUPPORT		ACCT CODE	DEPT SALARY	TOTAL SALARY
& PROVOST		NON-CLASSIFIED STIPEND PAY	620141	19,466	
		NON-CLASSIFIED PART-TIME	620115	7,602	
		T	otal	27,068	
	ACCOUNTING				
	STEPHANIE WATSON	DEPARTMENT CHAIR/PROFESSOR	620100	80,570	
	HARRISON DOWNS	ADMINISTRATIVE SPECIALIST III	620100	31,200	
			020100	111,770	
	STEPHANIE WATSON	DEPARTMENT CHAIR/PROFESSOR	610200	80,570	
	CONNIE MCKNIGHT	ASSOCIATE PROFESSOR	610300	126,884	
	ANTHONY MCMULLEN	ASSOCIATE PROFESSOR	610300	88,045	
	KAREN OXNER	ASSOCIATE PROFESSOR	610300	131,098	
	ASHLEY PHILLIPS	ASSOCIATE PROFESSOR	610300	120,759	
	ALEX ALFEROV	ASSISTANT PROFESSOR	610300	119,646	
	RYAN CATING	ASSISTANT PROFESSOR	610300	122,039	
	JING FANG	ASSISTANT PROFESSOR	610300	122,039	
	VACANT	ASSISTANT PROFESSOR	610300	117,300	
	VACANT	SENIOR LECTURER	610300	80,000	
	LUKE FERGUSON	LECTURER I	610300	78,030	
	SHERELLE LEE	LECTURER I	610300	72,828	
				1,178,668	
		т	otal	1,371,008	
	ECONOMICS				
	JOSEPH MCGARRITY	DEPARTMENT CHAIR/PROFESSOR	620100	73,671	
	MINTHA MILLS	ADMINISTRATIVE SPECIALIST II	620100	31,200	
			020100	104,871	
	MINTHA MILLS	CAREER SERVICE	620120	1,000	
	JOSEPH MCGARRITY	DEPARTMENT CHAIR/PROFESSOR	610200	73,671	
	MIKE CASEY	PROFESSOR	610300	137,761	
	THOMAS SNYDER	PROFESSOR	610300	104,864	
	VACANT	PROFESSOR	610300	132,000	
	WEICI YUAN	ASSOCIATE PROFESSOR	610300	98,567	
	TAMMY ROGERS	ASSOCIATE PROFESSOR	610300	125,724	
	JEREMY HORPEDAHL	ASSOCIATE PROFESSOR	610300	103,282	
	YILING DENG	ASSOCIATE PROFESSOR	610300	126,606	
	VACANT	ASSOCIATE PROFESSOR	610300	120,000	
	HAIBO YAO VACANT	ASSOCIATE PROFESSOR ASSISTANT PROFESSOR	610300 610300	126,525	
	VACANT MAVUTO KALULU	ASSISTANT PROFESSOR	610300	119,000 92,926	
	COLLIN HODGES	ASSISTANT PROFESSOR ASSISTANT PROFESSOR	610300	92,926 92,926	
	HUIQIONG DUAN	ASSOCIATE PROFESSOR	610300	92,920	
	IVAN HUDSON	LECTURER I/DIRECTOR OF THE CENTER FOR INSURANCE & RISK MANAGEMENT	610300	97,000	
	JACOB BUNDRICK	LECTURER I	610300	65,595	
			010500	1,655,323	

Total

1,834,865

			ACCT CODE	DEPT SALARY	TOTAL SALARY
EXECUTIVE VP	MARKETING/MANAGEMENT				
& PROVOST	TRACY SUTER	DEPARTMENT CHAIR/ASSOCIATE PROFESSOR	620100	74,125	
	NICOLETTE KELLY	ADMINISTRATIVE SPECIALIST III	620100	31,200	
				105,325	
	TRACY SUTER	DEPARTMENT CHAIR/ASSOCIATE PROFESSOR	610200	74,125	
	LACI LYONS	ASSOCIATE PROFESSOR/ASSOCIATE DEAN	610200	74,356	145,797
				148,481	
	ALEXANDER CHEN	PROFESSOR	610300	107,873	
	DOUG VOSS	PROFESSOR	610300	118,009	
	DAVID KIM	PROFESSOR	610300	112,474	
	VACANT	PROFESSOR	610300	105,000	
	JOE CANGELOSI	PROFESSOR	610300	123,693	
	DAVID MCCALMAN	ASSOCIATE PROFESSOR	610300	111,480	
	BENJAMIN GARNER	ASSOCIATE PROFESSOR	610300	109,304	
	VACANT	ASSOCIATE PROFESSOR	610300	85,561	
	RON DUGGINS	ASSOCIATE PROFESSOR	610300	111,773	
	SUSAN MYERS	ASSOCIATE PROFESSOR	610300	117,671	
	MING LI	ASSISTANT PROFESSOR	610300	111,873	
	BENJAMIN BRITTON	ASSISTANT PROFESSOR	610300	111,427	
	JIHOON JHANG	ASSISTANT PROFESSOR	610300	109,304	
	CHRIS TUGGLE	ASSOCIATE PROFESSOR	610300	112,323	
	JAMILA MAXIE	ASSISTANT PROFESSOR	610300	111,427	
	STEVEN SCHLACHTER	ASSOCIATE PROFESSOR	610300	113,406	
	MARSHA CARSON	SENIOR LECTURER	610300	65,260	
	VACANT	LECTURER I	610300	61,860	
	VACANT	LECTURER I	610300	55,510	
			010000	1,955,228	
			Total	2,209,034	
	COMPUTER INFORMATION SYSTEMS & ANALYTICS				
	GEOFFREY HILL	DEPARTMENT CHAIR/ASSOCIATE PROFESSOR	620100	76,204	
	CARLA BARBER	LECTURER II	620100	55,320	
	LAURA THOMAS	ADMINISTRATIVE SPECIALIST II	620100	31,200	
			020100	162,724	
	GEOFFREY HILL	DEPARTMENT CHAIR/ASSOCIATE PROFESSOR	610200	76,203	
	MARK MCMURTREY	PROFESSOR/MBA DIRECTOR	610200	74,346	148,693
	CARLA BARBER	LECTURER II	610200	18,440	
				168,989	
	JAMES DOWNEY	PROFESSOR	610300	123,668	
	KAYE MCKINZIE	PROFESSOR	610300	114,545	
	MICHAEL ELLIS	ASSOCIATE PROFESSOR	610300	108,449	
	SAF BHUIYAN	ASSISTANT PROFESSOR	610300	102,000	
	BRIGID APPIAH OTOO	ASSISTANT PROFESSOR	610300	104,529	
	SAMIRA NICHOLS	ASSISTANT PROFESSOR	610300	104,529	
	KEVIN CASEY	ASSISTANT PROFESSOR	610300	106,078	
	JOSEPH THOMAS	ASSOCIATE PROFESSOR	610300	110,126	
	SUSAN SHAW	LECTURER II	610300	58,306	
				932,230	
			Total	1,263,943	

EXECUTIVE VP				ACCT CODE	DEPT SALARY	TOTAL SALARY
& PROVOST	MASTER BUSINESS ADMINISTRATION MARK MCMURTREY	MBA DIRECTOR/PROFESSOR		620100	74,347	148,693
			Total		74,347	
	DEAN/EDUCATION			620100	170 217	
	DEBORAH DAILEY VACANT	ACADEMIC DEAN/PROFESSOR ASSOCIATE DEAN/ASSOCIATE PROFESSOR		620100 620100	170,317 58,159	116,317
	SUNNY STYLES-FOSTER	COORDINATOR & LIAISON/CLINICAL INSTRUCTOR II		620100	45,000	90,000
	MOLLIE HENAGER SEMINARIO	SENIOR DIRECTOR OF DEVELOPMENT/FOUNDATION RELATIONS		620100	35,686	72,828
	BARBARA ROBINSON	ADMINISTRATIVE SPECIALIST III		620100	32,842	,
	VACANT	ADMINISTRATIVE SPECIALIST III		620100	35,700	
					377,704	
	BARBARA ROBINSON	CAREER SERVICE		620120	1,500	
	NCATE		Total		379,204	
		NON-CLASSIFIED PART-TIME		620115	13,749	
			Total		13,749	
	DEPARTMENT OF ELEMENTARY, LITERACY AND SPECIAL EDUCATION			620400	45 000	
	VACANT ANITA HERRING	DEPARTMENT CHAIR/ASSOCIATE PROFESSOR ADMINISTRATIVE SPECIALIST III		620100 620100	45,000 32,599	
				020100	77,599	
	ANITA HERRING	CAREER SERVICE		620120	1,500	
	VACANT	DEPARTMENT CHAIR/ASSOCIATE PROFESSOR		610200	45,000	
	SUNNY STYLES-FOSTER	COORDINATOR & LIAISON/CLINICAL INSTRUCTOR II		610200	45,000	90,000
					90,000	
	JANET FILER	ASSOCIATE PROFESSOR		610300	70,934	
	SHOUDONG FENG	ASSOCIATE PROFESSOR		610300	69,145	
	AMY THOMPSON	ASSOCIATE PROFESSOR		610300	66,286	
	BRANDY WALTHALL	ASSISTANT PROFESSOR		610300	58,262	
	STEFANIE SORBET VACANT	ASSOCIATE PROFESSOR ASSISTANT PROFESSOR		610300 610300	65,302	
	DEANNA RICE	ASSISTANT PROFESSOR		610300	59,427 60,616	
	VACANT	ASSISTANT PROFESSOR		610300	42,000	
	SHARI MCGEHEE	CLINICAL INSTRUCTOR I		610300	46,920	
	ASHLEY WILSON	CLINICAL INSTRUCTOR I		610300	46,920	
	LISA HERRINGTON	SENIOR CLINICAL INSTRUCTOR		610300	58,602	
	AMBER BRANTLEY	CLINICAL INSTRUCTOR I		610300	54,101	
	DONNA CAIN	SENIOR CLINICAL INSTRUCTOR		610300	59,142	
	VACANT	CLINICAL INSTRUCTOR/CSC DIRECTOR		610300	46,000	
	VACANT TRACIE RUSHING	CLINICAL INSTRUCTOR LECTURER I		610300 610300	46,000	
		LEUVNENI		010200	46,920 896,577	
		NON-CLASSIFIED PART-TIME		620115	2,157	
			Total		1,067,833	

EXECUTIVE VP	MASHBURN INSTITUTE			ACCT CODE	DEPT SALARY	TOTAL SALARY
& PROVOST		NON-CLASSIFIED SALARIES		620100	20,000	
		NON-CLASSIFIED PART-TIME		620115	4,250	
			Total		24,250	
	CHILD STUDY CENTER					
	MEGAN FOTIOO	DIRECTOR OF CHILD STUDY CENTER/TEACHER		620100	48,073	
	EMILY PENNINGTON	PRESCHOOL TEACHER		620100	35,020	
	REGNIA HITE	PRESCHOOL TEACHER		620100	35,859	
					118,952	
			Total		118,952	
	TEACHING AND LEARNING VACANT	DEPARTMENT CHAIR/ASSOCIATE PROFESSOR		620100	46,162	
	SUSAN SUITS	ADMINISTRATIVE SPECIALIST II		620100	31,200	
	ALICIA COTABISH	DIRECTOR/PROFESSOR		620100	46,393	
					123,755	
	SUSAN SUITS	CAREER SERVICE		620120	1,000	
	VACANT VACANT ALICIA COTABISH	DEPARTMENT CHAIR/ASSOCIATE PROFESSOR ASSOCIATE PROFESSOR/ASSOCIATE DEAN DIRECTOR/PROFESSOR		610200 610200 610200	46,162 58,158 46,393	116,317
				_	150,713	
	JEFFERY WHITTINGHAM VACANT	PROFESSOR PROFESSOR		610300 610300	79,503 56,000	
	DONNA WAKE	PROFESSOR		610300	75,479	
	RACHELLE MILLER	ASSOCIATE PROFESSOR		610300	67,488	
	NYKELA JACKSON	ASSOCIATE PROFESSOR		610300	67,050	
	JASON TRUMBLE	ASSOCIATE PROFESSOR		610300	66,340	
	CRYSTAL VOEGELE	ASSISTANT PROFESSOR		610300	57,120	
	ALLISON FREED	ASSISTANT PROFESSOR		610300	70,446	
	JESSICA HERRING	ASSISTANT PROFESSOR		610300	59,427	
	VACANT	CLINICAL INSTRUCTOR II		610300	46,000	
	MICHELLE BUCHANAN STEVEN WARD	STEM MASTER TEACHER/CLINICAL INSTRUCTOR II SENIOR CLINICAL INSTRUCTOR		610300 610300	59,865 61,620	
	NOEL GIERINGER	CLINICAL INSTRUCTOR		610300	46,920	
	OLIVIA BUNDRICK	CLINICAL INSTRUCTOR I		610300	46,920 46,920	
	VACANT	CLINICAL INSTRUCTOR I		610300	46,000	
	TEKYESHA ANDERSON	CLINICAL INSTRUCTOR II		610300	50,726	
				_	956,904	
		NON-CLASSIFIED PART-TIME		620115	3,907	
			Total		1,236,279	

EXECUTIVE VP	CANDIDATE SERVICES & FIELD EXPERIENCE			ACCT CODE	DEPT SALARY	TOTAL SALARY
& PROVOST	GARY BUNN	DIRECTOR OF CANDIDATE SERVICES		620100	85,737	
arnovosi	CHERIE PEARSON	ADMINISTRATIVE SPECIALIST III		620100	31,200	
				020100	116,937	
					110,557	
	GARY BUNN	CAREER SERVICE		620120	800	
				020120	000	
			otal		117,737	
					,	
	TECHNOLOGY LEARNING CENTER					
	ASHLEY COX	DIRECTOR OF TECHNOLOGY LEARNING CENTER		620100	44,217	
	MELISSA EARLS	PROJECT/PROGRAM SPECIALIST		620100	39,947	
					84,164	
					- , -	
	MELISSA EARLS	CAREER SERVICE		620120	1,000	
		1	otal		85,164	
	LEADERSHIP STUDIES					
	VACANT	DEPARTMENT CHAIR/PROFESSOR		620100	45,000	
	DARLA ESCAMILLA	ADMINISTRATIVE SPECIALIST II		620100	31,200	
					76,200	
	VACANT	DEPARTMENT CHAIR/PROFESSOR		610200	45,000	
	RHONDA MCCLELLAN	PROFESSOR		610300	107,320	
	LOUIS NADELSON	PROFESSOR		610300	79,085	
	VALERIE COUTURE	ASSOCIATE PROFESSOR		610300	73,289	
	CHARLOTTE PARHAM	ASSOCIATE PROFESSOR		610300	67,571	
	ODUNOLA OYENIYI	ASSISTANT PROFESSOR		610300	60,616	
	EVAN FAIDLEY	ASSISTANT PROFESSOR		610300	58,262	
	LETICIA DE LA GARZA	ASSISTANT PROFESSOR		610300	61,200	
	THOMAS BRUICK	ASSOCIATE PROFESSOR		610300	65,292	
	ERIN SHAW	ASSOCIATE PROFESSOR/PROGRAM COORDINATOR		610300	71,191	
	MATTHEW WHITE	ASSISTANT PROFESSOR		610300	67,728	
	KAYCI HARDNETT	CLINICAL INSTRUCTOR I		610300	46,920	
					758,474	
		NON-CLASSIFIED PART-TIME		620115	2,684	
		1	otal		882,358	
	DEPARTMENT OF STUDENT TRANSITIONS					
	LESLIE GOMES	DEPARTMENT CHAIR/LECTURER II		620100	39,603	
	LATOYAH MCCONN	ADMINISTRATIVE SPECIALIST III		620100	31,200	
					70,803	
	LESLIE GOMES	DEPARTMENT CHAIR/LECTURER II		610200	39,602	
				610200	<b>54 40</b> 5	
	KEITH PACHLHOFER	SENIOR LECTURER		610300	51,489	
	LISA CHRISTMAN	SENIOR LECTURER		610300	52,133	
	RON NOVY	SENIOR LECTURER		610300	56,681	
	SHANNON JOHNSON	SENIOR LECTURER		610300	50,806	
	AMY BALDWIN	SENIOR LECTURER		610300	57,445	
	AMANDA MARTIN	SENIOR LECTURER		610300	51,719	

EXECUTIVE VP & PROVOST	VACANT ROBERT HABIMANA DRU SANDERS	LECTURER II LECTURER I LECTURER II		ACCT CODE 610300 610300 610300	DEPT SALARY 46,000 47,144 49,470 462,887	TOTAL SALARY
			Total		573,292	
	DEAN/HEALTH & BEHAVIORAL SCIENCES NANCY REESE DARSHON REED MORGAN DRAYTON HEATHER HARMON	ACADEMIC DEAN/PROFESSOR ASSOCIATE DEAN/ASSOCIATE PROFESSOR SENIOR DIRECTOR OF DEVELOPMENT ADMINISTRATIVE ANALYST		620100 620100 620100 620100	181,849 54,652 36,400 42,448 315,349	109,304 74,285
			Total		315,349	
	INTERPROFESSIONAL TEACHING CLINIC CHAD LAIRAMORE VACANT TEILENA KEATHLEY OLIVIA GOTTSPONER	ASSOCIATE DEAN FOR INTERPROFESSIONAL EDUCATION & COMMUNITY ENGAGEMENT PHYSICAL THERAPIST CLINICAL OPERATIONS MANAGER BILLING AND CODING SPECIALIST		620100 620100 620100 620100	137,957 80,000 49,980 <u>45,900</u> 313,837	
		NON-CLASSIFIED PART TIME		620115	45,000	
			Total		358,837	
	DEPARTMENT OF NUTRITION & FAMILY SCIENCES					
	VACANT	DEPARTMENT CHAIR/PROFESSOR		620100	54,000	
	VACANT	ADMINISTRATIVE SPECIALIST II		620100	<u>31,200</u> 85,200	
	VACANT	DEPARTMENT CHAIR/PROFESSOR		610200	54,000	
	VACANT	ASSISTANT PROFESSOR		610200	58,000 112,000	
	JERRY MAYO	ASSOCIATE PROFESSOR		610300	69,153	
	KIMBERLEY SARTAIN	ASSISTANT PROFESSOR		610300	59,533	
	KATHRYN CARROLL MEREDITH MANNIX	ASSOCIATE PROFESSOR CLINICAL INSTRUCTOR I		610300 610300	64,209 55,080	
	REBEKAH LUONG	CLINICAL INSTRUCTOR I		610300	51,383	
	KHANDRA FAULKNER	CLINICAL INSTRUCTOR I		610300	50,875	
	CHERYL MASSEY	CLINICAL INSTRUCTOR I		610300	53,060	
	VACANT	CLINICAL INSTRUCTOR I		610300	50,000	
	STEPHANIE ALSBROOK	CLINICAL INSTRUCTOR I		610300	49,877 503,170	
			Total		700,370	
	HEALTH SCIENCES					
	DENISE DEMERS	DEPARTMENT CHAIR/ASSOCIATE PROFESSOR		620100	53,061	
	LYNDSAY HOCKADAY	ADMINISTRATIVE PROGRAM COORDINATOR		620100	<u>39,795</u> 92,856	

				ACCT CODE	DEPT SALARY	TOTAL SALARY
EXECUTIVE VP & PROVOST	DENISE DEMERS	DEPARTMENT CHAIR/ASSOCIATE PROFESSOR		610200	53,060	
	JACQUELINE RAINEY	PROFESSOR		610300	94,002	
	BETTY HUBBARD	PROFESSOR		610300	84,485	
	HEATHER HUDSON	PROFESSOR		610300	71,422	
	DUSTON MORRIS	PROFESSOR		610300	72,065	
	DEDRICK INGRAM	ASSISTANT PROFESSOR		610300	57,120	
	KRISTY JAMERSON	ASSISTANT PROFESSOR		610300	56,182	
	STEPHANIE ROSE	ASSISTANT PROFESSOR		610300	60,311	
	DEEDRA SMITH	CLINICAL INSTRUCTOR I		610300	51,540	
	TISHA JENKINS	CLINICAL INSTRUCTOR I		610300	48,073	
	CARLA GILBREATH	CLINICAL INSTRUCTOR II		610300	54,177	
	MIRANDA CHANCE	CLINICAL INSTRUCTOR I		610300	46,920	
					696,297	
					040.040	
			Total		842,213	
	EXERCISE & SPORT SCIENCE					
	VACANT	DEPARTMENT CHAIR/PROFESSOR		620100	56,035	
	STACY STARR	OFFICE MANAGER		620100	34,489	
					90,524	
	VACANT	DEPARTMENT CHAIR/PROFESSOR		610200	56,034	
	BRADLEY TEAGUE	AVIATION DIRECTOR/SR ATHLETIC ADVISOR		610200	51,001	187,364
	CHARLES HERVEY	CLINICAL INSTRUCTOR I		610200	75,874	107,504
	DAVID STRICKLAND	CLINICAL INSTRUCTOR II/ATHLETIC TRAINER		610200	66,642	73,784
	DARCY DOWNEY	PROGRAM DIRECTOR FOR MASTER OF SCIENCE ATHLETIC TRAINING/ASSISTANT PROFESSOR		610200	81,600	73,784
	JORDYN TROY	CLINICAL INSTRUCTOR I		610200	61,993	
				010200	393,144	
	BRADLEY TEAGUE	CAREER SERVICE		620120	272	1,000
	MICHAEL GALLAGHER	ASSOCIATE PROFESSOR		610300	69,167	
	ADAM BRUENGER	ASSOCIATE PROFESSOR		610300	71,414	
	HYUNG LEE	ASSOCIATE PROFESSOR		610300	65,982	
	VACANT	ASSISTANT PROFESSOR		610300	56,000	
	BRITTANY TUCKER	ASSISTANT PROFESSOR		610300	58,262	
	VACANT	ASSISTANT PROFESSOR		610300	58,262	
	VACANT	CLINICAL INSTRUCTOR I		610300	53,653	
	JASON CARRUTH	CLINICAL INSTRUCTOR I		610300	53,060	
	AARON SMITH	CLINICAL INSTRUCTOR I/ATHLETIC TRAINER		610300	56,826	
	SEAN ENGLE	CLINICAL INSTRUCTOR II		610300	52,536	
	LAURA HOCKADAY	CLINICAL INSTRUCTOR I/ATHLETIC TRAINER		610300	52,020	
	QUINTIN LEE	CLINICAL INSTRUCTOR/ATHLETIC TRAINER		610300	52,020	
	KIMBERLY ESKOLA	SENIOR CLINICAL INSTRUCTOR		610300	57,305	
					756,507	
			Total		1,240,447	
	SCHOOL OF NURSING					
	SUSAN GATTO	DEPARTMENT CHAIR/PROFESSOR		620100	64,097	
	SARAH LUYET	SIMULATION OPERATIONS SPECIALIST		620100	53,060	
	WINDY LOWDER	SIMULATION CENTER TECHNICIAN		620100	37,142	
	TIFFANY HALL	SIMULATION CENTER TECHNICIAN		620100	37,142	
	CANDICE ASHCRAFT	BUDGET/OFFICE MANAGER		620100	38,203	
	GABRIEL FOERMAN	EDUCATION COUNSELOR		620100	39,275	
					, -	

			ACCT CODE	DEPT SALARY	TOTAL SALARY
EXECUTIVE VP	JULIE INGRAM	EDUCATION COUNSELOR	620100	41,918	
& PROVOST	TAYLOR NARDI	EDUCATION COUNSELOR	620100	39,654	
	AUDREY WEILER	ADMINISTRATIVE SPECIALIST III	620100	31,200	
	EMMA JOHNSON	ADMISSIONS AND COMPLIANCE SPECIALIST	620100	32,773	
				414,464	
	CANDICE ASHCRAFT	CAREER SERVICE	620120	800	
	SUSAN GATTO	DEPARTMENT CHAIR/PROFESSOR	610200	64,096	
	PAMELA ASHCRAFT	PROFESSOR	610300	81,161	
	JULIE MEAUX	PROFESSOR	610300	85,558	
	KERRY JORDAN	ASSOCIATE PROFESSOR	610300	77,073	
	STACY HARRIS	ASSOCIATE PROFESSOR	610300	77,399	
	LAURA HALL	ASSOCIATE PROFESSOR	610300	76,011	
	LAURA GILLIS	ASSOCIATE PROFESSOR	610300	73,502	
	MEGAN MOIX	ASSISTANT PROFESSOR	610300	69,870	
	VACANT	ASSISTANT PROFESSOR	610300	66,000	
		ASSISTANT PROFESSOR	610300	70,227	
	SUNNI COSTELLO VACANT	CLINICAL INSTRUCTOR I ASSISTANT PROFESSOR	610300 610300	61,200 66,000	
	ERIN GARRETT	ASSISTANT PROFESSOR CLINICAL INSTRUCTOR II/SIMULATION QUALITY MANAGER	610300	71,632	
	TRACI ELLIFF	CLINICAL INSTRUCTOR II	610300	67,951	
	DEBORAH DAVIS	CLINICAL INSTRUCTOR I	610300	61,353	
	VICKIE MASON	CLINICAL INSTRUCTOR I	610300	61,353	
	ELIZABETH GARTMAN	CLINICAL INSTRUCTOR II	610300	64,369	
	JANET FLETCHER	CLINICAL INSTRUCTOR I	610300	62,220	
	VACANT	CLINICAL INSTRUCTOR II	610300	64,318	
	KELLY QUINN	CLINICAL INSTRUCTOR II	610300	65,904	
	JULIANE CRAFTON	CLINICAL INSTRUCTOR I	610300	61,353	
	LESLIE BLACKWELL	CLINICAL INSTRUCTOR I	610300	61,404	
	KLETA MCKISSEN	CLINICAL INSTRUCTOR I	610300	61,353	
	HEATHER VINES	CLINICAL INSTRUCTOR I	610300	61,353	
	EMILY WARD	CLINICAL INSTRUCTOR II	610300	64,318	
	MYRA GRANTHAM	SENIOR CLINICAL INSTRUCTOR	610300	70,260 1,703,142	
		Τα	tal	2,182,502	
	OCCUPATIONAL THERAPY				
	TINA MANKEY	DEPARTMENT CHAIR/PROFESSOR	620100	60,617	
	SARA FULMER	EDUCATION COUNSELOR	620100	38,391	
	MICHELLE BURGIN	PROGRAM SUPPORT SPECIALIST	620100	42,448	
				141,456	
	MICHELLE BURGIN	CAREER SERVICE	620120	1,500	
	TINA MANKEY	DEPARTMENT CHAIR/PROFESSOR	610200	60,616	
	LORRIE GEORGE-PASCHAL	PROFESSOR	610300	84,423	
	LATEASHA GAITHER-DAVIS	ASSISTANT PROFESSOR	610300	69,360	
	VACANT	ASSISTANT PROFESSOR	610300	75,771	
	BRITTANY SAVIERS	ASSISTANT PROFESSOR	610300	70,747	
	JANUARY SCHULTZ	ASSISTANT PROFESSOR	610300	72,136	
	KELLY HARTWICK	CLINICAL INSTRUCTOR I	610300	64,945	
	CHRISTOPHER RYAN	CLINICAL INSTRUCTOR I	610300	67,111	
	BRANDY PATE	CLINICAL INSTRUCTOR I	610300	66,028	

	EXECUTIVE VP & PROVOST	LYNNE HOLLAWAY ASHLEY MCCLAIN VACANT	CLINICAL INSTRUCTOR I CLINICAL INSTRUCTOR I CLINICAL INSTRUCTOR I		ACCT CODE 610300 610300 610300	DEPT SALARY 66,028 60,616 63,000 760,165	TOTAL SALARY
Mark QABBISON ACXIV BIRDONDIGS BATH BITMAN ACXIV BIRDONDIGS COLING ADDRESS ACXIV COLING ADDRESS ACXIV COLING ADDRESS ACXIV COLING ADDRESS ACXIV COLING ADDRESS ACXIV ADDRESS ACXIV A				Total		963,737	
ALTYN RUMDOURRS       RDUCATON CUNRUSCIPUT ADMIRESON SPECIALST       SD008       17,709         ALTYN RUMDOURRS       ADMINISTANT SPECIALST       SD000       13,33         ADMINISTANT SPECIALST       SD000       1,000       1,000         CHINEL MANUEZUELDR       CMEED SERVICE		PHYSICAL THERAPY					
BUT IN BLOWN NAMELS ALKUED CATHERN SWARTZWELDER     AdMINISTIANTS SPECUSST II AMINISTIANTS STATUST CONSTRATATION SPECUSST II AMINISTIANTS SPECUSST IIIII AMINISTIANTS SPECUSST IIIIIIIIIIIIIIIIIIIIIIIIIIIIIIIIIII							
MARCA SALKLID       ADMINISTRATION SPECIALITY       \$2000       \$2,190         CARTENT MATERINE       CARTENT SPECIALITY       \$2000       \$2,000         RAMICA SALKLID       CARTENT SPECIALITY       \$2000       \$2,000         CARTENT SPECIALITY       \$2000       \$2,000       \$2,000         SPECIALITY       CARTENT SPECIALITY       \$2000       \$2,000         MARC GARRISON       CARTENT SPECIALITY       \$2000       \$2,000         SPECIALITY       CARTENT SPECIALITY       \$2000       \$2,000         MARC GARRISON       CLINECA, INSTRUCTOR IT COMPACESOR       \$2000       \$6,000         MARCE GARRISON       CLINECA, INSTRUCTOR IT COMPACESOR       \$2000       \$6,000         MARCE RATIONS       PROFESSOR       \$2000       \$6,000       \$9,544         MARCE RATIONS       PROFESSOR       \$2000       \$6,000       \$9,544         MARCE RATIONS       \$2000       PROFESSOR       \$2000       \$2,644         MARCE RATIONS       \$2000 <th></th> <th></th> <th></th> <th></th> <th></th> <th></th> <th></th>							
LATHENT SAMALTANGLERR       ADMINISTRATING SPECIALST II       COD       1.00         PARELA SALERID       CATERE SERVICE       60212       1.00       60212       1.00         CATERE SERVICE       CATERE SERVICE       CATERE SERVICE       60212       1.00       60212       1.00         TATERES TERMENTS       CATERE SERVICE       CATERE SERVICE       60202       0.00       60.375         TATERES TERMENTS       CATERE SERVICE       CATERE SERVICE       60200       60.375       60.300       60.375         TATERES TERMENTS       CATERE SERVICE       CONTROL LINGGLE INSTRUCTOR/INFECTOR OF CUINCLE EDUCATION       60200       60.300       60.364         MARIES RELICIENT       PROFESSOR       60200       60.300       60.364       60.300       60.364         MARIES RELICIENT       PROFESSOR       60200       60.300       60.364       60.300       60.300       60.364         MARIES RELICIENT       CATERE SERVICE       KOSOCATE PROFESSOR       60200       60.300       80.34         LEATLOWE       KOSOCATE PROFESSOR       60200       60.300       80.34       80.300         MARIES ALLEAT       CATERE SERVICE       CATERE SERVICE       60200       70.501       70.501         MARIES ALLEAT <td< th=""><th></th><th></th><th></th><th></th><th></th><th></th><th></th></td<>							
JUNCA         200,074           PARIA SALVED CATHANY SWART/WILDER         200,020         1,000           MARE SALVED TACY SERVICE         200,020         1,000           MARE SALVED TACY SERVICE         200,000         99,077           MARE SALVED TACY SERVICE         200,000         99,077           MARE SALVED TACY SERVICE         200,000         99,077           MARE SALVED TACK SERVICE         200,000         90,077           MARE SALVED TACK SERVICE         200,000         80,041           MARE SALVED TACK SERVICE         200,000         80,041							
PMREA SALKELD CATHINY SWATTWIEDER         CATER SERVICE CATER SERVICE         SEDU 2 (2002)         1.500 (2002)         1.500 (2002)           SKRUTS FRANCE GARBON SKRUTS FRANCE SERVICE         BERMICE FRANCE SERVICE FRANCE SERVICE         BERMICE FRANCE SERVICE         BERMICE FRANCE SERVICE         BERMICE FRANCE SERVICE         BERMICE SERVICE         BERMICE SERVICE SERVICE		CATHRYN SWARTZWELDER	ADMINISTRATIVE SPECIALIST II		620100		
CATERY SWART2WELDER       CATERY SERVICE       20210       100         MARE GARRISON       BPARTMENT CHAIR/ASSOCIATE PROFESSOR       609200       66347         STACTY STEPHENS       CHINCLIN INSTRUCTOR IN ECTOR OF CURICAL EDUCATION       20200       66347         MARES RETERER       PROFESSOR       609200       95549         MARES RETERER       PROFESSOR       609300       95549         MARES RETERER       PROFESSOR       609300       95549         MARES RETERER       PROFESSOR       609300       95549         MARES RETERER       ASSOCIAT PROFESSOR       609300       95549         MARES RETERER       ASSOCIAT PROFESSOR       609300       975531         MARES RETERER       ASSOCIAT PROFESSOR       609300       97551         MARES RETERER       ASSOCIAT PROFESSOR       609300       97551         MARES RETERER       CLINCLI RESECOR       609300       97551         MARES RETERER <th></th> <th></th> <th></th> <th></th> <th></th> <th>205,578</th> <th></th>						205,578	
CATERY SWART2WELDER       CATERY SERVICE       20210       100         MARE GARRISON       BPARTMENT CHAIR/ASSOCIATE PROFESSOR       609200       66347         STACTY STEPHENS       CHINCLIN INSTRUCTOR IN ECTOR OF CURICAL EDUCATION       20200       66347         MARES RETERER       PROFESSOR       609200       95549         MARES RETERER       PROFESSOR       609300       95549         MARES RETERER       PROFESSOR       609300       95549         MARES RETERER       PROFESSOR       609300       95549         MARES RETERER       ASSOCIAT PROFESSOR       609300       95549         MARES RETERER       ASSOCIAT PROFESSOR       609300       975531         MARES RETERER       ASSOCIAT PROFESSOR       609300       97551         MARES RETERER       ASSOCIAT PROFESSOR       609300       97551         MARES RETERER       CLINCLI RESECOR       609300       97551         MARES RETERER <th></th> <th>PAMELA SALKELD</th> <th>CAREER SERVICE</th> <th></th> <th>620120</th> <th>1,500</th> <th></th>		PAMELA SALKELD	CAREER SERVICE		620120	1,500	
2.307         2.307           MARGARISON SLACY STERENS SLACY SLACY							
STACK STEPHENS       CLINICAL INSTRUCTOR II       6.0200       6.6497         MEISSA BOOTH       5000       6.0200       6.0200       6.0200         AMARS RELETCHER       PROFESSOR       6.0300       95.549         AMARS RELETCHER       PROFESSOR       6.0300       95.549         AMARS RELETCHER       PROFESSOR       6.0300       95.549         AMARS RELETCHER       PROFESSOR       6.0300       90.465         AMARS RELETCHER       SSOR       6.0300       90.465         MARS RELETCHER       SSOR       6.0300       92.264         MARS RELETCHER       SSOR REPORESOR       6.0300       92.264         MARS RELETCHER       SSOR REPORESOR       6.0300       92.553         MARS RELECORRET       CLINICAL INSTRUCTOR I       6.0300       7.250         MARS RELECORRET       CLINICAL INSTRUCTOR I       6.0300       7.250         MARS RELECORRET       CLINICAL INSTRUCTOR I       6.0300					-	2,500	
STACK STEPHENS       CLINICAL INSTRUCTOR II       6.0200       6.6497         MEISSA BOOTH       5000       6.0200       6.0200       6.0200         AMARS RELETCHER       PROFESSOR       6.0300       95.549         AMARS RELETCHER       PROFESSOR       6.0300       95.549         AMARS RELETCHER       PROFESSOR       6.0300       95.549         AMARS RELETCHER       PROFESSOR       6.0300       90.465         AMARS RELETCHER       SSOR       6.0300       90.465         MARS RELETCHER       SSOR       6.0300       92.264         MARS RELETCHER       SSOR REPORESOR       6.0300       92.264         MARS RELETCHER       SSOR REPORESOR       6.0300       92.553         MARS RELECORRET       CLINICAL INSTRUCTOR I       6.0300       7.250         MARS RELECORRET       CLINICAL INSTRUCTOR I       6.0300       7.250         MARS RELECORRET       CLINICAL INSTRUCTOR I       6.0300							
MUISSA BOOTH       SUND CLINICAL INSTRUCTOR OF CLINICAL EDUCATION       61.000       88.850         AMAS FLETCHER       ROFESSOR       61.0300       65.457         CHARLOTTE VATES       ROFESSOR       61.0300       65.457         RUTH MATHIS       ASSOLATE PROFESSOR       61.0300       65.457         RUTH MATHIS       ASSOLATE PROFESSOR       61.0300       67.457         RUTH MATHIS       ASSOLATE PROFESSOR       61.0300       60.465         LEAPL LOVE       ASSOLATE PROFESSOR       61.0300       62.244         MUISSA ALLEN       ASSOLATE PROFESSOR       61.0300       67.553         MUISSA ALLEN       ASSITAT PROFESSOR       61.0300       77.520         MUISSA ALLEN       CLINICAL INSTRUCTOR I       61.0300       77.520         MATTA DOMINGUEZ       CLINICAL INSTRUCTOR I       61.0300       77.520         MATHAN MUISSO       CLINICAL INSTRUCTOR I       61.0300       61.986         MATHAN MUISSO       CLINICAL INSTRUCTOR I       61.000       61.200 <th></th> <th></th> <th></th> <th></th> <th></th> <th></th> <th></th>							
Inters FLETCHER         PROFESSOR         610800         99,167           IAMES FLETCHER         PROFESSOR         610800         99,167           IAMES TATUOR         PROFESSOR         610800         95,544           IAMES TATUOR         PROFESSOR         610800         95,544           IAMES TATUOR         PROFESSOR         610800         99,457           RUTH MATHIS         ASSOCIATE PROFESSOR         610800         99,455           MARCARET MORE         ASSOCIATE PROFESSOR         610800         99,455           BIAN ODM         ASSOCIATE PROFESSOR         610800         82,244           MEISSA ALIEN         ASSOCIATE PROFESSOR         610800         82,254           LIAR DAVIS         ASSISTANT PROFESSOR         610800         80,551           LIAR DAVIS         ASSISTANT PROFESSOR         610800         72,558           ANNEMICE COBBIT         CLINICAL INSTRUCTORIA         610800         72,558           ANNEMICE COBBIT         CLINICAL INSTRUCTORI         620100         73,558           ANT GLIASPY         ADMINISTRATIVE SPECIALIST II         620100         73,559           ANT GLIASPY         ADMINISTRATIVE SPECIALIST II         620100         51,260           MEISSA EUGAMIS         CAREET SE							
AMES FLETCHER     PROFESSOR     610300     95.54       CHARLOTTE VATISS     PROFESSOR     610300     95.54       RUTH MATHIS     ASSOCIATE PROFESSOR     610300     95.54       RUTH MATHIS     ASSOCIATE PROFESSOR     610300     95.254       RUTH MATHIS     ASSOCIATE PROFESSOR     610300     96.54       LIGAH LOWE     ASSOCIATE PROFESSOR     610300     96.254       LIGAH LOWE     ASSOCIATE PROFESSOR     610300     82.254       LIGAH LOWE     ASSOCIATE PROFESSOR     610300     82.254       MEUSSA ALLEN     ASSOCIATE PROFESSOR     610300     82.254       MEUSSA ALLEN     ASSOCIATE PROFESSOR     610300     79.551       MARTAL DOMINGUEZ     CLINICAL INSTRUCTOR I     610300     79.551       ANARTINE COBRITT     CLINICAL INSTRUCTOR I     610300     77.550       ANTHIAN MUSSO     CLINICAL INSTRUCTOR I     610300     77.550       ANTHIAN MUSSO     CLINICAL INSTRUCTOR I     610300     77.550       ANTHINE COBRITT     CLINICAL INSTRUCTOR I     610300     77.550       ANTHIAN MUSSO     CLINICAL INSTRUCTOR I     610300     61.966       MILISA EUBANKS     ADMINISTRATIVE SPECIALIST II     620100     11.040       MELISA EUBANKS     CAREER SERVICE     62020     1.000 </td <td></td> <td>MELISSA BOOTH</td> <td>SENIOR CLINICAL INSTRUCTOR/DIRECTOR OF CLINICAL EDUCATION</td> <td></td> <td>610200</td> <td></td> <td></td>		MELISSA BOOTH	SENIOR CLINICAL INSTRUCTOR/DIRECTOR OF CLINICAL EDUCATION		610200		
CHARLOTTE VATISS       PROFESSOR       610300       95,54         AMERISTAVOR       610300       85,74         RUTH MATHIS       ASSOCATE PROFESSOR       610300       87,74         MARRART MCGEE       610300       87,74       10000       87,74         LEAH LOWE       ASSOCATE PROFESSOR       610300       87,74       10000       87,74         LEAH LOWE       ASSOCATE PROFESSOR       610300       82,74       10000       87,74       10000       87,74       10000       87,74       10000       87,74       10000       87,74       10000       87,74       10000       87,74       10000       82,74       10000       82,74       10000       82,74       10000       82,74       10000       82,74       10000       82,74       10000       10000       100,75       10000       10000       17,520       1,75,20						225,072	
CHARLOTTE VATISS       PROFESSOR       610300       95,54         AMERISTAVOR       610300       85,74         RUTH MATHIS       ASSOCATE PROFESSOR       610300       87,74         MARRART MCGEE       610300       87,74       10000       87,74         LEAH LOWE       ASSOCATE PROFESSOR       610300       87,74       10000       87,74         LEAH LOWE       ASSOCATE PROFESSOR       610300       82,74       10000       87,74       10000       87,74       10000       87,74       10000       87,74       10000       87,74       10000       87,74       10000       87,74       10000       82,74       10000       82,74       10000       82,74       10000       82,74       10000       82,74       10000       82,74       10000       10000       100,75       10000       10000       17,520       1,75,20		JAMES FLETCHER	PROFESSOR		610300	99,167	
RUTH MATHS       ASSOCATE PROFESSOR       610300       94,720         MARAGRET MOGES       ASSOCATE PROFESSOR       610300       98,133         IEAH LOWE       ASSOCATE PROFESSOR       610300       88,134         BRIAN DOM       ASSOCATE PROFESSOR       610300       82,264         MEUSSA ALLEN       ASSIGNAT PROFESSOR       610300       82,264         MEUSSA ALLEN       ASSIGNAT PROFESSOR       610300       80,651         LARA DOMIN       ASSIGNAT PROFESSOR       610300       77,524         AMARITAL DOMINGUEZ       CLINICAL INSTRUCTOR I       610300       77,534         ANNEMERE CORNIT       CLINICAL INSTRUCTOR I       610300       77,534         ANT GULLASSY       DEPARTMENT CHAIR/PROFESSOR       610300       61,985         ATT GULLASY       DEPARTMENT CHAIR/PROFESSOR       620100       63,986         ART GULLASY       ADMINISTRATIVE SPECIALIST II       620100       63,986         MEUSSA EUBANKS       ADMINISTRATIVE SPECIALIST II       620100       63,986         ART GULLASY       DARSINOR REED       CAREER SERVICE       620120       1,800         MEUSSA EUBANKS       CAREER SERVICE       610200       54,965       1,800         DARSINOR REED       ASSOCATE PROFESSOR		CHARLOTTE YATES	PROFESSOR				
MARGARET MCGEE       ASSOCIATE PROFESSOR       610000       90,465         LICAH ILOVE       ASSOCIATE PROFESSOR       610000       82,264         MELISSA ALLEN       ASSISTANT PROFESSOR       610000       82,264         MARGARET MCREE       CLINICAL INSTRUCTOR/SSISTANT PROFESSOR       610000       82,264         MARTZA DOMINGUEZ       CLINICAL INSTRUCTOR/SSISTANT PROFESSOR       610000       79,591         ANNEMERC CORRITT       CLINICAL INSTRUCTOR / SSISTANT PROFESSOR       610000       79,593         ANNEMERC CORRITT       CLINICAL INSTRUCTOR / SSISTANT PROFESSOR       610000       79,593         ANNEMERC CORRITT       CLINICAL INSTRUCTOR / SSISTANT PROFESSOR       620100       71,802         ANNEMERC CORRITT       CLINICAL INSTRUCTOR / SSISTANT PROFESSOR       620100       51,986         ANNEMERC CORRITT       CLINICAL INSTRUCTOR / SSISTANT PROFESSOR       620100       51,986         ANNEMERC CORRITT       CLINICAL INSTRUCTOR / SSISTANT PROFESSOR       620100       51,280         MARTSA DOMINSURAT       CREAR SERVICE       620100       51,280       31,200         MELISA EUBANIS       CAREER SERVICE       620120       1,000       31,200       31,200       31,200       31,200       31,200       31,200       31,200       31,200       31,200<		JAMES TAYLOR	PROFESSOR		610300	95,564	
LAH LOVE       ASSOCIATE PROFESSOR       610300       89,313         BRIAN DODM       ASSISTANT PROFESSOR       610300       82,264         LARA DAVIS       ASSISTANT PROFESSOR       610300       82,264         LARA DAVIS       ASSISTANT PROFESSOR       610300       82,264         LARA DAVIS       ASSISTANT PROFESSOR       610300       79,591         ANNEMIEKE CORBIT       CLINICAL INSTRUCTOR I       610300       77,520         ANNEMIEKE CORBIT       CLINICAL INSTRUCTOR I       610300       77,520         NATHAN MUSSO       ELINICAL INSTRUCTOR I       620100       61,986         ART GILASPY       DEPARTMENT CHAIR/PROFESSOR       620100       61,986         MELISSA EUBANKS       DEPARTMENT CHAIR/PROFESSOR       620100       61,986         MELISSA EUBANKS       CAREER SERVICE       620120       1,473,595         REUSSA EUBANKS       CAREER SERVICE       620120       1,200         MELISSA EUBANKS       CAREER SERVICE       620120       1,200         MELISSA EUBANKS       CAREER SERVICE       620120       1,000         ART GILASPY       DEPARTMENT CHAIR/PROFESSOR       610200       61,986         DARSHON REED       CAREER SERVICE       610200       61,986		RUTH MATHIS	ASSOCIATE PROFESSOR		610300		
BRIAN DODM       ASSIGNATI PROFESSOR       610300       82,264         LARA DAVIS       ASSIGNATI PROFESSOR       610300       80,651         MARITZA DOMINGUEZ       CLINICAL INSTRUCTOR/ASSIGNATI PROFESSOR       610300       79,553         ANNENERE CORBITT       610200       77,523       1,473,595         NATHAN MUSSO       CLINICAL INSTRUCTOR I       61000       61,396         PSYCHOLOGY/COUNSULING       DEPARTMENT CHAIR/PROFESSOR       620100       61,396         REIMA DEPARTMENT CHAIR/PROFESSOR       620100       61,396       1,473,595         PSYCHOLOGY/COUNSULING       DEPARTMENT CHAIR/PROFESSOR       620100       61,396         MEUSSA EUBANKS       CAREER SERVICE       620100       61,396       1,24,385         ART GILLASPY       DEPARTMENT CHAIR/PROFESSOR       62020       1,000       1,24,385         MEUSSA EUBANKS       CAREER SERVICE       620100       1,24,385       1,24,385         ART GILLASPY       DEPARTMENT CHAIR/PROFESSOR       610200       61,986       1,99,304         ART GILLASPY       DEPARTMENT CHAIR/PROFESSOR       610200       61,986       1,99,304         DARSHON REED       DEPARTMENT CHAIR/PROFESSOR       610200       61,986       1,99,304         ART GILLASPY <td< th=""><th></th><th></th><th></th><th></th><th></th><th></th><th></th></td<>							
MEUSSA ALLEN       ASISTANT PROFESSOR       610300       82.264         LARA DAVIS       ASISTANT PROFESSOR       610300       77.520         MARITZA DOMINGUEZ       CLINICAL INSTRUCTOR I       610300       77.520         ANNEMIESE COBRIT       CLINICAL INSTRUCTOR I       610300       77.520         NATHAN MUSSO       DIAL INSTRUCTOR I       1.473.596       77.520         ART GILLSPY       DEPARTMENT CHAIR/PROFESSOR       620100       61.986         ART GILLSPY       DEPARTMENT CHAIR/PROFESSOR       620100       61.986         MEUSSA EUBANKS       ADMINISTRATIVE SPECIALIST II       620100       31.200         MEUSSA EUBANKS       CAREER SERVICE       620100       31.200       31.200         ART GILLSPY       DEPARTMENT CHAIR/PROFESSOR       620100       31.200       31.200         MEUSSA EUBANKS       CAREER SERVICE       620100       31.200       31.200         ART GILLSPY       DAMINISTRATIVE SPECIALIST II       620100       31.200       31.200         MEUSSA EUBANKS       CAREER SERVICE       600100       31.200       31.200         ART GILLSPY       DAMINISTRATIVE SPECIALIST II       610000       61.986       1.980         ART GILLASPY       DARTITIVE SPECIALIST II       610000<							
LAR DAVIS       ASSISTANT PROFESSOR       610300       80,651         MARIZZA DOMINGUEZ       CLINICAL INSTRUCTOR/ASSISTANT PROFESSOR       610300       79,558         ANNEMIEKE CORSITT       CLINICAL INSTRUCTOR I       610300       77,520         NATHAN MUSSO       CLINICAL INSTRUCTOR I       610300       73,520         ART GILLASPY       DEPARTMENT CHAIR/PROFESSOR       620100       61,986         ART GILLASPY       ADMINISTRATIVE SPECIALIST III       620100       61,986         MELISSA EUBANKS       ADMINISTRATIVE SPECIALIST III       620100       31,200         MELISSA EUBANKS       CAREER SERVICE       620100       31,200         ART GILLASPY       CAREER SERVICE       620100       14,386         MELISSA EUBANKS       CAREER SERVICE       620100       13,200         MELISSA EUBANKS       DEPARTMENT CHAIR/PROFESSOR       610200       13,200         ART GILLASPY       CAREER SERVICE       620100       13,000         MELISSA EUBANKS       DEPARTMENT CHAIR/PROFESSOR       610200       61,986         ART GILLASPY       DEPARTMENT CHAIR/PROFESSOR       610200       61,986         DARSHON REED       DEPARTMENT CHAIR/PROFESSOR       610200       61,986         ART GILLASPY       DEPARTMENT CHAIR							
MARITZA DOMINGUEZ ANNEMIEKE CORBITT ANNEMIEKE CORBITT NATHAN MUSSO       CLINICAL INSTRUCTOR I CLINICAL INSTRUCTOR I CLINICAL INSTRUCTOR I       610300       79,591 77,502 7,500         PSYCHOLOGY/COUNSELING RIMBERLEY NEWMAN MELISSA EUBANKS       DEPARTMENT CHAIR/PROFESSOR ADMINISTRATIVE SPECIALIST II CAREER SERVICE       620100       61,986 620100       61,986 620100         KIMBERLEY NEWMAN MELISSA EUBANKS       CAREER SERVICE CAREER SERVICE       620100       61,986 620100       14,433,596         KIMBERLEY NEWMAN MELISSA EUBANKS       CAREER SERVICE CAREER SERVICE       620100       61,986 620100       14,436         ART GILLASPY MELISSA EUBANKS       DEPARTMENT CHAIR/PROFESSOR CAREER SERVICE       620100       1,000         ART GILLASPY MELISSA EUBANKS       CAREER SERVICE CAREER SERVICE       620100       1,000         ART GILLASPY MELISSA EUBANKS       DEPARTMENT CHAIR/PROFESSOR CAREER SERVICE       610200       61,986 610200       1,900         ART GILLASPY DARSHON REED       DEPARTMENT CHAIR/PROFESSOR CAREER SERVICE       610200       61,986 610200       1,9304         FKINTH SOBEL JOAN SIMON DANSIMON DANSIMON DANSIMON DANSIMON DANSIMON DANSIMON DEPORESSOR       610300       82,076 610300       82,076							
ANNEMIEKE CORBITT       CLINICAL INSTRUCTOR I       610300       79,558         NATHAN MUSSO       CLINICAL INSTRUCTOR I       610300       79,000         Total       1,473,596         ART GILLASPY       AAT GILASPY       ADMINISTRATIVE SPECIALIST III       620100       61,986         MELISSA EUBANKS       ADMINISTRATIVE SPECIALIST III       620100       31,200       31,200         MELISSA EUBANKS       CAREER SERVICE       620100       31,200       31,200         ART GILASPY       CAREER SERVICE       620100       116,638       19,804         DARSHON REED       CAREER SERVICE       610200       61,986       19,934         ART GILASPY       DEPARTMENT CHAIR/PROFESSOR       610300       82,076       116,638       19,934         DARSHON REED       PROFESSOR       610300       82,076       116,638       116,638       116,638 <t< th=""><th></th><th></th><th></th><th></th><th></th><th></th><th></th></t<>							
NATHAN MUSSO       CLINICAL INSTRUCTOR I       610300       77,520         PSYCHOLOGY/COUNSELING       Total       1,473,596         ART GILLASPY       DEPARTMENT CHAIR/PROFESSOR       620100       61,986         KIMBERLEY NEWMAN       ADMINISTRATIVE SPECIALIST III       620100       61,986         MELISSA EUBANKS       ADMINISTRATIVE SPECIALIST III       620100       11,000         MELISSA EUBANKS       CAREER SERVICE       620100       11,000         ART GILLASPY       CAREER SERVICE       620100       1,000         ART GILASPY       CAREER SERVICE       620120       1,000         ART GILASPY       DEPARTMENT CHAIR/PROFESSOR       610200       61,986         ART GILASPY       DEPARTMENT CHAIR/PROFESSOR       610200       61,986         ART GILASPY       DEPARTMENT CHAIR/PROFESSOR       610200       61,986         DARSHON REED       DEPARTMENT CHAIR/PROFESSOR       610200       61,986         ART GILASPY       DEPARTMENT CHAIR/PROFESSOR       610300       82,076         DARSHON REED       PROFESSOR       610300       82,076         JOAN SIMONN       PROFESSOR       610300       82,076         JOAN SIMON       PROFESSOR       610300       82,076         JOAN							
Interpret to the second secon							
PSYCHOLOGY/COUNSELING       ART GILLASPY       DEPARTMENT CHAIR/PROFESSOR       620100       61,986         ART GILLASPY       MEUSSA EUBANKS       ADMINISTRATIVE SPECIALIST III       620100       31,200         MEUSSA EUBANKS       ADMINISTRATIVE SPECIALIST III       620100       124,386         KIMBERLEY NEWMAN       CAREER SERVICE       620100       1000         MELISSA EUBANKS       CAREER SERVICE       620100       1000         MELISSA EUBANKS       CAREER SERVICE       620100       1,800         ART GILLASPY       DEPARTMENT CHAIR/PROFESSOR       610200       61,986         MELISSA EUBANKS       CAREER SERVICE       610200       54,652       109,304         FEMINA VARGHESE       PROFESSOR/ASSOCIATE DEAN       610200       54,652       109,304         FEMINA VARGHESE       PROFESSOR       610300       82,076       116,638       109,304         IOAN SIMON       PROFESSOR       610300       82,076       10300       82,076         IOAN SIMON       PROFESSOR       610300       82,076       10300       82,076         IOAN SIMON       PROFESSOR       610300       82,076       10300       82,076       10300       82,076							
PSYCHOLOGY/COUNSELING       ART GILLASPY       DEPARTMENT CHAIR/PROFESSOR       620100       61,986         ART GILLASPY       MEUSSA EUBANKS       ADMINISTRATIVE SPECIALIST III       620100       31,200         MEUSSA EUBANKS       ADMINISTRATIVE SPECIALIST III       620100       124,386         KIMBERLEY NEWMAN       CAREER SERVICE       620100       1000         MELISSA EUBANKS       CAREER SERVICE       620100       1000         MELISSA EUBANKS       CAREER SERVICE       620100       1,800         ART GILLASPY       DEPARTMENT CHAIR/PROFESSOR       610200       61,986         MELISSA EUBANKS       CAREER SERVICE       610200       54,652       109,304         FEMINA VARGHESE       PROFESSOR/ASSOCIATE DEAN       610200       54,652       109,304         FEMINA VARGHESE       PROFESSOR       610300       82,076       116,638       109,304         IOAN SIMON       PROFESSOR       610300       82,076       10300       82,076         IOAN SIMON       PROFESSOR       610300       82,076       10300       82,076         IOAN SIMON       PROFESSOR       610300       82,076       10300       82,076       10300       82,076							
ART GILLASPY       DEPARTMENT CHAIR/PROFESSOR       62010       61,986         KIMBERLEY NEWMAN       ADMINISTRATIVE SPECIALIST II       62010       31,200         MELISSA EUBANKS       ADMINISTRATIVE SPECIALIST II       62010       31,200         KIMBERLEY NEWMAN       ADMINISTRATIVE SPECIALIST II       62010       124,386         KIMBERLEY NEWMAN       CAREER SERVICE       620120       1,000         MELISSA EUBANKS       CAREER SERVICE       620120       1,000         ART GILLASPY       CAREER SERVICE       620120       1,000         MELISSA EUBANKS       DEPARTMENT CHAIR/PROFESSOR       610200       61,986         ART GILLASPY       DEPARTMENT CHAIR/PROFESSOR       610200       54,652       109,304         FEMINA VARGHESE       PROFESSOR/ASSOCIATE DEAN       610200       54,652       109,304         FEMINA VARGHESE       PROFESSOR       610300       82,076       116,638       10300       82,076         JOAN SIMON       PROFESSOR       610300       82,076       610300       82,076       610300       82,076       610300       82,076         SHAWN CHARLTON       PROFESSOR       610300       82,076       610300       82,076       610300       82,076       610300       82,076				Total		1,473,596	
KIMBERLEY NEWMAN MELISSA EUBANKSADMINISTRATIVE SPECIALIST II62010031,200ADMINISTRATIVE SPECIALIST II62010031,200KIMBERLEY NEWMAN MELISSA EUBANKSCAREER SERVICE CAREER SERVICE6201201,000MELISSA EUBANKSCAREER SERVICE CAREER SERVICE620120800ART GILLASPY DARSHON REEDDEPARTMENT CHAIR/PROFESSOR ASSOCIATE PROFESSOR/ASSOCIATE DEAN61020061,986FEMINA VARGHESE KENITH SOBELPROFESSOR PROFESSOR61030082,076JOAN SIMON JOAN SIMON SHAWN CHARLTONPROFESSOR PROFESSOR61030082,076SHAWN CHARLTONPROFESSOR PROFESSOR61030082,076							
MELISSA EUBANKSADMINISTRATIVE SPECIALIST II6201031,200KIMBERLEY NEWMAN MELISSA EUBANKSCAREER SERVICE6001201,000MELISSA EUBANKSCAREER SERVICE620120800ART GILLASPY DARSHON REEDDEPARTMENT CHAIR/PROFESSOR ASSOCIATE PROFESSOR/ASSOCIATE DEAN61020061,986FEMINA VARGHESE KENITH SOBEL JOAN SIMON SHAWN CHARLTONPROFESSOR PROFESSOR61030082,076FANNON CHARLTONPROFESSOR PROFESSOR61030082,076SHAWN CHARLTONPROFESSOR PROFESSOR61030082,076						,	
KIMBERLEY NEWMAN MELISSA EUBANKSCAREER SERVICE CAREER SERVICE620120 A800 1,8001,000 8000 1,800ART GILLASPY DARSHON REEDDEPARTMENT CHAIR/PROFESSOR ASSOCIATE PROFESSOR/ASSOCIATE DEAN610200 54,652 116,63861,986 1,800FEMINA VARGHESE KENITH SOBEL JOAN SIMON SHAWN CHARLTONPROFESSOR PROFESSOR PROFESSOR610300 82,076 610300 82,076							
KIMBERLEY NEWMAN MELISSA EUBANKSCAREER SERVICE6201201,000 800ART GILLASPY DARSHON REEDDEPARTMENT CHAIR/PROFESSOR ASSOCIATE PROFESSOR/ASSOCIATE DEAN61020061,986 54,652109,304FEMINA VARGHESE KENITH SOBEL JOAN SIMON SHAWN CHARLTONPROFESSOR PROFESSOR61030082,076 61030082,076 61030082,076 610300					020100		
MELISSA EUBANKSCARER SERVICE620120800ART GILLASPY DARSHON REEDDEPARTMENT CHAIR/PROFESSOR ASSOCIATE PROFESSOR/ASSOCIATE DEAN61020061,986FEMINA VARGHESE KENITH SOBEL JOAN SIMON SHAWN CHARLTONPROFESSOR PROFESSOR61030082,076FEMINA VARGHOSE KENITH SOBEL JOAN SIMON SHAWN CHARLTONPROFESSOR PROFESSOR61030082,076FEMINA VARGHOSE KENITH SOBEL JOAN SIMON SHAWN CHARLTONPROFESSOR PROFESSOR61030082,076FEMINA VARGHOSE KENITH SOBEL JOAN SIMON SHAWN CHARLTONPROFESSOR PROFESSOR61030082,076						,	
ART GILLASPY DEPARTMENT CHAIR/PROFESSOR 610200 61,986 DARSHON REED ASSOCIATE PROFESSOR/ASSOCIATE DEAN 610200 54,652 116,638 FEMINA VARGHESE PROFESSOR PROFESSOR/ASSOCIATE DEAN 610300 82,076 KENITH SOBEL PROFESSOR 610300 82,076 JOAN SIMON PROFESSOR 610300 82,076 SHAWN CHARLTON PROFESSOR 610300 82,076		KIMBERLEY NEWMAN	CAREER SERVICE		620120	1,000	
ART GILLASPY DARSHON REEDDEPARTMENT CHAIR/PROFESSOR61020061,986ASSOCIATE PROFESSOR/ASSOCIATE DEAN61020054,652109,304FEMINA VARGHESE KENITH SOBEL JOAN SIMONPROFESSORPROFESSOR61030082,076SHAWN CHARLTONPROFESSOR61030082,07661030082,076		MELISSA EUBANKS	CAREER SERVICE		620120		
DARSHON REEDASSOCIATE PROFESSOR/ASSOCIATE DEAN6102054,652109,304FEMINA VARGHESEPROFESSOR116,638116,638116,638KENITH SOBELPROFESSOR61030082,076JOAN SIMONPROFESSOR61030082,076SHAWN CHARLTONPROFESSOR61030082,076						1,800	
DARSHON REEDASSOCIATE PROFESSOR/ASSOCIATE DEAN6102054,652109,304FEMINA VARGHESEPROFESSOR116,638116,638116,638KENITH SOBELPROFESSOR61030082,076JOAN SIMONPROFESSOR61030082,076SHAWN CHARLTONPROFESSOR61030082,076		ART GILLASPY	DEPARTMENT CHAIR/PROFESSOR		610200	61 986	
FEMINA VARGHESEPROFESSOR116,638KENITH SOBELPROFESSOR61030082,076JOAN SIMONPROFESSOR61030082,076SHAWN CHARLTONPROFESSOR61030082,076							109 304
FEMINA VARGHESEPROFESSOR61030082,076KENITH SOBELPROFESSOR61030082,076JOAN SIMONPROFESSOR61030082,076SHAWN CHARLTONPROFESSOR61030082,076					-10200 -		
KENITH SOBEL         PROFESSOR         610300         82,076           JOAN SIMON         PROFESSOR         610300         82,076           SHAWN CHARLTON         PROFESSOR         610300         82,076						-,	
JOAN SIMON         PROFESSOR         610300         82,076           SHAWN CHARLTON         PROFESSOR         610300         82,076		FEMINA VARGHESE	PROFESSOR		610300	82,076	
SHAWN CHARLTON PROFESSOR 610300 82,076							
,							
ELSON BIHM PROFESSOR 610300 82,076							
		ELSON BIHM	PROFESSOR		610300	82,076	

& PROVOST       SEUNGYEON LEE       ASSOCIATE PROFESSOR       610300       64,733         MARC SESTIR       ASSOCIATE PROFESSOR       610300       65,399         VACANT       ASSISTANT PROFESSOR       610300       60,000         DAVID MOSHER       ASSISTANT PROFESSOR       610300       60,343         MARC SESTIR       ASSISTANT PROFESSOR       610300       60,343         DAVID MOSHER       ASSISTANT PROFESSOR       610300       61,320         AARON MCLAUGHLIN       ASSISTANT PROFESSOR       610300       61,200         YESEUL NAM       ASSISTANT PROFESSOR       610300       58,893         AARON MCLAUGHLIN       ASSISTANT PROFESSOR       610300       58,366         JAMES WAGES       ASSISTANT PROFESSOR       610300       59,337         DEANNA RUMBLE       ASSISTANT PROFESSOR       610300       59,333         DEANNA RUMBLE       ASSISTANT PROFESSOR       610300       59,333         VINCENT MEDINA       ASSISTANT PROFESSOR       610300       59,333<	
VACANT       ASSISTANT PROFESSOR       60,000         VACANT       ASSISTANT PROFESSOR       60,000         DAVID MOSHER       ASSISTANT PROFESSOR       60,000         MOLLIE PRICE-BLACKSHEAR       ASSISTANT PROFESSOR       60,300         AARON MCLAUGHLIN       ASSISTANT PROFESSOR       60,300         YESEUL NAM       ASSISTANT PROFESSOR       60,300         JAMES WAGES       ASSISTANT PROFESSOR       60,300         JAMES WAGES       ASSISTANT PROFESSOR       60,300         DEANNA RUMBLE       ASSISTANT PROFESSOR       60,300         DEANNA RUMBLE       ASSISTANT PROFESSOR       60,300         VINCENT MEDINA	
VACANTASSISTANT PROFESSOR61030060,000DAVID MOSHERASSISTANT PROFESSOR61030060,343MOLLIE PRICE-BLACKSHEARASSISTANT PROFESSOR61030058,993AARON MCLAUGHLINASSISTANT PROFESSOR61030058,897JAMES WAGESASSISTANT PROFESSOR61030058,897JAMES WAGESASSISTANT PROFESSOR61030058,366ANNA PARKASSISTANT PROFESSOR61030059,037DEANNA RUMBLEASSISTANT PROFESSOR61030059,237VINCENT MEDINAASSISTANT PROFESSOR61030059,533VINCENT MEDINAASSISTANT PROFESSOR61030059,337SHANNON RIEDMUELLERCLINICAL INSTRUCTOR II61030059,303VACANT MEDINACLINICAL INSTRUCTOR II61030050,113VINCE CHARLTONCLINICAL INSTRUCTOR II1,375,360	
DAVID MOSHER       ASSISTANT PROFESSOR       610300       60,343         MOLLIE PRICE-BLACKSHEAR       ASSISTANT PROFESSOR       610300       58,993         AARON MCLAUGHLIN       ASSISTANT PROFESSOR       610300       61,200         YESEUL NAM       ASSISTANT PROFESSOR       610300       58,897         JAMES WAGES       ASSISTANT PROFESSOR       610300       58,366         ANNA PARK       ASSISTANT PROFESSOR       610300       59,037         DEANNA RUMBLE       ASSISTANT PROFESSOR       610300       59,037         CHRISTINA JEFFREY       ASSISTANT PROFESSOR       610300       59,333         VINCENT MEDINA       ASSISTANT PROFESSOR       610300       59,303         SHANNON RIEDMUELLER       CLINICAL INSTRUCTOR II       610300       59,303         VEDA CHARLTON       CLINICAL INSTRUCTOR II       610300       50,113	
MOLLILE PRICE-BLACKSHEARASSISTANT PROFESSOR61030058,993AARON MCLAUGHLINASSISTANT PROFESSOR61030061,200YESEUL NAMASSISTANT PROFESSOR61030058,897JAMES WAGESASSISTANT PROFESSOR61030058,036ANNA PARKASSISTANT PROFESSOR61030059,037DEANNA RUMBLEASSISTANT PROFESSOR61030059,427CHRISTINA JEFFREYASSISTANT PROFESSOR61030059,533VINCENT MEDINAASSISTANT PROFESSOR61030059,303SHANNON RIEDMUELLERCLINICAL INSTRUCTOR II61030049,606VEDA CHARLTONCLINICAL INSTRUCTOR II1,375,360	
AARON MCLAUGHLINASSISTANT PROFESSOR61030061,200YESEUL NAMASSISTANT PROFESSOR61030058,897JAMES WAGESASSISTANT PROFESSOR61030058,366ANNA PARKASSISTANT PROFESSOR61030059,037DEANNA RUMBLEASSISTANT PROFESSOR61030059,427CHRISTINA JEFFREYASSISTANT PROFESSOR61030059,533VINCENT MEDINAASSISTANT PROFESSOR61030059,533SHANNON RIEDMUELLERCLINICAL INSTRUCTOR II61030049,606VEDA CHARLTONCLINICAL INSTRUCTOR II61030050,113I,375,360	
YESEUL NAMASSISTANT PROFESSOR61030058,897JAMES WAGESASSISTANT PROFESSOR61030058,366ANNA PARKASSISTANT PROFESSOR61030059,037DEANNA RUMBLEASSISTANT PROFESSOR61030059,427CHRISTINA JEFFREYASSISTANT PROFESSOR61030059,533VINCENT MEDINAASSISTANT PROFESSOR61030059,533SHANNON RIEDMUELLERCLINICAL INSTRUCTOR II61030049,606VEDA CHARLTONCLINICAL INSTRUCTOR II61030050,1131,375,360	
JAMES WAGESASSISTANT PROFESSOR61030058,366ANNA PARKASSISTANT PROFESSOR61030059,037DEANNA RUMBLEASSISTANT PROFESSOR61030059,427CHRISTINA JEFFREYASSISTANT PROFESSOR61030059,533VINCENT MEDINAASSISTANT PROFESSOR61030059,303SHANNON RIEDMUELLERCLINICAL INSTRUCTOR II61030049,606VEDA CHARLTONCLINICAL INSTRUCTOR II61030050,113	
ANNA PARKASSISTANT PROFESSOR61030059,037DEANNA RUMBLEASSISTANT PROFESSOR61030059,427CHRISTINA JEFFREYASSISTANT PROFESSOR61030059,533VINCENT MEDINAASSISTANT PROFESSOR61030059,303SHANNON RIEDMUELLERCLINICAL INSTRUCTOR II61030049,606VEDA CHARLTONCLINICAL INSTRUCTOR II61030050,1131,375,360	
DEANNA RUMBLEASSISTANT PROFESSOR61030059,427CHRISTINA JEFFREYASSISTANT PROFESSOR61030059,533VINCENT MEDINAASSISTANT PROFESSOR61030059,303SHANNON RIEDMUELLERCLINICAL INSTRUCTOR II61030049,606VEDA CHARLTONCLINICAL INSTRUCTOR II61030050,1131,375,360	
CHRISTINA JEFFREYASSISTANT PROFESSOR61030059,533VINCENT MEDINAASSISTANT PROFESSOR61030059,303SHANNON RIEDMUELLERCLINICAL INSTRUCTOR II61030049,606VEDA CHARLTONCLINICAL INSTRUCTOR II61030050,1131,375,360	
VINCENT MEDINAASSISTANT PROFESSOR61030059,303SHANNON RIEDMUELLERCLINICAL INSTRUCTOR II61030049,606VEDA CHARLTONCLINICAL INSTRUCTOR II61030050,1131,375,360	
SHANNON RIEDMUELLERCLINICAL INSTRUCTOR II61030049,606VEDA CHARLTONCLINICAL INSTRUCTOR II61030050,1131,375,360	
VEDA CHARLTON         CLINICAL INSTRUCTOR II         610300         50,113           1,375,360	
1,375,360	
<b>Total</b> 1,618,184	
DEPARTMENT OF COMMUNICATION SCIENCE & DISORDERS	
BRENT GREGG DEPARTMENT CHAIR/PROFESSOR 620100 58,824	
PATRICIA PUCKETT ADMINISTRATIVE SPECIALIST III 620100 31,200	
AMANDA REHM ADMINISTRATIVE SPECIALIST II 620100 31,200	
121,224	
BRENT GREGG DEPARTMENT CHAIR/PROFESSOR 610200 58,824	
CANDICE ROBINSON CSD CLINICAL DIRECTOR/CLINICAL INSTRUCTOR II 610200 92,007	
150,831	
VACANT PROFESSOR 610300 75,000	
SUNJUNG THAO ASSOCIATE PROFESSOR 610300 74,605	
TOWINO PARAMBY ASSOCIATE PROFESSOR 610300 71,777	
VACANT ASSISTANT PROFESSOR 610300 70,000	
SANDRA KEMPER ASSISTANT PROFESSOR 610300 71,788	
VACANT ASSISTANT PROFESSOR 610300 71,400	
JENNIFER SIMPSON CLINICAL INSTRUCTOR I 610300 68,979	
ANNE OSWALT CLINICAL INSTRUCTOR II 610300 64,505	
LAUREN ROGERS CLINICAL INSTRUCTOR I 610300 64,505	
RICHELLE WEESE CLINICAL INSTRUCTOR II 610300 70,793	
703.352	
103.02	
Total 975,407	
MILITARY SCIENCE	
MARILYN UNDERWOOD ADMINISTRATIVE SPECIALIST III 620100 31,200	
<b>Total</b> 31,200	
iutal 31,200	
DEAN/SCIENCE & ENGINEERING	
STEPHEN ADDISON ACADEMIC DEAN/PROFESSOR 620100 178,749	
KARI NAYLORASSOCIATE DEAN/PROFESSOR62010059,290118,580UKATURD ZUMARDNANICOMPANYCOMPANY20,00024,00024,000	
HEATHER ZIMMERMAN SENIOR DIRECTOR OF DEVELOPMENT 620100 36,400 74,285	
RICHARD CLARK INFORMATION SYSTEMS ANALYST 620100 59,160	
HEATHER CHAPMAN     FISCAL SUPPORT ANALYST     62010     34,902	
TRECI BUCHANAN ADMINISTRATIVE SPECIALIST II 62010 31,200	
399,701	

EXECUTIVE VP	HEATHER CHAPMAN	CAREER SERVICE	ACCT CODE 620120	DEPT SALARY 1,000	TOTAL SALARY
& PROVOST		MATH & SCIENCE EDUCATION STIPEND	620115	12,503	
		Total		413,204	
	BIOLOGY				
	BRENT HILL	DEPARTMENT CHAIR/PROFESSOR	620100	58,258	
	KATHERINE SMILEY	ADMINISTRATIVE SPECIALIST III	620100	34,451	
	JABIN MILLER	LABORATORY COORDINATOR	620100	38,485	
	VACANT	LABORATORY COORDINATOR	620100	36,990	
	WILLIAM STEPHAN	ADMINISTRATIVE SPECIALIST III	620100	31,200	
				199,384	
			620120	1 000	
	KATHERINE SMILEY JABIN MILLER	CAREER SERVICE CAREER SERVICE	620120 620120	1,000 800	
	JADIN WILLER		020120	1,800	
	KARI NAYLOR	ASSOCIATE PROFESSOR/INTERIM ASSOCIATE DEAN	610200	59,290	118,580
	BRENT HILL	DEPARTMENT CHAIR/PROFESSOR	610200	58,257	
	GIANETTA ADAMS	ENVIRONMENTAL SCIENCE PROGRAM DIRECTOR	610200	95,509	
				213,056	
	WILLIAM CASH	PROFESSOR	610300	91,580	
	STEVEN RUNGE	PROFESSOR	610300	138,306	
	DAVID DUSSOURD	PROFESSOR	610300	22,341	
	JEFFREY PADBERG	PROFESSOR	610300	72,263	
	STEVEN ADAMS	PROFESSOR	610300	75,745	
	TAMARA HASELKORN	ASSOCIATE PROFESSOR	610300	66,385	
	ARIJIT MUKHERJEE	PROFESSOR	610300	74,207	
	MATTHEW GIFFORD	PROFESSOR	610300	72,858	
	MARY MCDONALD	ASSOCIATE PROFESSOR	610300	72,758	
	VACANT	ASSOCIATE PROFESSOR	610300	65,000	
		ASSOCIATE PROFESSOR	610300	70,824	
	MELINDA FARRIS RICHARD NOYES	ASSOCIATE PROFESSOR	610300 610300	66,061	
	BENJAMIN ROWLEY	ASSOCIATE PROFESSOR ASSOCIATE PROFESSOR	610300	66,082 65,912	
	OPEYEMI ADEDOJA	ASSOCIATE PROFESSOR	610300	63,672	
	MICHAEL YODER	ASSISTANT PROFESSOR	610300	64,945	
	HALVOR HALVORSON	ASSISTANT PROFESSOR	610300	63,864	
	BENJAMIN WAGGONER	ASSISTANT PROFESSOR	610300	64,087	
	VACANT	ASSISTANT PROFESSOR	610300	63,500	
	LAURIE WARREN	SENIOR LECTURER	610300	57,478	
	KRISTINE HICKS	SENIOR LECTURER	610300	65,281	
	KRISTA PEPPERS	SENIOR LECTURER	610300	64,780	
	MICHAEL MARTIN	SENIOR LECTURER	610300	65,240	
	ROGER WAINWRIGHT	LECTURER II	610300	54,398	
	KYLE HURLEY	LECTURER I (10 MO)	610300	55,896	
	DANE HUDSON	LECTURER I	610300	50,938	
	AMANDA SMITH	LECTURER I	610300	60,180	
	SAMUEL HOGGARD	LECTURER I	610300	47,940	
	VACANT	LECTURER I	610300	52,123	
	COLEMAN LITTLE	LECTURER I	610300	48,709	
				1,963,353	

**Total** 2,377,593

			ACCT CODE	DEPT SALARY	TOTAL SALARY
EXECUTIVE VP	CHEMISTRY & BIOCHEMISTRY				
& PROVOST	KRISTIN DOOLEY	DEPARTMENT CHAIR/PROFESSOR	620100	47,755	
	JAMIE FREEMAN	CHEMICAL HYGIENE OFFICER/LECTURER	620100	62,781	
	REBECCA RODRIGUEZ-PALACIO		620100	38,203	
	SHERRY PURDY	ADMINISTRATIVE SPECIALIST II	620100	31,200	
				179,939	
	KRISTIN DOOLEY	DEPARTMENT CHAIR/PROFESSOR	610200	47,754	
	WILLIAM TAYLOR	PROFESSOR	610300	87,618	
	MELISSA KELLEY	PROFESSOR	610300	75,706	
	PATRICK DESROCHERS	PROFESSOR	610300	84,224	
	RICHARD TARKKA	PROFESSOR	610300	79,214	
	ROBERT MAULDIN	PROFESSOR	610300	88,777	
	LORI ISOM	PROFESSOR	610300	79,657	
	LEI YANG	PROFESSOR	610300	71,465	
	KENNETH CARTER	ASSOCIATE PROFESSOR	610300	67,436	
	VICTORIA DUNLAP	ASSOCIATE PROFESSOR	610300	65,123	
	GREGORY NAUMIEC	ASSOCIATE PROFESSOR	610300	64,880	
	JUSTIN SINGLETON	ASSISTANT PROFESSOR	610300	61,200	
	AHMAD QAMAR	ASSISTANT PROFESSOR	610300	64,945	
	SANOJ RAJ	ASSISTANT PROFESSOR	610300	61,200	
	MARSHA MASSEY	ASSOCIATE PROFESSOR	610300	65,302	
	FAITH YARBERRY	SENIOR LECTURER	610300	58,874	
	JULIE EBERLE	LECTURER I	610300	49,791	
				1,125,412	
			Total	1,353,105	
	COMPUTER SCIENCE & ENGINEERING				
	MEHEMMED CELEBI	DEPARTMENT CHAIR/PROFESSOR	620100	70,464	
	DIANA WATKINS	ADMINISTRATIVE SPECIALIST III	620100	32,842	
				103,306	
	DIANA WATKINS	CAREER SERVICE	620120	1,500	
	MEHEMMED CELEBI	DEPARTMENT CHAIR/PROFESSOR	610200	70,463	
	VAMSI PARUCHURI	PROFESSOR	610300	98,702	
	CHENYI HU	PROFESSOR	610300	128,706	
	VACANT	ASSISTANT PROFESSOR	610300	85,000	
	YU SUN	PROFESSOR	610300	103,065	
	VACANT	PROFESSOR	610300	85,000	
	ENES ERDIN	ASSISTANT PROFESSOR	610300	81,183	
	MD SHARIF ULLAH	ASSISTANT PROFESSOR	610300	79,591	
	VACANT	ASSISTANT PROFESSOR	610300	85,000	
	VACANT	ASSISTANT PROFESSOR	610300	85,000	
	ZACHARY STINE	ASSISTANT PROFESSOR	610300	81,713	
	MARK SMITH	SENIOR LECTURER	610300	66,282	
	JONATHAN BAARSCH	LECTURER I	610300	61,384	
	PATRICIA TALLEY	LECTURER I	610300	54,121	
	JACOB CORKRAN	LECTURER I/SYSTEMS ADMINISTRATOR	610300	75,949	
				1,170,696	
			Total	1,345,965	

			ACCT CODE	DEPT SALARY	TOTAL SALARY
EXECUTIVE VP	MATHEMATICS				
& PROVOST	LOI BOOHER	DEPARTMENT CHAIR/ASSOCIATE PROFESSOR	620100	48,195	
	ANNA SUAREZ	ADMINISTRATIVE SPECIALIST III	620100	31,200	
	CARLEY BOLING	ADMINISTRATIVE SPECIALIST III	620100	31,200	
				110,595	
	LOI BOOHER	DEPARTMENT CHAIR/ASSOCIATE PROFESSOR	610200	48,195	
	DANIEL ARRIGO	PROFESSOR	610300	87,504	
	WEIJIU LIU	PROFESSOR	610300	75,104	
	JASON MARTIN	ASSOCIATE PROFESSOR	610300	76,359	
	FRED HICKLING	ASSOCIATE PROFESSOR	610300	70,891	
	LONG LE	ASSOCIATE PROFESSOR	610300	66,721	
	JAMES FETTERLY	ASSOCIATE PROFESSOR	610300	68,844	
	NESRIN SAHIN	ASSOCIATE PROFESSOR	610300	65,365	
	TODD ABEL	ASSOCIATE PROFESSOR/STEM INSTITUTE CO-DIRECTOR (10.5 MO)	610300	79,415	
	YINLIN DONG	ASSOCIATE PROFESSOR	610300	64,291	
	JANET NAKARMI	ASSOCIATE PROFESSOR	610300	64,279	
	SHARIF MAHMOOD	ASSOCIATE PROFESSOR	610300	69,675	
	VACANT	ASSISTANT PROFESSOR	610300	60,500	
	SEYEDEH AZIN SANJARI PIRMAHALEH	ASSISTANT PROFESSOR	610300	59,670	
	VACANT	ASSISTANT PROFESSOR	610300	60,500	
	VACANT	ASSISTANT PROFESSOR	610300	60,500	
	GARTH JOHNSON	LECTURER II	610300	46,920	
	TRAVIS CHISM	LECTURER I	610300	46,920	
	HALEY HURLEY	LECTURER I	610300	46,920	
				1,170,378	
		Т	otal	1,329,168	
	PHYSICS, ASTRONOMY, & ENGINEERING				
	CARL FREDERICKSON	DEPARTMENT CHAIR/PROFESSOR	620100	58,313	
	ROBIN GARIBAY	ADMINISTRATIVE SPECIALIST III	620100	31,200	
	ALLAN ROISEN	INSTRUMENTATION TECHNICIAN	620100	38,485	
				127,998	
	ALLAN ROISEN	CAREER SERVICE	620120	1,500	
				,	
	CARL FREDERICKSON	DEPARTMENT CHAIR/PROFESSOR	610200	58,312	
	DEBRA BURRIS	PROFESSOR	610300	79,030	
	VACANT	PROFESSOR	610300	81,826	
	WILLIAM SLATON	PROFESSOR/PHYSICS ENGINEERING COORDINATOR	610300	103,859	
	ANDREW MASON	PROFESSOR	610300	73,196	
	SCOTT AUSTIN	ASSOCIATE PROFESSOR	610300	69,521	
	AZIDA WALKER	ASSOCIATE PROFESSOR/STEM INSTITUTE CO-DIRECTOR (10.5 MO)	610300	77,174	
	BALRAJ MENON	ASSOCIATE PROFESSOR	610300	68,431	
	JEREMY LUSK	ASSISTANT PROFESSOR	610300	62,781	
	LIN ZHANG	ASSISTANT PROFESSOR	610300	79,591	
	XIAOWEI CHEN	ASSISTANT PROFESSOR	610300	79,050	
	NANCY GETSON	SENIOR LECTURER	610300	63,090	
				837,549	

Total

1,025,359

43

EXECUTIVE VP	RADIATION SAFETY EQUIPMENT			ACCT CODE	DEPT SALARY	TOTAL SALARY
& PROVOST		RADIATION SAFETY OFFICER		620115	3,980	
			Total		3,980	
	GEOGRAPHY					
	STEPHEN O'CONNELL	DEPARTMENT CHAIR/ASSOCIATE PROFESSOR		620100	48,103	
	AMY ADAMS	ADMINISTRATIVE SPECIALIST II		620100	31,200	
					79,303	
	STEPHEN O'CONNELL	DEPARTMENT CHAIR/ASSOCIATE PROFESSOR		610200	48,103	
	WILLIAM FLATLEY	ASSOCIATE PROFESSOR		610300	65,832	
	BROOKS PEARSON	PROFESSOR		610300	79,226	
	MATTHEW CONNOLLY	ASSOCIATE PROFESSOR		610300	67,647	
	LING ZHANG	ASSOCIATE PROFESSOR		610300	66,395	
	VACANT	ASSISTANT PROFESSOR		610300	60,000	
					339,100	
			Total		466,506	
	AR CODING ACADEMY					
	MARY WISH	DIRECTOR OF AR CODING ACADEMY		620100	97,419	
	KAITLYN SULLIVAN	TECHNICAL PROGRAM SPECIALIST		620100	43,697	
	DEE SHEPHERD	STUDENT EXPERIENCE COORDINATOR		620100	35,374	
	LESLIE COGER	FISCAL SUPPORT & OFFICE MANAGER		620100	35,199	
					211,689	
			Total		211,689	
	DEAN/ARTS, HUMANITIES, & SOCIAL SCIENCES					
	THOMAS WILLIAMS	ACADEMIC DEAN/PROFESSOR		620100	171,024	
	LESLIE ROSE	ASSOCIATE DEAN/PROFESSOR		620100	47,600	95,199
	GAYLE SEYMOUR AMY PATTERSON	ASSOCIATE DEAN/PROFESSOR SENIOR DIRECTOR OF DEVELOPMEMT		620100 620100	59,534 24,762	119,068 72,828
	SARAH BRACKETT	ADMINISTRATIVE SPECIALIST III		620100	31,200	72,020
	ELIZABETH TAYLOR-MCMULLEN	ADMINISTRATIVE SUPPORT SUPERVISOR		620100	42,295	
					376,415	
			Total		376,415	
					,	
	DEPARTMENT OF ART & DESIGN			c		
	BRYAN MASSEY VACANT	DEPARTMENT CHAIR/PROFESSOR		620100	56,828 43,244	
	JASON HUSELTON	DIRECTOR BAUM GALLERY/LECTURER I COMPUTER OPERATIONS COORDINATOR		620100 620100	43,244 68,979	
	NAKEYA PALMER	HE INST PROGRAM COORDINATOR		620100	37,142	
	ROBBY BURTON	HE INST PROGRAM COORDINATOR		620100	39,744	
	TRISHA CLARK	ADMINISTRATIVE SPECIALIST III		620100	31,200	
					277,137	
	BRYAN MASSEY	DEPARTMENT CHAIR/PROFESSOR		610200	56,828	
	GAYLE SEYMOUR	PROFESSOR/ASSOCIATE DEAN		610200	59,534	119,068
	WILLIAM MEADOR	PROFESSOR		610200	89,016	
					205,378	

				ACCT CODE	DEPT SALARY	TOTAL SALARY
EXECUTIVE VP & PROVOST	ROBBY BURTON	CAREER SERVICE		620120	1,200	
	VACANT	PROFESSOR		610300	58,000	
	DONNA PINCKLEY	PROFESSOR		610300	74,248	
	JENNIFER ROSPERT	ASSOCIATE PROFESSOR		610300	63,341	
	SANDRA LUCKETT	ASSOCIATE PROFESSOR		610300	62,660	
	JESSIE HORNBROOK	ASSOCIATE PROFESSOR		610300	62,337	
	ELIZABETH SMITH	ASSOCIATE PROFESSOR		610300	67,091	
	VACANT	ASSOCIATE PROFESSOR		610300	57,500	
	RAY OGAR	ASSOCIATE PROFESSOR		610300	63,827	
	HOLLY LAWS	ASSOCIATE PROFESSOR		610300	63,366	
	MICHELLE GOCKE WYRE	CLINICAL INSTRUCTOR I/DIRECTOR OF INTERIOR DESIGN		610300	86,700	
	SAADIA LAWTON	ASSISTANT PROFESSOR		610300	56,182	
	LESLIE MACKLIN RICE	ASSISTANT PROFESSOR/FOUNDATIONS COORDINATOR		610300	56,244	
	JENNIFER WHITEHEAD	CLINICAL INSTRUCTOR I		610300	60,235	
	VACANT	CLINICAL INSTRUCTOR		610300	53,060	
	VACANT	LECTURER I/DIRECTOR BAUM GALLERY		610300	14,415	
					899,206	
			Total		1,382,921	
	FILM, THEATRE, & CREATIVE WRITING					
	SHAUNA MEADOR	DEPARTMENT CHAIR/ASSOCIATE PROFESSOR		620100	49,792	
	MATTHEW ROGERS	PROJECT/PROGRAM SPECIALIST		620100	37,877	
	JOSHUA GIBBY	THEATRE BUSINESS MANAGER		620100	40,131	
	KEAGAN STYES	COSTUME SHOP MANAGER/LECTURER I		620100	23,460	
	AUSTIN ASCHBRENNER	TECHNICAL DIRECTOR/PRODUCTION MANAGER/LECTURER I		620100	28,122	
	DONNA HUBBARD	OFFICE MANAGER		620100	31,200	
					210,582	
	SHAUNA MEADOR	DEPARTMENT CHAIR/ASSOCIATE PROFESSOR		610200	49,792	
	KEAGAN STYES	COSTUME SHOP MANAGER/LECTURER I		610200	23,460	
	AUSTIN ASCHBRENNER	TECHNICAL DIRECTOR/PRODUCTION MANAGER/LECTURER I		610200	<u>28,122</u> 101,374	
	BRUCE HUTCHINSON	PROFESSOR		610300	77 710	
	STEPHANIE VANDERSLICE	PROFESSOR PROFESSOR		610300 610300	77,710 78,097	
	CHRISTOPHER FRITZGES	PROFESSOR		610300	69,019	
	JENNIFER CASE	ASSOCIATE PROFESSOR		610300	64,482	
	SANDRA LONGHORN	ASSOCIATE PROFESSOR		610300	64,509	
	KEITH CORSON	ASSOCIATE PROFESSOR		610300	62,105	
	THAIS MILLER	ASSISTANT PROFESSOR		610300	57,120	
	LAUREN CARLTON	ASSISTANT PROFESSOR		610300	57,120	
	ANDRE BRANDAO DE CASTRO	ASSISTANT PROFESSOR		610300	57,120	
	KATHERINE CLARK	ASSISTANT PROFESSOR		610300	57,120	
	KYUSIK GAM	ASSISTANT PROFESSOR		610300	57,222	
	MARK THIEDEMAN	ASSISTANT PROFESSOR		610300	57,222	
	EMILY RAILSBACK	ASSISTANT PROFESSOR		610300	56,244	
	CHRIS CHURCHILL	ASSISTANT PROFESSOR		610300	57,369	
	SHELLY CONNER	ASSOCIATE PROFESSOR		610300	58,743	
	CARL OLDS	SENIOR LECTURER		610300	50,857	
	CASEY FLOYD	LECTURER I		610300	47,754	
					1,029,813	
			Total		1,341,769	

			ACCT CODE	DEPT SALARY	TOTAL SALARY
EXECUTIVE VP & PROVOST	CHANNEL 6 JOHN WALLS	CHANNEL 6 DIRECTOR	620100	43,860	
	JOHN WALLS	CAREER SERVICE	620120	1,000	
		Total		44,860	
	MUSIC				
	STEPHEN PLATE	DEPARTMENT CHAIR/PROFESSOR	620100	59,534	
	VACANT	FISCAL SUPPORT ANALYST	620100	31,663	
	COLE CAVANAH	ADMINISTRATIVE SPECIALIST III	620100	<u>31,200</u> 122,397	
			640200	50 504	
	STEPHEN PLATE LESLIE ROSE	DEPARTMENT CHAIR/PROFESSOR PROFESSOR/ASSOCIATE DEAN	610200 610200	59,534 47,599	95,199
	LESLIE ROSE	PROFESSOR/ASSOCIATE DEAN	610200	47,599	95,199
				107,155	
	ROBERT HOLDEN	PROFESSOR	610300	70,550	
	LINDA HSU	PROFESSOR	610300	70,075	
	VACANT	PROFESSOR	610300	70,000	
	KELLY JOHNSON	PROFESSOR	610300	70,045	
	PAUL DICKINSON	PROFESSOR	610300	73,067	
	LORRAINE DUSO-KITTS	PROFESSOR	610300	70,045	
	STEPHEN FELDMAN	PROFESSOR	610300	70,045	
	BLAKE TYSON	PROFESSOR	610300	71,952	
	ISRAEL GETZOV BRENT SHIRES	PROFESSOR ASSOCIATE PROFESSOR	610300 610300	70,045 59,031	
	STEFANIE DICKINSON	ASSOCIATE PROFESSOR	610300	59,031	
	GAIL ROBERTSON	ASSOCIATE PROFESSOR	610300	59,813	
	VACANT	ASSOCIATE PROFESSOR	610300	55,000	
	MATTHEW TAYLOR	ASSOCIATE PROFESSOR	610300	58,907	
	VACANT	ASSOCIATE PROFESSOR	610300	57,469	
	VACANT	ASSOCIATE PROFESSOR	610300	83,232	
	BENJAMIN THORBURN	ASSOCIATE PROFESSOR	610300	57,222	
	CHRISTA KUEBEL	ASSOCIATE PROFESSOR	610300	58,824	
	PAUL MAYHEW	ASSISTANT PROFESSOR	610300	56,244	
	NAVE GRAHAM	ASSISTANT PROFESSOR	610300	57,222	
	VACANT	ASSISTANT PROFESSOR	610300	58,000	
		ASSISTANT PROFESSOR	610300	59,546 56,244	
	JOANA RUSCHE FRANK EYCHANER	ASSISTANT PROFESSOR ASSISTANT PROFESSOR/DIRECTOR OF CHORAL ACTIVITIES	610300 610300	56,244	
	DEREK STOUGHTON	ASSISTANT PROFESSOR	610300	63,464	
	CHRISTINE FRANKLIN	SENIOR LECTURER	610300	51,322	
	KAZUO MURAKAMI	LECTURER II	610300	52,754	
	GREGORY CHURCH	LECTURER I	610300	47,754	
	TERRIE SHIRES	LECTURER I	610300	46,920	
	CARRIE MARTENS	LECTURER II	610300	47,971	
				1,840,974	
		Total		2,070,504	
	SCHOOL OF COMMUNICATION				
	DONNA STEPHENS	DIRECTOR/ASSOCIATE PROFESSOR	620100	51,415	
	VACANT	SOCIAL MEDIA CONTENT MANAGER/ADMINISTRATIVE SPECIALIST II	620100	31,200	
	BRENDA HERRING	ADMINISTRATIVE ANALYST	620100	33,193	
				115,808	

	1
-	υ

			ACCT CODE	DEPT SALARY	TOTAL SALARY
EXECUTIVE VP & PROVOST	BRENDA HERRING	CAREER SERVICE	620120	1,500	
	DONNA STEPHENS	DIRECTOR/ASSOCIATE PROFESSOR	610200	51,415	
	NELLE RUNGE	PROFESSOR	610300	74,828	
	JEREMY MCINTYRE	PROFESSOR	610300	69,194	
	KYLE MATTSON	ASSOCIATE PROFESSOR	610300	64,509	
	CAREY CLARK	ASSOCIATE PROFESSOR/DIRECTOR OF WRITING CENTER	610300	70,495	
	JENNIFER TALBOT	ASSOCIATE PROFESSOR	610300	64,509	
	VACANT	ASSOCIATE PROFESSOR	610300	58,000	
	VACANT	ASSOCIATE PROFESSOR/COORDINATOR OF FIRST YEAR WRITING	610300	64,444	
	VACANT	ASSISTANT PROFESSOR	610300	56,100	
	CHRISTOPHER ROLAND	ASSISTANT PROFESSOR	610300	56,797	
	VACANT	ASSISTANT PROFESSOR	610300	58,000	
	ADRIIAN GARDNER	SENIOR LECTURER	610300	51,068	
	LISA MONGNO	SENIOR LECTURER	610300	52,251	
	SOPHIE DIX	SENIOR LECTURER	610300	53,047	
	LAURA NISWONGER	SENIOR LECTURER	610300	51,716	
	MARY ELLEN KUBIT	LECTURER I	610300	46,920	
	TAMI PHILLIPS	LECTURER I	610300	46,920	
	ROBERT MORITZ	LECTURER I	610300	46,920	
	KELI JACOBI	LECTURER I	610300	47,754	
	JANA PORTER	LECTURER I	610300	46,920	
	VACANT	LECTURER I	610300	46,000	
	VACANT	LECTURER I	610300	46,000	
	CORAKEITA ALLEN	LECTURER II	610300	52,685	
	VACANT	LECTURER II	610300	47,853	
	KATHERINE BRAY	LECTURER II	610300	47,120	
	STEVEN LANCE	LECTURER II	610300	50,385	
				1,370,435	
			otal	1,539,158	
	WINDGATE CENTER				
	JAKOB MILLER	FACILITIES MANAGER	620100	41,616	
	SAROD MILLER				
			otal	41,616	
	REYNOLDS PERFORMANCE HALL				
	AMANDA HORTON	EXECUTIVE DIRECTOR OF PUBLIC APPEARANCES	620100	83,953	
	WENDY SPARKS	DIRECTOR OF MARKETING & FINANCE	620100	59,397	
	AVERY COONTS	PRODUCTION/TECHNICAL DIRECTOR	620100	54,101	
	JOSHUA MILLER	DIRECTOR OF PATRON SERVICES	620100	40,290	
	STEVEN ODER	ASSISTANT TECHNICAL DIRECTOR	620100	46,818	
	ANNA WARNER	STAGE/CREW COORDINATOR	620100	35,374	
	ROSALYN WILLIAMS	EVENTS MANAGER	620100	33,245	
				353,178	
	AMANDA HORTON	CAREER SERVICE	620120	1,000	
	STEVEN ODER	CAREER SERVICE	620120	800	
	JOSHUA MILLER	CAREER SERVICE	620120	800	
				2,600	
			otal	355,778	

EXECUTIVE VP	HISTORY		ACCT CODE	DEPT SALARY	TOTAL SALARY
& PROVOST	WENDY LUCAS	DEPARTMENT CHAIR/PROFESSOR	620100	55,009	
	ANGELA ADAMS	PROGRAM COORDINATOR	620100	31,200	
	JUDY HUFF	ADMINISTRATIVE SPECIALIST III	620100	32,842	
				119,051	
	JUDY HUFF	CAREER SERVICE	620120	1,500	
	WENDY LUCAS	DEPARTMENT CHAIR/PROFESSOR	610200	55,009	
	DAVID WELKY	PROFESSOR	610300	77,673	
	MICHAEL KITHINJI	ASSOCIATE PROFESSOR	610300	66,173	
	VACANT	ASSOCIATE PROFESSOR	610300	60,000	
	MICHAEL ROSENOW	ASSOCIATE PROFESSOR	610300	67,053	
	DON JONES	ASSOCIATE PROFESSOR	610300	79,198	
	VAUGHN SCRIBNER	ASSOCIATE PROFESSOR	610300	64,317	
	DAVID O'HARA	ASSOCIATE PROFESSOR	610300	67,755	
	ROGER PAULY	ASSOCIATE PROFESSOR	610300	68,064	
	ZACHARY SMITH	ASSOCIATE PROFESSOR	610300	64,233	
		ASSISTANT PROFESSOR	610300	57,306	
	HILLARY ANDERSON CHRIS CRAUN	ASSISTANT PROFESSOR ASSISTANT PROFESSOR	610300 610300	57,943 60,706	
	BUCKLEY FOSTER	SENIOR LECTURER	610300	60,000	
	KIMBERLY LITTLE	LECTURER II	610300	59,763	
			010000	910,184	
			Total	1,085,744	
	SCHOOL OF LANGUAGE AND LITERATURE				
	TY HAWKINS	DEPARTMENT CHAIR/ASSOCIATE PROFESSOR	620100	51,396	
	GUO-OU ZHUANG	DIRECTOR OF THE CENTER FOR CHINESE LANGUAGE AND CULTURE/ASSOCIATE PROFESSOR	620100	44,182	
	DEANNE MURPHEY	ADMINISTRATIVE SPECIALIST III	620100	<u>31,200</u> 126,778	
	TY HAWKINS	DEPARTMENT CHAIR/ASSOCIATE PROFESSOR	610200	51,396	
	GUO-OU ZHUANG	DIRECTOR OF THE CENTER FOR CHINESE LANGUAGE AND CULTURE/ASSOCIATE PROFESSOR	610200	44,181 95,577	
	JOHN PARRACK SONYA FRITZ	PROFESSOR PROFESSOR	610300 610300	75,273 72,193	
	TRAVIS SORENSON	PROFESSOR	610300	72,195	
	PAIGE REYNOLDS	PROFESSOR	610300	73,755	
	LYNN BURLEY	PROFESSOR	610300	73,969	
	BI-LING CHEN	PROFESSOR	610300	71,475	
	ALEJANDRO GONZALEZ	ASSOCIATE PROFESSOR	610300	63,056	
	VACANT	ASSOCIATE PROFESSOR	610300	58,000	
	MARGO KOLENDO-MASON	ASSOCIATE PROFESSOR	610300	57,120	
	JENNIFER PARRACK	ASSOCIATE PROFESSOR	610300	69,174	
	GLENN JELLENIK	ASSOCIATE PROFESSOR	610300	63,142	
	ARNAUD TCHEUTOU	ASSISTANT PROFESSOR	610300	57,120	
	RAMON ESCAMILLA	ASSOCIATE PROFESSOR	610300	64,969	
	JIA ZHU	ASSOCIATE PROFESSOR	610300	65,157	
	LORI LEAVELL	ASSOCIATE PROFESSOR	610300	65,381	
	ALANA REID	ASSOCIATE PROFESSOR	610300	66,058	
	SUZANNE JOHNSTON	ASSOCIATE PROFESSOR	610300	62,105	
	DWAYNE COLEMAN	PROFESSOR	610300	71,872	

EXECUTIVE VP & PROVOST	KRISTIN OKOLI PETER LANG	ASSOCIATE PROFESSOR ASSISTANT PROFESSOR		ACCT CODE 610300 610300	DEPT SALARY 62,974 57,120	TOTAL SALARY
	CRYSTAL HARRIS	ASSISTANT PROFESSOR		610300	57,222	
	TIMOTHY STRIKWERDA	ASSISTANT PROFESSOR		610300	57,120	
	COURTNEY BEARD	LECTURER II		610300	51,862	
					1,489,358	
			<b>T</b> -4-1		4 744 742	
			Total		1,711,713	
	INTENSIVE ENGLISH					
	MAYRA FLOWERS	DIRECTOR OF INTENSIVE ENGLISH PROGRAM/LECTURER II		620100	34,359	
	MARKA LOWERS			020100	54,555	
	MAYRA FLOWERS	DIRECTOR OF INTENSIVE ENGLISH PROGRAM/LECTURER II		610200	34,358	
					,	
	LISA MOMMSEN	LECTURER II		610300	49,702	
	AMANDA BRUCE	LECTURER II		610300	47,927	
					97,629	
			Total		166,346	
	PHILOSOPHY & RELIGIOUS STUDIES					
	TAINE DUNCAN	DEPARTMENT CHAIR/ASSOCIATE PROFESSOR		620100	48,103	
	TIERRA EASTERWOOD	ADMINISTRATIVE SPECIALIST II		620100	31,200	
					79,303	
	TAINE DUNCAN	DEPARTMENT CHAIR/ASSOCIATE PROFESSOR		610200	48,103	
					,	
	JESSE BUTLER	PROFESSOR		610300	74,930	
	JAMES DEITRICK	PROFESSOR		610300	75,867	
	CLAYTON CROCKETT	PROFESSOR		610300	74,454	
	BENJAMIN RIDER	PROFESSOR		610300	74,930	
	SHARON MASON	ASSOCIATE PROFESSOR		610300	62,974	
	GARY THIHER	LECTURER I		610300	53,023	
	PHILLIP SPIVEY	SENIOR LECTURER		610300	57,495	
					473,673	
			Total		601,079	
	GOVERNMENT, PUBLIC SERVICE, & INTERNATIONAL STUDIES					
	MARK MULLENBACH	DEPARTMENT CHAIR/PROFESSOR		620100	48,000	
	RACHEL GLENN	ADMINISTRATIVE SPECIALIST III		620100	31,200	
					79,200	
	MARK MULLENBACH	DEPARTMENT CHAIR/PROFESSOR		610200	48,000	
	KIM HOFFMAN	PROFESSOR		610300	76,477	
	VACANT	ASSOCIATE PROFESSOR		610300	58,000	
	VACANT	ASSOCIATE PROFESSOR		610300	62,799	
	MARY SULLIVAN	ASSOCIATE PROFESSOR		610300	65,521	
	JOSEPH HOWARD	ASSOCIATE PROFESSOR		610300	65,548	
	GIZACHEW TIRUNEH	ASSOCIATE PROFESSOR		610300	65,724	
	HYO-WON SHIN	ASSISTANT PROFESSOR		610300	57,222	
	KISHA HARDWICK	ASSISTANT PROFESSOR		610300	57,943	
	BAILEY FAIRBANKS	ASSISTANT PROFESSOR		610300	57,347	
	MARK ELROD	LECTURER I		610300	47,011	
					613,592	

Total

740,792

49

EXECUTIVE VP	SOCIOLOGY, CRIMINOLOGY, & ANTHROPOLOGY		ACCT CODE	DEPT SALARY	TOTAL SALARY
& PROVOST	ED POWERS	DEPARTMENT CHAIR/ASSOCIATE PROFESSOR	620100	51,211	
	CHARLOTTE GRANT	ADMINISTRATIVE SPECIALIST	620100	31,200	
				82,411	
				- /	
	ED POWERS	DEPARTMENT CHAIR/ASSOCIATE PROFESSOR	610200	51,210	
	JANET WILSON	PROFESSOR	610300	89,608	
	RIFAT AKHTER	PROFESSOR	610300	71,676	
	ERIC BOWNE	ASSOCIATE PROFESSOR	610300	63,056	
	JOHN TOTH	ASSOCIATE PROFESSOR	610300	79,230	
	SHERRY SKAGGS	ASSOCIATE PROFESSOR	610300	64,329	
	DUNCAN MCKINNON	ASSOCIATE PROFESSOR	610300	64,599	
	MATTHEW MOORE	ASSOCIATE PROFESSOR	610300	63,501	
	SUSAN RICH	ASSOCIATE PROFESSOR	610300	65,864	
	PATRICK CASEY STACY LOM	ASSISTANT PROFESSOR	610300	57,222	
	ROBERT NORVELL	ASSISTANT PROFESSOR LECTURER I	610300 610300	59,445 54,101	
	DESMOND JONES	LECTURER II	610300	49,470	
	DESIMOND JOINES		010300	782,101	
				/82,101	
			Total	915,722	
	TUTORING SERVICES				
	JACOB CHRISTIE	ASSISTANT DIRECTOR OF STUDENT SUCCESS - TUTORING SERVICES	620100	48,285	
	ANDREW ROSS	EVENING SUPERVISOR	620100	38,203	
				86,488	
		NON-CLASSIFIED PART-TIME	620115	7,395	
			Total	93,883	
	HONORS COLLEGE				
	PATRICIA SMITH	DEAN/ASSOCIATE PROFESSOR	620100	67,214	
	JOHN BLEW	ASSOCIATE DIRECTOR	620100	45,778	
	LEAH HORTON	ASSOCIATE DEAN/ASSISTANT PROFESSOR	620100	40,591	
	AMY PATTERSON	SENIOR DIRECTOR OF DEVELOPMENT	620100	10,924	72,828
	LANITA ADDISON	ADMINISTRATIVE SPECIALIST II	620100	31,200	
				195,707	
	LANITA ADDISON	CAREER SERVICE	620120	1,200	
	PATRICIA SMITH	DEAN/ASSOCIATE PROFESSOR	610200	67,213	
	LEAH HORTON	ASSOCIATE DEAN/ASSISTANT PROFESSOR	610200	40,591	
				107,804	
	DONNA BOWMAN	PROFESSOR	610300	82,341	
	ADAM FRANK	PROFESSOR	610300	82,340	
	ELLEN HOSTETTER	ASSOCIATE PROFESSOR	610300	64,739	
	DOUGLAS CORBITT	LECTURER I	610300	50,250	
	CYNTHIA LEA	LECTURER II	610300	49,470	
				329,140	
			Tatal	633,851	
			Total	033,851	

EXECUTIVE VP	LEARNING COMMUNITIES			ACCT CODE	DEPT SALARY	TOTAL SALARY
& PROVOST	LESLEY GRAYBEAL	DIRECTOR OF LEARNING COMMUNITIES/INSTRUCTOR		620100	64,505	
	SHIRLEY MORRIS	ADMINISTRATIVE SPECIALIST II		620100	31,200	
				-	95,705	
	LESLEY GRAYBEAL	CAREER SERVICE		620120	800	
		NON-CLASSIFIED PART TIME		620115	31,500	
			Total		128,005	
	<u>DEAN/GRADUATE SCHOOL</u> MICHAEL MILLS LEVI LANDERS	GRADUATE DEAN/DIRECTOR OF SPONSORED PROGRAMS COMPUTER SUPPORT SPECIALIST		620100 620100	73,950	147,900
	JENNIFER BELL	PROGRAM COORDINATOR		620100	38,760 33,245	
	SANDRA CHIKEROTIS	STUDENT APPLICATIONS SPECIALIST		620100	33,245 31,327	
	TAYLOR HORTON	STUDENT APPLICATIONS SPECIALIST		620100	33,245	
	CAROLINE BIVINS	ADMINISTRATIVE SPECIALIST III		620100	31,200	
				-	241,727	
			Total		241,727	
	RESEARCH ADMINISTRATION MICHAEL MILLS	GRADUATE DEAN/DIRECTOR OF SPONSORED PROGRAMS		620100	73,950	147,900
	LESLIE GEORGE	PROGRAM COORDINATOR		620100	36,538	147,900
				-	110,488	
	LESLIE GEORGE	CAREER SERVICE		620120	1,200	
			Total		111,688	
	OFFICE OF RESEARCH & SPONSORED PROGRAMS					
	KIMBERLY ASHLEY-PAULEY	DIRECTOR OF RESEARCH & SPONSORED PROGRAMS		620100	83,232	
	DEBORAH DONALD	GRANT ADMINISTRATOR		620100	46,818	
	BRIAN LEBLANC	GRANT ADMINISTRATOR		620100	46,818	
	JENNIFER DEERING	PROPOSAL DEVELOPMENT SPECIALIST		620100	48,232 225,100	
	DEBORAH DONALD	CAREER SERVICE		620120	1,000	
	KIMBERLY ASHLEY-PAULEY	CAREER SERVICE		620120	1,200	
				-	2,200	
			Total		227,300	
	RESEARCH COMPLIANCE					
	LASI MCGHEE	RESEARCH COMPLIANCE OFFICER		620100	46,818	
			Total		46,818	

EXECUTIVE VP				ACCT CODE	DEPT SALARY	TOTAL SALARY
& PROVOST	OUTREACH AND COMMUNITY ENGAGEMENT- ADMINISTRATION VACANT	ASSOCIATE VICE PRESIDENT FOR OUTREACH AND COMMUNITY ENGAGEMENT		620100	117,900	
	AUDRA EMERSON	DIRECTOR OF FINANCE, FACILITIES & SYSTEMS		620100	52,020	
	GLEB POLOVTSEV	TECHNOLOGY COORDINATOR		620100	51,795	
	ALEXIS MCCLAIN SIMS	MARKETING ADMINISTRATOR/SOCIAL MEDIA MANAGER		620100	52,020	
	CYNTHIA BALLARD	OFFICE MANAGER		620100	37,740	
					311,475	
	GLEB POLOVTSEV	CAREER SERVICE		620120	1,000	
					1,000	
			Total		312,475	
	AVIATION ACADEMY					
	BRADLEY TEAGUE	DIRECTOR OF AVIATION/SR ATHLETIC ADVISOR		620100	75,170	187,364
	BRADLEY TEAGUE	CAREER SERVICE		620120	401	1,000
			TOTAL		75,571	
	OUTREACH AND COMMUNITY ENGAGEMENT- CAMPS AND CONFERENCES					
	MELANIE STRAW	DIRECTOR OF CONFERENCE SERVICES		620100	56,221	
	RILEY BALLENTINE	LEAD EVENT COORDINATOR		620100	33,576	
	VACANT	CAMP/EVENT COORDINATOR		620100	32,607	
	DAVID WEATHERLY	SCHEDULING COORDINATOR		620100	31,200	
					153,604	
	MELANIE STRAW	CAREER SERVICE		620120	1,000	
			Total		154,604	
	OUTREACH AND COMMUNITY ENGAGEMENT- NON-CREDIT REUEL SHEPHERD	DIRECTOR OF PROGRAMS & SERVICES/WORKFORCE COORDINATOR		620100	54,315	
	LATONYA DUNCAN	EDUCATIONAL DEVELOPMENT ASSISTANT		620100	31,200	
	PAULA MYERS	PROFESSIONAL DEVELOPMENT/ONLINE LEARNING ASSISTANT		620100	34,898	
					120,413	
	REUEL SHEPHERD	CAREER SERVICE		620120	800	
	PAULA MYERS	CAREER SERVICE		620120	1,000	
					1,800	
		NON-CLASSIFIED PART-TIME		620115	955	
			Total		123,168	
	CENTER FOR GLOBAL LEARNING & ENGAGEMENT					
	PHILLIP BAILEY	ASSOCIATE VICE PRESIDENT FOR GLOBAL LEARNING & ENGAGEMENT		620100	130,644	
		DIRECTOR OF CENTER FOR GLOBAL LEARNING & ENGAGEMENT		620100	71,267	
	ALEXANDRA NIEVES PATRICIA CARSON	EDUCATION ABROAD DIRECTOR ASSISTANT DIRECTOR OF INTERNATIONAL STUDENT & SCHOLAR SERVICES		620100 620100	53,060	
	PATRICIA CARSON HAYDYN HUNDALL	EDUCATION ABROAD ADVISOR		620100 620100	52,020 37,454	
	JINGJING LI	INTERNATIONAL RECRUITMENT SPECIALIST		620100	46,818	
	MATTHEW SMITH	INTERNATIONAL ADMISSIONS COUNSELOR/RECRUITER		620100	41,079	
	MICHELLE WYNN	PROGAM COORDINATOR		620100	35,353	
	VACANT	INTERNATIONAL STUDENT & SCHOLAR SERVICES COORDINATOR		620100	45,000	
					512,695	

EXECUTIVE VP & PROVOST	ASHLEY PETTINGILL MATTHEW SMITH MICHELLE WYNN	CAREER SERVICE CAREER SERVICE CAREER SERVICE		ACCT CODE 620120 620120 620120	DEPT SALARY 1,200 800 800 2,800	TOTAL SALARY
			Total		515,495	
	ASSOCIATE VICE PRESIDENT FOR ENROLLMENT MANAGEMENT					
	KEVIN THOMAS	VICE PRESIDENT FOR ENROLLMENT SERVICES AND STUDENT SUCCESS		620100	176,868	
	COURTNEY BRYANT	ASSOCIATE VICE PRESIDENT FOR ENROLLMENT MANAGEMENT & DIRECTOR OF UCA COMMITMENT		620100	130,050	
	ANDREW RICHARDSON	ASSOCIATE DIRECTOR OF ENROLLMENT SYSTEMS		620100	68,850	
	BRYTTANI BARTLETT MONTGOMERY	ASSOCIATE DIRECTOR OF COMMUNICATIONS & MARKETING		620100	76,500	
	CALLIE FREE	ASSOCIATE DIRECTOR OF UCA COMMITMENT		620100	57,222	
	JOSEPH SOMERVELL	ASSISTANT DIRECTOR OF WORK RELATIONS & COMMUNITY ENGAGEMENT		620100	46,818	
	RAE MILLER	ENROLLMENT SYSTEMS ANALYST		620100	51,000	
	SHALIA DELPH	ASSISTANT TO THE AVP/OFFICE MANAGER		620100	39,689	
					646,997	
	SHALIA DELPH	CAREER SERVICE		620120	1,200	
	COURTNEY BRYANT	CAREER SERVICE		620120	1,000	
	RAE MILLER	CAREER SERVICE		620120	800	
					3,000	
	ADMISSIONS & ENROLLMENT SERVICES		Total		649,997	
	ASHLEY BERRY	DIRECTOR OF ADMISSIONS		620100	83,232	
	VACANT	ADMISSIONS COUNSELOR		620100	38,203	
	SHANNON LANGSTON	ASSISTANT DIRECTOR OF CAMPUS PREVIEW DAYS		620100	46,818	
	BOOKER WHITE	ADMISSIONS COUNSELOR		620100	37,454	
	VACANT	ASSISTANT DIRECTOR OF CAMPUS VISITS		620100	45,900	
	LINDSEY WITTING	MARKETING CONTENT DESIGNER & STRATEGIST		620100	45,101	
	REMINGTON GONSER	ADMISSIONS COUNSELOR		620100	37,454	
	VACANT	ADMISSIONS COUNSELOR		620100	38,203	
	VACANT	SENIOR ADMISSIONS COUNSELOR		620100	42,873	
	JUSTINA GRUBBS	ASSOCIATE DIRECTOR OF ADMISSIONS & TECHNOLOGY		620100	54,663	
	SYDNEY JONES	ASSOCIATE DIRECTOR OF RECRUITMENT		620100	56,100	
	EVANGELINE LEICHT	SENIOR ADMISSIONS COUNSELOR		620100	38,775	
	JERMESHA JACKSON	ADMISSIONS ANALYST		620100	32,593	
	BRANDY DAVIS	ADMISSIONS ANALYST		620100	32,593	
	SABLE GREER	ADMISSIONS ANALYST		620100	31,954	
	LAURA MONROE	ADMINISTRATIVE SPECIALIST II		620100	31,200	
					693,116	
	ASHLEY BERRY	CAREER SERVICE		620120	800	
	JUSTINA GRUBBS	CAREER SERVICE		620120	800	
	EVANGELINE LEICHT	CAREER SERVICE		620120	1,000	
	LAURA MONROE	CAREER SERVICE		620120	1,500	
					4,100	
			Tet-1		607 346	
			Total		697,216	
	ACADEMIC ADVISING CENTER					
	LEIGH ANN DENHARTOG	DIRECTOR OF ACADEMIC ADVISING		620100	78,097	
	JENNIFER RUUD	ASSOCIATE DIRECTOR		620100	55,713	
	KAYLA THOMAS	ACADEMIC ADVISOR		620100	38,485	
	DYLAN RICHARDSON	ACADEMIC ADVISOR		620100	38,702	

			ACC COD		TOTAL SALARY
EXECUTIVE VP	NATALIE MARCIEL	ACADEMIC ADVISOR	62010		SALART
& PROVOST	EMMA ALLEN	ACADEMIC ADVISOR	62010		
	CLAIRE TOBER	ACADEMIC ADVISOR	62010		
	HANNAH HANSHAW	ACADEMIC ADVISOR	62010		
	JEREMY THOMAS	ACADEMIC ADVISOR	62010		
	MICHELLE REINOLD	PROGRAM COORDINATOR	62010		
	LEILA DICKINSON	ACADEMIC ADVISOR	62010	38,500	
	PEARLIE WILLIAMS	ACADEMIC ADVISOR	62010	40,644	
	JESSICA REMETIC	ACADEMIC ADVISOR	62010	40,644	
	CHERYL THEALL	ACADEMIC ADVISOR	62010	,	
	CATHERINE LYONS	ACADEMIC ADVISOR	62010		
	CHRISTENE PEEL	ACADEMIC ADVISOR	62010		
	CHRISTINA WOLFE	ACADEMIC ADVISOR	62010		
	LOGAN WOLFE	ACADEMIC ADVISOR	62010	,	
	RACHEL JENDREJAS	ACADEMIC ADVISOR	62010		
	BRIAN MALLORY SAVANNAH RAMSEY	ACADEMIC ADVISOR ACADEMIC ADVISOR	62010 62010		
	VACANT	ACADEMIC ADVISOR	62010		
	VACANT	ACADEMIC ADVISOR	62010		
	VACANT	ACADEMIC ADVISOR	02010	938,847	
				555,617	
	LEIGH ANN DENHARTOG	CAREER SERVICE	62012	1,200	
	JENNIFER RUUD	CAREER SERVICE	62012		
	MICHELLE REINOLD	CAREER SERVICE	62012	1,500	
	CHRISTINA WOLFE	CAREER SERVICE	62012	800 800	
	LEILA DICKINSON	CAREER SERVICE	62012	800	
	PEARLIE WILLIAMS	CAREER SERVICE	62012		
	JESSICA REMETIC	CAREER SERVICE	62012		
	CHERYL THEALL	CAREER SERVICE	62012		
	CHRISTENE PEEL	CAREER SERVICE	62012		
				9,100	
		NON-CLASSIFIED PART-TIME	62012	.5 51,385	
				,	
			Total	999,332	
	ATHLETIC ACADEMIC ADVISING				
	SCOTT BREZEE	DIRECTOR-ATHLETIC ACADEMIC AFFAIRS	62010	65,693	
	ANDREW FAULKNER	STUDENT-ATHLETE SUCCESS PROFESSIONAL	62010		
	JENNIFER WOFFORD	STUDENT-ATHLETE SUCCESS PROFESSIONAL	62010	38,500	
	GEOFFREY THIERS	STUDENT-ATHLETE SUCCESS PROFESSIONAL	62010	00 39,510	
				187,535	
	SCOTT BREZEE	CAREER SERVICE	62012	,	
	ANDREW FAULKNER	CAREER SERVICE	62012		
	GEOFFREY THIERS	CAREER SERVICE	62012		
				3,000	
			Total	190,535	
	REGISTRAR'S OFFICE				
	VICKY SUMMERS	REGISTRAR	62010		
	AMANDA PALADINO	SENIOR ASSOCIATE REGISTRAR	62010		
	GEORGE ABLES	ASSOCIATE REGISTRAR OF GRADUATION SUCCESS	62010		
	JAMES GERDES	ASSOCIATE REGISTRAR OF ARTICULATION & EVALUATION	62010	49,527	

				ACCT CODE	DEPT SALARY	TOTAL SALARY
EXECUTIVE VP	LINDSAY MURRAY	ASSOCIATE REGISTRAR OF RECORDS & REGISTRATION COORDINATOR		620100	47,554	0/12/111
& PROVOST	LESLIE BELL	ARTICULATION/EVALUATION COORDINATOR		620100	42,448	
	ERICA DAIGLE	GRADUATION PROJECT COORDINATOR		620100	42,448	
	JOANNA TREVINO-HOADLEY	PROJECT/PROGRAM SPECIALIST-CONCURRENT ENROLLMENT		620100	42,310	
	LISA CANADY	PROGRAM COORDINATOR		620100	39,583	
	VACANT	ASSISTANT REGISTRAR		620100	36,622	
	VACANT	ASSISTANT REGISTRAR		620100	31,200	
	VACANT	ASSISTANT REGISTRAR		620100	40,000	
	TERRI DAVENPORT	ASSISTANT REGISTRAR		620100	35,700	
	ROBERT HALL	PROJECT COORDINATOR FOR CURRICULUM & TECHNOLOGY		620100	49,877	
	KENNETH MOORE	ADMINISTRATIVE SPECIALIST III		620100	31,200	
					687,915	
	VICKY SUMMERS	CAREER SERVICE		620120	800	
	LISA CANADY	CAREER SERVICE		620120	1,200	
					2,000	
			Total		689,915	
	VETERAN SERVICES					
	GREGORY PELTS	DIRECTOR OF VETERAN SERVICES		620100	47,754	
	JOHN FAULKNER	VETERANS & MILITARY BENEFITS COORDINATOR		620100	40,800	
					88,554	
	ONLINE, TRANSFER, & RETURNING STUDENT SERVICES		Total		88,554	
	BRIAN CORBIN	DIRECTOR OF TRANSFER SERVICES		620100	77,280	
	EMILY HALL	ASSOCIATE DIRECTOR OF ONLINE, TRANSFER, & RETURNING STUDENT SERVICES		620100	55,080	
	JULIANNA MENDENHALL	ASSISTANT DIRECTOR OF TRANSFER ADVISING		620100	45,778	
	ALISSA SEXTON	RECRUITER FOR ONLINE, TRANSFER, & RETURNING STUDENT SERVICES		620100	37,465	
	MALCOLM SMITH	ASSISTANT DIRECTOR OF UCA ONLINE		620100	45,778	
	MISTY MORAN	PROGRAM COORDINATOR		620100	43,697	
					305,078	
	BRIAN CORBIN	CAREER SERVICE		620120	1,500	
	MALCOLM SMITH	CAREER SERVICE		620120	1,000	
	MISTY MORAN	CAREER SERVICE		620120	1,200	
					3,700	
			Total		308,778	
	STUDENT FINANCIAL AID					
	KIMBERLY STUBBS	DIRECTOR OF STUDENT FINANCIAL AID		620100	104,040	
	HEATHER LEDBETTER	SENIOR ASSOCIATE DIRECTOR OF FINANCIAL AID & SCHOLARSHIPS		620100	71,400	
	SARAH HEADLEY	ASSOCIATE DIRECTOR OF FINANCIAL AID - TECHNICAL		620100	59,160	
	TRAVIS KUNKLE	ASSISTANT DIRECTOR OF FINANCIAL AID - COUNSELING SERVICES		620100	51,000	
	LESLIE KNOX	ASSISTANT DIRECTOR OF FINANCIAL AID		620100	52,682	
	ALEX LIEBHABER	PROGRAM ADMINISTRATOR FOR SCHOLARSHIPS		620100	45,900	
	BAILEY VAUGHAN	FINANCIAL AID COUNSELOR		620100	38,214	
	TREVOR RENFROE	FINANCIAL AID ANALYST - RECONCILIATION		620100	37,465	
	BRANDON PATTERSON	FINANCIAL AID COUNSELOR		620100	38,214	
		FINANCIAL AID COUNSELOR		620100	38,214	
	ALEXIS JOHNSON LYNETTA MORRIS	FINANCIAL AID COUNSELOR FINANCIAL AID COORDINATOR		620100	37,465	
	CHRISTY DADE	FINANCIAL AID COORDINATOR HE INST PROGRAM COORDINATOR		620100 620100	39,535 39,744	
	JASMINE DRIVER	HE INST PROGRAM COORDINATOR FINANCIAL AID COUNSELOR		620100 620100	39,744 38 214	
	SETH COGGIN	FINANCIAL AID COUNSELOR		620100	38,214 38,214	
	SETT COODIN			320100	30,214	

EXECUTIVE VP & PROVOST	JAMALYAH HAMPTON VACANT KATRINA STOCKMAN KRISTIN JETTS KRISTIN JETTS LYNETTA MORRIS LESLIE KNOX CHRISTY DADE	FINANCIAL AID COUNSELOR FINANCIAL AID COUNSELOR FINANCIAL AID COUNSELOR FINANCIAL AID SPECIALIST CAREER SERVICE CAREER SERVICE CAREER SERVICE CAREER SERVICE	ACCT CODE 620100 620100 620100 620100 620120 620120 620120 620120	DEPT SALARY 38,214 45,000 38,214 36,219 887,108 800 800 1,500 1,200	TOTAL SALARY
	OFFICE OF STUDENT SUCCESS JULIA WINDEN FEY CHELSEA ADAMS MARVIN WILLIAMS	DIRECTOR OF STUDENT SUCCESS ASSISTANT DIRECTOR PROGRAM COORDINATOR FOR STUDENT SUCCESS	620100 620100 620100	4,300 891,408 85,961 45,900 47,742	
	JULIA WINDEN FEY MARVIN WILLIAMS	PROGRAM COORDINATOR ADMINSTRATIVE SPECIALIST III CAREER SERVICE CAREER SERVICE	620100 620100 620100 620120 620120	42,448 31,200 253,251 1,500	
	MARVIN WILLIAMS SHELLY VANGSNES CHELSEA ADAMS	CAREER SERVICE CAREER SERVICE CAREER SERVICE	620120 620120 620120	1,200 800 800 4,300 257,551	

**DIVISION TOTAL** 55,932,107

				ACCT CODE	DEPT SALARY	TOTAL SALARY
VP FINANCE & ADMINISTRATION	VICE PRESIDENT FINANCE & ADMINISTRATION TERRI CANINO	VICE PRESIDENT FINANCE & ADMINISTRATION		620100	206,936	
	TERRI CANINO	CAREER SERVICE		620120	<u>1,500</u> 1,500	
			otal		208,436	
	ASSOCIATE VICE PRESIDENT FINANCE & ADMINISTRATION					
	JEREMY BRUNER	ASSOCIATE VICE PRESIDENT FOR FINANCE		620100	173,400	
	MICHAEL SMITH	FINANCE TECHNICAL SUPPORT SPECIALIST		620100	71,061	
	JADE WOODROME	PROJECT ADMINISTRATOR		620100	40,800	
					285,261	
	JEREMY BRUNER	CAREER SERVICE		620120	800	
	MICHAEL SMITH	CAREER SERVICE		620120	1,500	
					2,300	
			otal		287,561	
	PHYSICAL PLANT ADMINISTRATION					
	KEVIN CARTER	ASSOCIATE VICE PRESIDENT FOR FACILITIES		620100	113,143	150,858
	NELSON LANDERS	ASSISTANT DIRECTOR OF FACILITIES		620100	87,550	
	GEORGE ANDERSON	DIRECTOR OF ENERGY MANAGEMENT SERVICES		620100	87,550	
	DANIEL SUE	DIRECTOR OF PLANNING, DESIGN & CONSTRUCTION		620100	87,720	
	JON DAVIS	GROUNDS & MANAGER		620100	57,222	
	ABIGAIL GOLDEN	FISCAL SUPPORT ANALYST		620100	41,820	76 59 4
	VACANT MANDY FRESNEDA	SENIOR ASSISTANT ATHLETIC DIRECTOR TIMEKEEPER/HR SPECIALIST		620100 620100	38,267 31,200	76,534
	BRANDI LYNCH	ADMINISTRATIVE SUPPORT SUPERVISOR		620100	45,900	
	JENNY CHAMBLISS	ADMINISTRATIVE SPECIALIST II		620100	31,200	
	JONATHAN WHITWORTH	ADMINISTRATIVE SPECIALIST III		620100	31,200	
					652,772	
	KEVIN CARTER	CAREER SERVICE		620120	750	1,500
	NELSON LANDERS	CAREER SERVICE		620120	1,000	,
	JON DAVIS	CAREER SERVICE		620120	1,000	
	BRANDI LYNCH	CAREER SERVICE		620120	1,200	
					3,950	
			otal		656,722	
	ENVIRONMENTAL HEALTH & SAFETY			620100	21 200	
	THOMAS KAUFMAN	FIRE EXTINGUISHER INSPECTOR/MAINTENANCE ASSISTANT		620100	31,200	
	THOMAS KAUFMAN	CAREER SERVICE		620120	1,200	
			otal		32,400	
			otai		52,400	
	BUILDING MAINTENANCE					
	TERRY PHILLIPS	DATABASE ADMINISTRATOR		620100	53,060	
	LESLIE GROOMS	CAMPUS UTILITIES MANAGER		620100	50,407	
	TRAVIS HENSLEY	EHS AND ACCESS CONTROL MANAGER		620100	53,060	
	BRENDA GRAFF	BUSINESS OPERATIONS MANAGER		620100	25,500	51,000
	TRACEY HUDSON CORY CLINE	TIME KEEPING SUPERVISOR HVAC CONTROLS COORDINATOR ENERGY		620100 620100	31,365 57,222	41,820
	CONTICLINE			020100	57,222	

			ACCT CODE	DEPT SALARY	TOTAL SALARY
VP FINANCE &	LANDON MORRIS	LOCK SMITH	620100	42,448	
ADMINISTRATION	DAVID MATTHEWS	HVAC SHOP SUPERVISOR	620100	55,183	
	JOSHUA WHITLEY	SKILLED TRADES FOREMAN	620100	55,183	
	MARK MIZE	CONSTRUCTION/MAINTENANCE COORDINATOR	620100	48,100	
	JEREMY LANDRETH	CONSTRUCTION/MAINTENANCE COORDINATOR	620100	47,754	
	JOHN KEPKE	CARPENTRY SHOP SUPERVISOR	620100	55,183	
	JAMES LEWIS	PLUMBING FOREMAN	620100	55,183	
	JEREMY DAVIS	SKILLED TRADES SUPERVISOR	620100	47,754	
	MICHAEL THOMPSON	LOCK SHOP SUPERVISOR	620100	27,591	55,183
	JOHNNY HOLLOWAY	CONTROLS ELECTRICIAN	620100	47,940	
	MICKEY MCCHRISTIAN	HVAC SPECIALIST	620100	11,475	45,900
	ROBBIE HEFFINGTON	HVAC SPECIALIST	620100	47,754	
	MICHAEL JOHNSON	HVAC SPECIALIST	620100	47,754	
	CASEY TURBEVILLE	HVAC SPECIALIST	620100	47,754	
	STEPHANIE ALSOBROOK	ADMINISTRATIVE LOCKSMITH	620100	33,293	
	RICKY COMBS	SKILLED TRADESMAN	620100	33,959	
	RYAN FRASER	SKILLED TRADESMAN	620100	23,877	47,754
	VACANT	SKILLED TRADESMAN	620100	36,414	
	TIM INGRAM	PAINT SHOP FOREMAN	620100	42,448	
	CHRIS FARRIS	SKILLED TRADESMAN - ELECTRICAL	620100	47,754	
	DON MOHR	HVAC TECHNICIAN	620100	36,414	
	DONNA GOODALL	WORK ORDER TECHNICIAN	620100	15,600	31,200
	WILLIAM THOMPSON	SKILLED TRADESMAN	620100	35,656	
	CARL CHRISTOPHER	FACILITIES CARPENTER	620100	37,142	
	VACANT	SKILLED TRADESMAN	620100	31,200	
	DANIEL DAY	SKILLED TRADES HELPER	620100	31,200	
	ADRIAN ROCKFORD	APPRENTICE PLUMBER	620100	31,200	
	DANIEL RYAN	SKILLED TRADES HELPER	620100	31,200	
	JAMES SPICKARD	HVAC SPECIALIST	620100	11,704	46,818
	GARY CROSS	LOCKSMITH	620100	10,404	41,616
	JOSH FREEMAN	CONTROLS ELECTRICIAN	620100	46,818	
				1,443,953	
	LESLIE GROOMS	CAREER SERVICE	620120	1,500	
	BRENDA GRAFF	CAREER SERVICE	620120	750	1,500
	RICKY COMBS	CAREER SERVICE	620120	1,000	
	TRAVIS HENSLEY	CAREER SERVICE	620120	1,000	
	MARK MIZE	CAREER SERVICE	620120	1,000	
	JEREMY LANDRETH	CAREER SERVICE	620120	1,500	
	DAVID MATTHEWS	CAREER SERVICE	620120	800	
	JAMES LEWIS	CAREER SERVICE	620120	1,000	
	MICHAEL THOMPSON	CAREER SERVICE	620120	600	1,200
	CORY CLINE	CAREER SERVICE	620120	1,200	
	RYAN FRASER	CAREER SERVICE	620120	750	1,500
	TIM INGRAM	CAREER SERVICE	620120	1,500	
	JEREMY DAVIS	CAREER SERVICE	620120	1,200	
	GARY CROSS	CAREER SERVICE	620120	250	1,000
				14,050	
			Fotal	1,458,003	
	CUSTODIAL CARE BASE SALARY DOES NOT INCLUDE SHIFT				

BASE SALARY DOES NOT INCLUDE SHIFT			
LORI FORTE	CUSTODIAL SUPERVISOR	620100	24,480 32,640
MARY FRISBY	HOUSEKEEPING SUPERVISOR	620100	23,409 46,818
JENNIFER DAY	MAINTENANCE SUPERVISOR	620100	36,414
ALICE BARNES	COORDINATOR OF HOUSEKEEPING	620100	18,207 36,414

			ACCT CODE	DEPT SALARY	TOTAL
VP FINANCE &	LINA O'CONNELL	COORDINATOR OF HOUSEKEEPING	620100	32,756	SALARY
	JESSICA ZIMMEREBNER	INSTITUTIONAL SERVICES SUPERVISOR	620100	32,736	
ADMINISTRATION	VACANT	INSTITUTIONAL SERVICES SOF ENVISOR	620100	31,200	
	GARY SIEG	MAINTENANCE ASSISTANT	620100	31,200	
	GLEN HAMILTON	INSTITUTIONAL SERVICES ASSISTANT	620100	31,200	
	JUANA RODRIGUEZ	INSTITUTIONAL SERVICES ASSISTANT	620100	31,200	
	JOSEFINA LUCERO	INSTITUTIONAL SERVICES ASSISTANT	620100	31,200	
	JASON STEELE	INSTITUTIONAL SERVICES ASSISTANT	620100	31,464	
	CYNTHIA PENNINGTON	INSTITUTIONAL SERVICES ASSISTANT	620100	31,200	
	VACANT	INSTITUTIONAL SERVICES ASSISTANT	620100	31,200	
	ASHLEY STOKES	INSTITUTIONAL SERVICES ASSISTANT	620100	31,200	
	THOMAS MCDANIEL	INSTITUTIONAL SERVICES ASSISTANT	620100	31,200	
	TAVIAN CRANFORD	INSTITUTIONAL SERVICES ASSISTANT	620100	31,200	
	VACANT	INSTITUTIONAL SERVICES ASSISTANT	620100	31,200	
	JENNIFER OLSON	INSTITUTIONAL SERVICES ASSISTANT	620100	31,200	
	DANIELLE BATES	INSTITUTIONAL SERVICES ASSISTANT	620100	31,200	
	RUSSELL BARBER	INSTITUTIONAL SERVICES ASSISTANT	620100	31,200	
	CYNTHIA RAMOS	INSTITUTIONAL SERVICES ASSISTANT	620100	31,200	
	JACOB KAUFMAN	INSTITUTIONAL SERVICES ASSISTANT	620100	31,200	
	VACANT	INSTITUTIONAL SERVICES ASSISTANT	620100	31,200	
	VACANT	CUSTODIAL EQUIPMENT OPERATOR	620100	31,200	
	VACANT	CUSTODIAL EQUIPMENT OPERATOR	620100	31,200	
	VACANT	INSTITUTIONAL SERVICES ASSISTANT	620100	31,200	
	CHRISTIAN SINGLEY	INSTITUTIONAL SERVICES ASSISTANT	620100	31,200	
	CHAMENA SIEG	INSTITUTIONAL SERVICES ASSISTANT	620100	31,200	
	WALTER SULLIVAN	INSTITUTIONAL SERVICES ASSISTANT	620100	31,200	
	VACANT	INSTITUTIONAL SERVICES ASSISTANT	620100	31,200	
	LISA TAYLOR	INSTITUTIONAL SERVICES ASSISTANT	620100	31,200	
	SARAH HENSLEY	INSTITUTIONAL SERVICES ASSISTANT	620100	31,200	
	LISA BARKER	INSTITUTIONAL SERVICES ASSISTANT	620100	31,200	
	ELIZABETH RYAN	INSTITUTIONAL SERVICES ASSISTANT	620100	31,200	
	VACANT	INSTITUTIONAL SERVICES ASSISTANT	620100	31,200	
	STACIE RENTERIA	INSTITUTIONAL SERVICES ASSISTANT	620100	31,200	
	DALTON TUCKER	INSTITUTIONAL SERVICES ASSISTANT	620100	31,200	
	TONYA KAUFMAN	INSTITUTIONAL SERVICES ASSISTANT	620100	31,200	
	DONNA HERRING	INSTITUTIONAL SERVICES ASSISTANT	620100	31,200	
	GEORGE JENKINS	INSTITUTIONAL SERVICES ASSISTANT	620100	31,200	
	JOSHUA PERRY	INSTITUTIONAL SERVICES ASSISTANT	620100	31,200	
				1,289,930	
	LORI FORTE	CAREER SERVICE	620120	1,125	1,500
	MARY FRISBY	CAREER SERVICE	620120	750	1,500
	ALICE BARNES	CAREER SERVICE	620120	750	1,500
	LINA O'CONNELL	CAREER SERVICE	620120	1,000	
	JESSICA ZIMMEREBNER	CAREER SERVICE	620120	800	
	JENNIFER DAY	CAREER SERVICE	620120	800	
	GARY SIEG	CAREER SERVICE	620120	800	
	GLEN HAMILTON	CAREER SERVICE	620120	1,000	
	JUANA RODRIGUEZ	CAREER SERVICE	620120	800	
	JOSEFINA LUCERO	CAREER SERVICE	620120	800	
	JASON STEELE	CAREER SERVICE	620120	1,200	
	CYNTHIA PENNINGTON	CAREER SERVICE	620120	1,200	
	THOMAS MCDANIEL	CAREER SERVICE	620120	1,000	
	JENNIFER OLSON	CAREER SERVICE	620120	1,500	
	RUSSELL BARBER	CAREER SERVICE	620120	1,500	
	CHAMENA SIEG	CAREER SERVICE	620120	800	
	WALTER SULLIVAN	CAREER SERVICE	620120	1,200	

VP FINANCE & ADMINISTRATION	LISA TAYLOR LISA BARKER TONYA KAUFMAN DONNA HERRING GEORGE JENKINS JOSHUA PERRY	CAREER SERVICE CAREER SERVICE CAREER SERVICE CAREER SERVICE CAREER SERVICE CAREER SERVICE	ACCT CODE 620120 620120 620120 620120 620120 620120	DEPT SALARY 800 1,200 1,000 1,200 1,000 800 23,025	TOTAL SALARY
		SHIFT DIFFERENTIAL	620122	32,420	
		Total		1,345,375	
	GROUNDS MAINTENANCE				
	JACOB SNUGGS	ATHLETIC FIELDS & FACILITIES MANAGER	620100	46,485	
	VACANT	SKILLED TRADES HELPER	620100	31,200	
	PAMELA DOUGHERTY	SKILLED TRADES HELPER	620100	31,653	
	THOMAS MELROSE	GROUNDS SUPERVISOR	620100	46,818	
	VACANT	LANDSCAPE SPECIALIST	620100	31,200	
	JAMES LARSON	IRRIGATION SPECIALIST	620100	36,720	
	JERROD KIMBRELL	HEAVY EQUIPMENT OPERATOR	620100	35,374	
	JESS SCHNELL	HEAVY EQUIPMENT OPERATOR	620100	31,632	
	VACANT JEFFERY DAWES	GROUNDS EQUIPMENT OPERATOR	620100 620100	31,200 31,200	
	NATHAN RILEY	GROUNDS EQUIPMENT OPERATOR GROUNDS EQUIPMENT OPERATOR	620100	31,200	
	LUKE HALL	GROUNDS EQUITMENT OF ERATOR	620100	31,200	
	VACANT	GROUNDS SAMITATION AT FENDING	620100	31,212	
	DOMINIC SCOTT	GROUNDS EQUIPMENT OF ENGINE	620100	31,200	
	KYLE BOWKER	MAINTENANCE SPECIALIST	620100	31,200	
	VACANT	MAINTENANCE ASSISTANT	620100	31,200	
	TYLER SCALISE	MAINTENANCE ASSISTANT	620100	31,200	
	JACCOB MORRIS	MAINTENANCE ASSISTANT	620100	31,200	
	WILL CHANEY	MAINTENANCE ASSISTANT	620100	31,200	
	BENJAMIN BROWN	MAINTENANCE ASSISTANT	620100	31,200	
	VACANT	MAINTENANCE ASSISTANT	620100	31,200	
	FLOYD REID	MAINTENANCE ASSISTANT	620100	31,200	
	JACKSON MCNAIR	MAINTENANCE ASSISTANT	620100	31,200	
	DYLAN HULL	MAINTENANCE ASSISTANT	620100	32,473	
	DILLON DOEBLER	MAINTENANCE ASSISTANT	620100	31,200	
				822,767	
	JACOB SNUGGS	CAREER SERVICE	620120	1,000	
	THOMAS MELROSE	CAREER SERVICE	620120	800	
	JAMES LARSON	CAREER SERVICE	620120	800	
	JERROD KIMBRELL	CAREER SERVICE	620120	800	
	JESS SCHNELL	CAREER SERVICE	620120	800	
	PAMELA DOUGHERTY	CAREER SERVICE	620120	1,000	
	LUKE HALL	CAREER SERVICE	620120	1,000	
				6,200	
		Total		828,967	
	MOTOR POOL				
	MICHAEL MURPHY	MOTOR POOL SUPERVISOR	620100	53,060	
	VACANT	SKILLED TRADESMAN	620100 620100	31,620	
	FONDA RATLIFF	EQUIPMENT MECHANIC	620100	39,223	
			020100	123,903	

VP FINANCE & ADMINISTRATION	MICHAEL MURPHY FONDA RATLIFF	CAREER SERVICE CAREER SERVICE		ACCT CODE 620120 620120	DEPT SALARY 1,500 1,200 2,700	TOTAL SALARY
		Та	otal		126,603	
	MOVING					
	CALE EMMETT	MOVING & EVENTS MANAGER		620100	55,183	
	JOSEPH ROMIG	MOVING SUPERVISOR		620100	34,907	
	AUSTIN RIMMER DEVIN HOOPER GREENFIELD	MAINTENANCE SPECIALIST MAINTENANCE & MOVING SPEACIALIST		620100 620100	31,610 31,610	
	DEVIN NOOPER GREENFIELD	MAINTENANCE & MOVING SPEACIALIST		020100	153,310	
	201	Το	otal		153,310	
	<u>PBX</u> JARED WASHAM	ADMINISTRATIVE SPECIALIST III		620100	31,200	
				020100	51,200	
		То	otal		31,200	
	SHUTTLE BUS			620400	52.020	
	ONTEE ROBINSON SYLVIA WARD	TRANSPORTATION MANAGER INSTITUTIONAL BUS DRIVER		620100 620100	52,020	
	ANTHONY DYCUS	SHUTTLE BUS DRIVER		620100 620100	31,200 31,200	
	VACANT	SHUTTLE BUS DRIVER		620100 620100	45,900	
	NICK SARTAIN	SHUTTLE BUS DRIVER		620100	46,818	
	MARTHA CUSACK	INSTITUTIONAL BUS DRIVER		620100	31,200	
	PHILWILSON	INSTITUTIONAL BUS DRIVER		620100	46,818	
	TERRY STONESTREET	INSTITUTIONAL BUS DRIVER		620100	45,900	
					331,056	
	PHIL WILSON	CAREER SERVICE		620120	1,500	
	ONTEE ROBINSON	CAREER SERVICE		620120	1,000	
					2,500	
		-			222.556	
	WAREHOUSE	Тс	otal		333,556	
	JASON DAVIS	CAMPUS MAINTENANCE SUPERVISOR		620100	42,448	
	SUMMER HENSLEY	INVENTORY CONTROL MANAGER		620100	33,293	
	DAVID GRAHAM	WAREHOUSE SPECIALIST		620100	31,200	
	GARY BROYLES	WAREHOUSE WORKER		620100	31,200	
					138,141	
	JASON DAVIS	CAREER SERVICE		620120	800	
	DAVID GRAHAM	CAREER SERVICE		620120	800	
					1,600	
		т	otal		139,741	
			nai		135,741	
	BUDGET OFFICE					
	LINDA LENTZ	ASSOCIATE VICE PRESIDENT FOR BUDGET, PLANNING & DEVELOPMENT		620100	142,800	
	VACANT	DIRECTOR OF BUDGET		620100	98,000	
	VACANT	ASSISTANT DIRECTOR OF BUDGET		620100	62,000	
	ALYSSA LITTON MICHAEL HUDSON	BUDGET PROGRAM COORDINATOR BUDGET PROGRAM COORDINATOR		620100 620100	46,818	
				020100	45,900 395,518	
					353,318	
	LINDA LENTZ	CAREER SERVICE		620120	1,200	
		_				
		То	otal		396,718	

VP FINANCE &	CONTINGENCY RESERVE			ACCT CODE	DEPT SALARY	TOTAL SALARY
ADMINISTRATION	CONTINGENCE RESERVE	CONTINGENCY RESERVE		610300	234,208	
		CONTINGENCY RESERVE		620100	11,198	
		CONTINGENCY RESERVE		620150	166,667	
		CONTINGENCY RESERVE		610335	152,400	
			Total		564,473	
	CONTINGENCY RESERVE					
	CONTINGENCE RESERVE	CONTINGENCY RESERVE		620100	152,969	
					452.000	
	GRANTS & CONTRACTS ACCOUNTING		Total		152,969	
	ELIZABETH WHITE	DIRECTOR FOR POST-AWARD		620100	83,232	
	KATHRYN SAUNDERS	POST AWARD GRANT ADMINISTRATOR		620100	46,818	
	JESSICA MORGAN	POST AWARD GRANT ADMINISTRATOR		620100	46,818	
	RAECHEL ELLIFF	POST AWARD GRANT ADMINISTRATOR		620100	46,818	
					223,686	
	ELIZABETH WHITE	CAREER SERVICE		620120	800	
	KATHRYN SAUNDERS	CAREER SERVICE		620120	1,000	
					1,800	
			Total		225,486	
	COMPLIANCE OFFICE FOR FINANCE & ADMINISTRATION					
	COMPLIANCE OFFICE FOR FINANCE & ADMINISTRATION					
	JENNIFER NEWTON	DIRECTOR OF COMPLIANCE FOR FINANCE & ADMINISTRATION		620100	74,285	
		DIRECTOR OF COMPLIANCE FOR FINANCE & ADMINISTRATION COMPLIANCE COORDINATOR		620100 620100	32,101	58,365
	JENNIFER NEWTON ASHLEY BENNETT	COMPLIANCE COORDINATOR		620100	32,101 106,386	58,365
	JENNIFER NEWTON				32,101	58,365
	JENNIFER NEWTON ASHLEY BENNETT	COMPLIANCE COORDINATOR	Total	620100	32,101 106,386	58,365
	JENNIFER NEWTON ASHLEY BENNETT JENNIFER NEWTON FINANCIAL ACCOUNTING	COMPLIANCE COORDINATOR	Total	620100 <u></u>	32,101 106,386 800 107,186	58,365
	JENNIFER NEWTON ASHLEY BENNETT JENNIFER NEWTON FINANCIAL ACCOUNTING VACANT	COMPLIANCE COORDINATOR CAREER SERVICE CONTROLLER	Total	620100 <u>-</u> 620120 620100	32,101 106,386 800 107,186 98,838	58,365
	JENNIFER NEWTON ASHLEY BENNETT JENNIFER NEWTON FINANCIAL ACCOUNTING VACANT VACANT	COMPLIANCE COORDINATOR CAREER SERVICE CONTROLLER ASSOCIATE CONTROLLER	Total	620100 620120 620100 620100	32,101 106,386 800 107,186 98,838 86,000	58,365
	JENNIFER NEWTON ASHLEY BENNETT JENNIFER NEWTON FINANCIAL ACCOUNTING VACANT VACANT VACANT BILLIE HILL	COMPLIANCE COORDINATOR CAREER SERVICE CONTROLLER ASSOCIATE CONTROLLER SENIOR ACCOUNTANT	Total	620100 620120 620100 620100 620100	32,101 106,386 800 107,186 98,838 86,000 87,460	58,365
	JENNIFER NEWTON ASHLEY BENNETT JENNIFER NEWTON FINANCIAL ACCOUNTING VACANT VACANT BILLIE HILL DEMETRICE WOODS	COMPLIANCE COORDINATOR CAREER SERVICE CONTROLLER ASSOCIATE CONTROLLER SENIOR ACCOUNTANT PROJECT/PROGRAM COORDINATOR	Total	620100 620120 620100 620100 620100 620100	32,101 106,386 800 107,186 98,838 86,000 87,460 53,060	58,365
	JENNIFER NEWTON ASHLEY BENNETT JENNIFER NEWTON FINANCIAL ACCOUNTING VACANT VACANT VACANT BILLIE HILL	COMPLIANCE COORDINATOR CAREER SERVICE CONTROLLER ASSOCIATE CONTROLLER SENIOR ACCOUNTANT	Total	620100 620120 620100 620100 620100	32,101 106,386 800 107,186 98,838 86,000 87,460	58,365
	JENNIFER NEWTON ASHLEY BENNETT JENNIFER NEWTON FINANCIAL ACCOUNTING VACANT VACANT BILLIE HILL DEMETRICE WOODS ALTA JONES	COMPLIANCE COORDINATOR CAREER SERVICE CONTROLLER ASSOCIATE CONTROLLER SENIOR ACCOUNTANT PROJECT/PROGRAM COORDINATOR FISCAL SUPPORT ANALYST	Total	620100 620120 620100 620100 620100 620100 620100	32,101 106,386 800 107,186 98,838 86,000 87,460 53,060 33,660	
	JENNIFER NEWTON ASHLEY BENNETT JENNIFER NEWTON FINANCIAL ACCOUNTING VACANT VACANT BILLIE HILL DEMETRICE WOODS ALTA JONES JONATHAN WYNN DIANA VAN ALLEN JENNIFER SPANGLER	COMPLIANCE COORDINATOR CAREER SERVICE CONTROLLER ASSOCIATE CONTROLLER SENIOR ACCOUNTANT PROJECT/PROGRAM COORDINATOR FISCAL SUPPORT ANALYST FISCAL SUPPORT ANALYST FISCAL SUPPORT ANALYST FISCAL SUPPORT ANALYST FISCAL SUPPORT ANALYST	Total	620100 620120 620100 620100 620100 620100 620100 620100 620100 620100	32,101 106,386 800 107,186 98,838 86,000 87,460 53,060 17,166 35,020 33,660	
	JENNIFER NEWTON ASHLEY BENNETT JENNIFER NEWTON FINANCIAL ACCOUNTING VACANT VACANT VACANT BILLIE HILL DEMETRICE WOODS ALTA JONES JONATHAN WYNN DIANA VAN ALLEN JENNIFER SPANGLER CRYSTAL KNIGHTS	COMPLIANCE COORDINATOR CAREER SERVICE CONTROLLER ASSOCIATE CONTROLLER SENIOR ACCOUNTANT PROJECT/PROGRAM COORDINATOR FISCAL SUPPORT ANALYST FISCAL SUPPORT ANALYST FISCAL SUPPORT ANALYST FISCAL SUPPORT ANALYST FISCAL SUPPORT ANALYST FISCAL SUPPORT ANALYST	Total	620100 620120 620100 620100 620100 620100 620100 620100 620100 620100 620100	32,101 106,386 800 107,186 98,838 86,000 87,460 53,060 33,660 17,166 35,020 33,660 35,020	
	JENNIFER NEWTON ASHLEY BENNETT JENNIFER NEWTON FINANCIAL ACCOUNTING VACANT VACANT BILLE HILL DEMETRICE WOODS ALTA JONES JONATHAN WYNN DIANA VAN ALLEN JENNIFER SPANGLER CRYSTAL KNIGHTS EMMA HARRIS	CONPLIANCE COORDINATOR CAREER SERVICE CONTROLLER ASSOCIATE CONTROLLER SENIOR ACCOUNTANT PROJECT/PROGRAM COORDINATOR FISCAL SUPPORT ANALYST FISCAL SUPPORT ANALYST ACCOUNTANT	Total	620100 620120 620100 620100 620100 620100 620100 620100 620100 620100 620100 620100	32,101 106,386 800 107,186 98,838 86,000 87,460 53,060 33,660 17,166 35,020 33,660 35,020 45,900	
	JENNIFER NEWTON ASHLEY BENNETT JENNIFER NEWTON FINANCIAL ACCOUNTING VACANT VACANT VACANT BILLIE HILL DEMETRICE WOODS ALTA JONES JONATHAN WYNN DIANA VAN ALLEN JENNIFER SPANGLER CRYSTAL KNIGHTS	COMPLIANCE COORDINATOR CAREER SERVICE CONTROLLER ASSOCIATE CONTROLLER SENIOR ACCOUNTANT PROJECT/PROGRAM COORDINATOR FISCAL SUPPORT ANALYST FISCAL SUPPORT ANALYST FISCAL SUPPORT ANALYST FISCAL SUPPORT ANALYST FISCAL SUPPORT ANALYST FISCAL SUPPORT ANALYST	Total	620100 620120 620100 620100 620100 620100 620100 620100 620100 620100 620100	32,101 106,386 800 107,186 98,838 86,000 87,460 53,060 33,660 17,166 35,020 33,660 35,020	
	JENNIFER NEWTON ASHLEY BENNETT JENNIFER NEWTON FINANCIAL ACCOUNTING VACANT VACANT VACANT BILLIE HILL DEMETRICE WOODS ALTA JONES JONATHAN WYNN DIANA VAN ALLEN JENNIFER SPANGLER CRYSTAL KNIGHTS EMMA HARRIS KRISTY RAMIREZ	COMPLIANCE COORDINATOR CAREER SERVICE CONTROLLER ASSOCIATE CONTROLLER SENIOR ACCOUNTANT PROJECT/PROGRAM COORDINATOR FISCAL SUPPORT ANALYST FISCAL SUPPORT ANALYST FISCAL SUPPORT ANALYST FISCAL SUPPORT ANALYST FISCAL SUPPORT ANALYST FISCAL SUPPORT ANALYST ACCOUNTANT ACCOUNTANT	Total	620100 620120 620100 620100 620100 620100 620100 620100 620100 620100 620100 620100	32,101 106,386 800 107,186 98,838 86,000 87,460 33,660 33,660 33,660 35,020 33,660 35,020 33,660 35,020 35,020 35,020	
	JENNIFER NEWTON ASHLEY BENNETT JENNIFER NEWTON FINANCIAL ACCOUNTING VACANT VACANT BILLE HILL DEMETRICE WOODS ALTA JONES JONATHAN WYNN DIANA VAN ALLEN JENNIFER SPANGLER CRYSTAL KNIGHTS EMMA HARRIS	CONPLIANCE COORDINATOR CAREER SERVICE CONTROLLER ASSOCIATE CONTROLLER SENIOR ACCOUNTANT PROJECT/PROGRAM COORDINATOR FISCAL SUPPORT ANALYST FISCAL SUPPORT ANALYST ACCOUNTANT	Total	620100 620120 620100 620100 620100 620100 620100 620100 620100 620100 620100 620100	32,101 106,386 800 107,186 98,838 86,000 87,460 53,060 33,660 33,660 35,020 33,660 35,020 45,900 45,900 571,684 1,500	
	JENNIFER NEWTON ASHLEY BENNETT JENNIFER NEWTON FINANCIAL ACCOUNTING VACANT VACANT VACANT BILLIE HILL DEMETRICE WOODS ALTA JONES JONATHAN WYNN DIANA VAN ALLEN JENNIFER SPANGLER CRYSTAL KNIGHTS EMMA HARRIS KRISTY RAMIREZ	COMPLIANCE COORDINATOR CAREER SERVICE CONTROLLER ASSOCIATE CONTROLLER SENIOR ACCOUNTANT PROJECT/PROGRAM COORDINATOR FISCAL SUPPORT ANALYST FISCAL SUPPORT ANALYST FISCAL SUPPORT ANALYST FISCAL SUPPORT ANALYST FISCAL SUPPORT ANALYST FISCAL SUPPORT ANALYST ACCOUNTANT ACCOUNTANT	Total	620100 620120 620100 620100 620100 620100 620100 620100 620100 620100 620100 620100	32,101 106,386 800 107,186 98,838 86,000 87,460 33,660 33,660 33,660 35,020 33,660 35,020 33,660 35,020 35,020 35,020	

VP FINANCE &				ACCT CODE	DEPT SALARY	TOTAL SALARY
ADMINISTRATION	INVENTORY JONATHAN WYNN CONSTANCE WHITE	FISCAL SUPPORT ANALYST INVENTORY CONTROL COORDINATOR		620100 620100	8,583 23,771 32,354	34,333 42,448
	CONSTANCE WHITE	CAREER SERVICE		620120	448	800
	PROCUREMENT & TRAVEL SERVICES		Total		32,802	
	CASSANDRA MCCUIEN-SMITH MEGHAN COWAN PAM GIBLET ADRIAN CASTELLANOS COLTON CLARK SHANNON LUCEY VACANT DARYL BABB VACANT DENISE FOWLER CASSANDRA MCCUIEN-SMITH DENISE FOWLER MEGHAN COWAN PAM GIBLET	DIRECTOR OF PROCUREMENT & TRAVEL SERVICES ASSISTANT DIRECTOR OF PROCUREMENT & TRAVEL SERVICES CONSTRUCTION & CONTRACT MANAGER TRAVEL & CARD SERVICES SUPERVISOR TRAVEL FISCAL SUPPORT ANALYST TRAVEL FISCAL SUPPORT ANALYST BUYER SUPERVISOR BUYER ADMINISTRATIVE SPECIALIST III CAREER SERVICE CAREER SERVICE CAREER SERVICE CAREER SERVICE		620100 620100 620100 620100 620100 620100 620100 620100 620100 620100 620120 620120 620120	100,815 63,672 61,550 53,040 17,860 35,020 42,448 40,800 <u>35,999</u> 503,204 1,500 1,200 800 1,000	35,020
			Total		4,500	
	STUDENT ACCOUNTS SANDRA OTT ALEX WILLIAMS LINDSY MILLER EUGENIA HADDICK LINDI DOYLE AUDREKA PETEN JASMINE MCNUTT CHERISH BONO	DIRECTOR OF STUDENT ACCOUNTS ASSISTANT DIRECTOR OF STUDENT ACCOUNTS THIRD PARTY COORDINATOR FISCAL SUPPORT ANALYST FISCAL SUPPORT ANALYST/HEAD CASHIER PROJECT SPECIALIST-HOUSING/STUDENT ACCOUNTS CASHIER CASHIER		620100 620100 620100 620100 620100 620100 620100 620100	80,971 49,877 35,020 38,667 35,020 26,599 31,200 <u>31,200</u> 328,554	53,198
	SANDRA OTT EUGENIA HADDICK LINDI DOYLE AUDREKA PETEN	CAREER SERVICE CAREER SERVICE CAREER SERVICE CAREER SERVICE	Total	620120 620120 620120 620120	1,000 1,000 800 500 3,300 331,854	1,000
	BOOKSTORE ASHLEY BENNETT	PROJECT ADMINISTRATOR		620100	13,132	58,365
		CONTINGENCY RESERVE		620150	28,192	,
			Total		41,324	

			ACCT CODE	DEPT SALARY	TOTAL SALARY
VP FINANCE &	GENERAL HOUSING MAINTENANCE		620100	27.745	450.050
ADMINISTRATION	KEVIN CARTER BRENDA GRAFF	ASSOCIATE VICE PRESIDENT FOR FACILITIES BUSINESS OPERATIONS MANAGER	620100 620100	37,715 25,500	150,858 51,000
					51,000
	PHILLIP GEORGE MARY FRISBY	ASSOCIATE DIRECTOR HOUSING AND MAINTENANCE CUSTODIAL SERVICES MANAGER	620100 620100	62,424 23,409	46,818
	TRACEY HUDSON	TIME KEEPING SUPERVISOR			
			620100	10,455	41,820
	ALICE BARNES	CUSTODIAL SUPERVISOR	620100	18,207	36,414
	LORI FORTE MICHAEL THOMPSON		620100	8,160 27,592	32,640
	MARK CLEMENTS	LOCK SHOP SUPERVISOR	620100	42,448	55,183
	MIARK CLEMENTS MICKEY MCCHRISTIAN	SKILLED TRADESMAN/LOCKSMITH HVAC SPECIALIST	620100	42,448 34,425	45.000
	DONNA GOODALL	HVAC SPECIALIST WORK ORDER TECHNICIAN	620100 620100	34,425 15,600	45,900 31,200
	JOHN VARNER	SKILLED TRADESMAN	620100	31,200	31,200
	RONALD MCFARLAND	SKILLED TRADESMAN	620100	37,333	
		SKILLED TRADESMAN	620100	31,200	
	HEATHER LAPINE	SKILLED TRADESMAN	620100	31,200	
	STANLEY WIEDOWER	SKILLED TRADESMAN	620100	34,817	
	JAMES SPICKARD	HVAC SPECIALIST	620100	35,114	46,818
	ROBERT FULMER	SKILLED TRADESMAN/LOCKSMITH	620100	42,448	
	GARY CROSS	SKILLED TRADESMAN	620100	31,212	41,616
	RYAN FRASER	SKILLED TRADESMAN	620100	23,877	47,754
	JOSEPH WILEY	SKILLED TRADESMEN PLUMBER	620100	46,818	
	ELISEO BARRIOS	SKILLED TRADES FOREMAN	620100	47,754	
	WARREN GRAY	SKILLED TRADES HELPER	620100	31,200	
		SKILLED TRADES SUPERVISOR HVAC	620100	48,815	
		INSTITUTIONAL SERVICES ASSISTANT	620100	31,200	
	MARIA VELASCO	INSTITUTIONAL SERVICES ASSISTANT	620100	31,200	
	VACANT	INSTITUTIONAL SERVICES ASSISTANT	620100	31,200	
	VACANT NICOLAS HOLLOWELL	INSTITUTIONAL SERVICES ASSISTANT INSTITUTIONAL SERVICES ASSISTANT	620100 620100	31,200	
				31,200	
	BERTHA ACOSTA OROZCO	INSTITUTIONAL SERVICES ASSISTANT	620100	31,200	
	MISTY TUCKER STANLEY TALLEY	INSTITUTIONAL SERVICES ASSISTANT	620100	31,200	
	AMANDA ACKERSON	INSTITUTIONAL SERVICES ASSISTANT INSTITUTIONAL SERVICES ASSISTANT	620100 620100	31,200 31,200	
	LISA MOSES	INSTITUTIONAL SERVICES ASSISTANT	620100	31,200	
	NICHOLAS ROGERS	INSTITUTIONAL SERVICES ASSISTANT	620100	31,200	
	VACANT	INSTITUTIONAL SERVICES ASSISTANT	620100	31,200	
	JODY BROCK	INSTITUTIONAL SERVICES ASSISTANT	620100	32,640	
	TWILA RUSSELL	ADMINISTRATIVE SPECIALIST III	620100	32,840	
	JON BLACK	INVENTORY CONTROL MANAGER	620100	31,200	
	Jon Bleek		020100	1,248,363	
	KEVIN CARTER	CAREER SERVICE	620120	250	1,000
	BRENDA GRAFF	CAREER SERVICE	620120	750	
	MARK CLEMENTS	CAREER SERVICE	620120	1,200	
	PHILLIP GEORGE	CAREER SERVICE	620120	800	
	MARY FRISBY	CAREER SERVICE	620120	750	
	ALICE BARNES	CAREER SERVICE	620120	750	
	ROBERT FULMER	CAREER SERVICE	620120	1,500	
	GARY CROSS	CAREER SERVICE	620120	600	
	LORI FORTE	CAREER SERVICE	620120	375	
	MICHAEL THOMPSON	CAREER SERVICE	620120	600	
	ELISEO BARRIOS	CAREER SERVICE	620120	1,000	
	RYAN FRASER	CAREER SERVICE	620120	750	
	NATHAN SWAFFAR	CAREER SERVICE	620120	1,200	
	MARIA VELASCO	CAREER SERVICE	620120	1,000	
	BERTHA ACOSTA OROZCO	CAREER SERVICE	620120	800	

VP FINANCE & ADMINISTRATION	STANLEY TALLEY JODY BROCK TWILA RUSSELL JON BLACK	CAREER SERVICE CAREER SERVICE CAREER SERVICE CAREER SERVICE		ACCT CODE 620120 620120 620120 620120	DEPT SALARY 1,000 1,000 1,000 1,000 16,325	TOTAL SALARY
		CONTINGENCY RESERVE		620150	1,800	
			Total		1,266,488	
	FOOD SERVICE CAFETERIA					
	ASHLEY BENNETT	PROJECT ADMINISTRATOR		620100	13,132	58,365
	JONATHAN WYNN	FISCAL SUPPORT ANALYST		620100	1,717	34,333
	CONSTANCE WHITE	INVENTORY CONTROL COORDINATOR		620100	3,820 18,669	42,448
	CONSTANCE WHITE	CAREER SERVICE		620120	72	800
		CONTINGENCY RESERVE		620150	409	
			Total		19,150	
				620100	100.015	
	JAMI RICHARDSON KEVIN STOWE	EXECUTIVE DIRECTOR OF COLLEGE SQUARE RETIREMENT CENTER ASSOCIATE DIRECTOR OF COLLEGE SQUARE RETIREMENT CENTER		620100 620100	100,815 72,828	
	CHANNING TAYLOR	ADMINISTRATIVE SPECIALIST III		620100	36,788	
	MARY CRAWFORD	DIRECTOR OF ACTIVITIES		620100	38,760	
	TONYA KEITH	FOOD SERVICE DIRECTOR		620100	42,840	
	TERESA LEE	COORDINATOR OF HOUSEKEEPING		620100	35,700	
	MELISSA BAGGETT	RESIDENTIAL CARE ASSISTANT		620100	31,200	
	JENNIFER STAGGS	RESIDENTIAL CARE ASSISTANT		620100	31,200	
	VACANT	RESIDENTIAL CARE ASSISTANT		620100	31,200	
	LUZ NEWMAN	RESIDENTIAL CARE ASSISTANT		620100	31,200	
	WILLIAM CRAWFORD	SKILLED TRADES HELPER		620100	32,640	
	DARRYL ENNIS	SKILLED TRADES SUPERVISOR		620100	49,187	
	ZANE PARKER	FOOD PREPARATION SUPERVISOR		620100	35,006	
	STEPHEN CARSON II	FOOD PREPARATION SUPERVISOR		620100	35,006	
	MONIC MURRAY	FOOD PREPARATION SUPERVISOR		620100	35,006	
	SHANEKA NEAL	FOOD PREPARATION SUPERVISOR		620100	35,006	
	PEGGY SEDGWICK	FOOD PREPARATION SPECIALIST		620100	31,200	
	JOHN MERGUIE	FOOD PREPARATION SPECIALIST		620100	31,200	
					736,782	
	KEVIN STOWE	CAREER SERVICE		620120	1,200	
	JAMI RICHARDSON	CAREER SERVICE		620120	1,200	
	TONYA KEITH	CAREER SERVICE		620120	1,200	
	MARY CRAWFORD	CAREER SERVICE		620120	1,000	
	LUZ NEWMAN	CAREER SERVICE		620120	1,000	
	DARRYL ENNIS	CAREER SERVICE		620120	1,200	
					6,800	
		CONTINGENCY RESERVE		620150	205	
			Total		743,787	
			DIVISION TOTAL		10,564,999	

				ACCT CODE	DEPT SALARY	TOTAL SALARY
VP STUDENT	DIVISION OF STUDENT AFFAIRS			620100	101 017	
AFFAIRS	ROBIN WILLIAMSON	VICE PRESIDENT FOR STUDENT AFFAIRS		620100	191,017	05 747
	WILLIAM STANTON	ASSISTANT VICE PRESIDENT FOR STUDENT AFFAIRS		620100	45,791	95,717
	WENDY HOLBROOK	ASSISTANT VICE PRESIDENT FOR ENGAGEMENT, LEADERSHIP & SERVICE		620100	95,717	
	TRACY MCGARRITY	OFFICE MANAGER		620100	35,720	
					368,245	
				620120	202	
	WILLIAM STANTON			620120	383	800
	WENDY HOLBROOK	CAREER SERVICE		620120	1,500	
	TRACY MCGARRITY	CAREER SERVICE		620120	800	
					2,683	
			Total		370,928	
	CAREER SERVICES		Totai		370,928	
	KATHERINE RICE CLAYBORN	EXECUTIVE DIRECTOR OF CAREER SERVICES		620100	88,861	
	SHERITA KERN	ASSOCIATE DIRECTOR OF CAREER SERVICES		620100	57,306	
	DENICHA KEMP	ASSISTANT DIRECTOR OF CAREER SERVICES		620100	44,571	
	CELINE EVANS-KENNARD	ASSISTANT DIRECTOR OF CAREER SERVICES		620100	44,371 41,133	
	TERESA MURPHY	HE INST PROGRAM COORDINATOR		620100		
	IERESA MURPHT			020100	35,196	
					267,067	
	DENICHA KEMP	CAREER SERVICE		620120	1,000	
	KATHERINE RICE CLAYBORN	CAREER SERVICE		620120	1,500	
	TERESA MURPHY	CAREER SERVICE		620120	800	
		CAREENSERVICE		020120	3,300	
					3,500	
			Total		270,367	
	COUNSELING CENTER					
	SUSAN SOBEL	DIRECTOR OF DEVELOPMENTAL SKILLS		620100	86,577	96,197
	JAMES GUINEE	DIRECTOR OF DEVELOPMENTAL SKILLS		620100	56,438	
	KIRSTEN DAVIS	STAFF COUNSELOR (9 MONTHS)		620100	35,550	
	REESA RAMSAHAI	STAFF PSYCHOLOGIST		620100	56,006	
	ALEXANDRI DAWSON	STAFF COUNSELOR		620100	47,338	
	TINA LIVINGSTON	STAFF COUNSELOR		620100	50,162	
	DAYLAN MOORE	STAFF COUNSELOR		620100	49,419	
	SUSANNAH MANNEY	STAFF COUNSELOR		620100	50,366	
	TERESA BURTON	ADMINISTRATIVE SPECIALIST III		620100	31,200	
	TAMMY BALLARD	ADMINISTRATIVE SPECIALIST III		620100	31,200	
					494,256	
	SUSAN SOBEL	CAREER SERVICE		620120	900	
	JAMES GUINEE	CAREER SERVICE		620120	1,500	
	REESA RAMSAHAI	CAREER SERVICE		620120	1,500	
	TINA LIVINGSTON	CAREER SERVICE		620120	800	
					4,700	
					100.056	
			Total		498,956	
	INTERNSHIPS & COOPERATIVE EDUCATION					
	KAREN SHAW	ASSOCIATE DIRECTOR OF INTERNSHIPS & COOPERATIVE EDUCATION		620100	57,306	
	KENDRA MARBLEY	ADMINISTRATIVE SPECIALIST III		620100	31,200	
				520100	88,506	
					30,500	
	KAREN SHAW	CAREER SERVICE		620120	800	
				020120	000	
			Total		89,306	
					,	

				ACCT CODE	DEPT SALARY	TOTAL SALARY
VP STUDENT AFFAIRS	DEAN OF STUDENTS KELLY OWENS	DEAN OF STUDENTS	6	620100	95,717	
AFFAINS	VENETA FRICKS	ASSOCIATE DEAN OF STUDENTS		520100 520100	63,672	
	VENERATINGKS	ASSOCIATE DEAL OF STODELATS	, c		159,389	
					100,000	
	KELLY OWENS	CAREER SERVICE	e	620120	1,200	
		То	tal		160,589	
	OFFICE OF ACCESSIBILITY RESOURCES & SERVICES			c20100	57.042	
	DORIS PIERCE ROBYN SMITH	DIRECTOR FOR OFFICE OF ACCESSIBILITY RESOURCES & SERVICES ASSOCIATE DIRECTOR FOR OFFICE OF ACCESSIBILITY RESOURCES & SERVICES		620100 620100	57,943 46,545	
	JOHN ORTIGO	ASSOCIATE DIRECTOR FOR OFFICE OF ACCESSIBILITY RESOURCES & SERVICES		620100 620100	39,999	
	LATOSHA HAYS	ACCOMMODATIONS COORDINATOR		620100	34,907	
	JACQUELINE EASLEY	ADMINISTRATIVE ASSISTANT		620100	31,200	
					210,594	
	DORIS PIERCE	CAREER SERVICE		620120	1,500	
	LATOSHA HAYS	CAREER SERVICE	e	620120	1,200	
					2,700	
			-1		212 204	
		Το	al		213,294	
	OARS TRANSPORTATION					
	WILLIAM BAKER	TRANSPORTATION/FOOD PANTRY COORDINATOR	e	620100	43,177	
		· · · <b>,</b> · · · · ·			-,	
	WILLIAM BAKER	CAREER SERVICE	e	620120	1,000	
		То	tal		44,177	
	STUDENT SUPPORT & RESOURCE CENTER					
	CASSANDRA WARD	ASSISTANT DIRECTOR	6	620100	42,448	
	ANJANETTE KERR	ADMINISTRATIVE SPECIALIST III		620100 620100	32,640	
			C	_	75,088	
					,	
	CASSANDRA WARD	CAREER SERVICE	e	620120	1,000	
		То	tal		76,088	
	BEAR EXPERIENCE ALEXANDRIA SMITH-TODD	ASSISTANT DIRECTOR FOR STUDENT AFFAIRS	F	620100	45,632	
			C	020100	43,032	
		Το	tal		45,632	
	OFFICE OF STUDENT ADVOCACY & COMMUNITY					
	ANGELA JACKSON	ASSOCIATE DEAN/DIRECTOR		620100	64,945	
	MARIA NEGRETE PADRON	ASSOCIATE DIRECTOR OF STUDENT ADVOCACY & COMMUNITY		620100	52,000	
	TRAVIS JOHNSON ANGELA WEBSTER	ASSISTANT DIRECTOR OF STUDENT ADVOCACY & COMMUNITY		620100 620100	46,818	
	ANGELA WEBSTER ELIZABETH GAYFIELD	ASSOCIATE VICE PRESIDENT FOR STUDENT AFFAIRS/ASSOCIATE PROFESSOR OFFICE MANAGER		620100 620100	114,317 37,745	
		OFFICE MANAGER	c		315,825	
					515,025	
	ANGELA JACKSON	CAREER SERVICE	e	620120	1,200	
	ANGELA WEBSTER	CAREER SERVICE		620120	1,000	
				-	2,200	
		Το	tal		318,025	

				ACCT CODE	DEPT SALARY	TOTAL SALARY
VP STUDENT AFFAIRS	<u>STUDENT LIFE</u> JACLYN AUSTIN	ASSOCIATE DEAN OF STUDENTS/DIRECTOR		620100	69,360	
AFFAINS	VACANT	ASSOCIATE DIRECTOR OF STUDENTS/DIRECTOR		620100	52,020	
	KYLEE HORN	ASSISTANT DEAN OF STUDENTS/ASSOCIATE DIRECTOR OF STUDENT LIFE		620100	46,818	
	AMANDA WATKINS	ADMINISTRATIVE SPECIALIST III		620100	31,200	
	TYLER JONES	ASSISTANT DIRECTOR OF STUDENT LIFE		620100	46,818	
				020100	246,216	
			Total		246,216	
	THOMAS COURTWAY RECREATION CENTER					
	RICHARD HAMMOND	DIRECTOR OF CAMPUS RECREATION & WELLNESS		620100	89,416	
	WILLIAM STANTON	ASSISTANT VICE PRESIDENT FOR STUDENT AFFAIRS		620100	49,926	95,717
	LOGAN WILE	ASSISTANT DIRECTOR OF INTRAMURALS & CLUB SPORTS		620100	39,168	48,960
	DEANNA FARNEY	ASSISTANT DIRECTOR OF FITNESS CENTER		620100	40,800	
	VACANT	SR. ASSOCIATE DIRECTOR		620100	65,000	
	EVAN JOHNSTON	ASSISTANT DIRECTOR OF AQUATICS/RISK MANAGEMENT		620100	39,265	
	VERGIE JACKSON	ASSISTANT DIRECTOR OF STUDENT WELLNESS & PROGRAMS		620100	40,800	
	ROBERT STINE	ASSISTANT DIRECTOR OF COPA/CHALLENGE COURSE		620100	27,481	45,801
	ANTHONY FILLIPPINO	ASSOCIATE DIRECTOR-PROGRAMS/COPA		620100	51,000	
	JACKIE FULMER	PROJECT COORDINATOR/ASSISTANT DIRECTOR-INTRAMURALS & RECREATION		620100	37,939	
	TERRY COLEMAN	INSTITUTIONAL SERVICES SUPERVISOR		620100	31,200	
	LAMARR GROOMS	INSTITUTIONAL SERVICES ASSISTANT		620100	31,200	
	EDMOND WALSH	INSTITUTIONAL SERVICES ASSISTANT		620100	31,200	
	ROBERT GOOD	INSTITUTIONAL SERVICES ASSISTANT		620100	31,200	
	SHERRY COOK	OFFICE MANAGER		620100	28,865	36,081
					,	
	WILLIAM STANTON	CAREER SERVICE		620120	416	800
	LOGAN WILE	CAREER SERVICE		620120	640	
	RICHARD HAMMOND	CAREER SERVICE		620120	800	
	ANTHONY FILLIPPINO	CAREER SERVICE		620120	800	
	JACKIE FULMER	CAREER SERVICE		620120	1,500	
	EDMOND WALSH	CAREER SERVICE		620120	800	
	SHERRY COOK	CAREER SERVICE		620120	960	
					5,916	
		SHIFT DIFFERENTIAL		620122	3,190	
		Reserve		620150	4,706	
			Total		648,272	
	J.D. FARRIS FIELDS ROBERT STINE	ASSISTANT DIRECTOR OF COPA/CHALLENGE COURSE		620100	18,320	45,801
			Total		18,320	
	INTRAMURALS LOGAN WILE	ASSISTANT DIRECTOR OF INTRAMURALS & CLUB SPORTS		620100	0 702	49.000
					9,792	48,960
	SHERRY COOK	OFFICE MANAGER		620100	7,216	36,081
	LOGAN WILE	CAREER SERVICE		620120	160	800
	SHERRY COOK	CAREER SERVICE		620120	240	1,200
	SHERRY COOK	CALLER JERVICE		020120	400	1,200
			Total		17,408	
					,	

VP STUDENT	RONNIE WILLIAMS STUDENT CENTER			ACCT CODE	DEPT SALARY	TOTAL SALARY
AFFAIRS	KENDRA REGEHR	EXECUTIVE DIRECTOR OF RONNIE WILLIAMS STUDENT CENTER		620100	82,620	
	ROBERT MASSINGILL	COORDINATOR OF STUDENT ACTIVITIES BOARD		620100	40,800	
	TIFFANY TURNER	ASSISTANT DIRECTOR OF OPERATIONS/SGA ADVISOR		620100	60,180	
	MARILYN SHURLEY	DIRECTOR OF FIRST YEAR EXPERIENCE		620100	61,200	
	GARTH CLAYBORN	ASSISTANT DIRECTOR OF FIRST YEAR EXPERIENCE		620100	47,754	
	JARED WOOD	ASSISTANT DIRECTOR OF TECHNOLOGY & PROMOTIONS		620100	59,533	
	LISA PFRENGER	ASSISTANT DIRECTOR FOR SCHEDULING AND CLIENT RELATIONS		620100	46,818	
	ROBERT WASHINGTON	INSTITUTIONAL SERVICES ASSISTANT		620100	31,200	
	CHARLOTTE HUCKABAY	INSTITUTIONAL SERVICES SUPERVISOR		620100	32,640	
	DIANE O'BRIEN HUNTER HUCKABAY	INSTITUTIONAL SERVICES ASSISTANT INSTITUTIONAL SERVICES ASSISTANT		620100 620100	31,200 31,200	
	HEATHER GERARD	ADMINISTRATIVE SPECIALIST III		620100	31,200	
	VACANT	ADMINISTRATIVE SPECIALIST III		620100	20,280	31,200
	VACAN			020100	581,125	51,200
	KENDRA REGEHR	CAREER SERVICE		620120	1,500	
	MARILYN SHURLEY	CAREER SERVICE		620120	1,000	
	GARTH CLAYBORN	CAREER SERVICE		620120	800	
	JARED WOOD	CAREER SERVICE		620120	800	
	CHARLOTTE HUCKABAY	CAREER SERVICE		620120	1,200 5,300	
		SHIFT DIFFERENTIAL		620122	1,000	
		CONTINGENCY RESERVE		620150	10,311	
			<b>T</b> -4-1		597,736	
			Total		597,736	
	FIRST YEAR EXPERIENCE					
	VACANT	ADMINISTRATIVE SPECIALIST III		620100	10,920	31,200
			Total		10,920	
	DR. PASTOR STUDENT HEALTH CLINIC					
	SANDRA CHILDRESS	PROJECT/PROGRAM DIRECTOR		620100	90,327	
	SUSAN SOBEL	DIRECTOR-COUNSELING CENTER		620100	9,620	96,197
	STEPHANIE HINSLEY	OPERATIONS MANAGER		620100	60,867	
	DAWN KASPER	OFFICE LEAD		620100	34,272	
	VIRGINIA HENSLEY-SEAMON	ADVANCED PRACTICE NURSE		620100	93,198	
	AMY DALLAS VACANT	ADVANCED PRACTICE NURSE		620100	85,680	
	KAYCEE HESS	ADVANCED PRACTICE NURSE (10 MONTHS) ADVANCED PRACTICE NURSE		620100 620100	78,186 87,394	
	SUSAN BURGESS	HEALTH SERVICES SPECIALIST II		620100	31,200	
	CINDY FREEMAN	LICENSED PRACTICAL NURSE		620100	40,998	
	VERONICA MAKEPEACE	LICENSED PRACTICAL NURSE		620100	40,962	
	SANDRA KEMP	LICENSED PRACTICAL NURSE		620100	42,294	
	APRIL LYNCH	X-RAY/LABORATORY TECHNICIAN		620100	51,000	
	CHRISTINA BERGMANN	MEDICAL TECHNOLOGIST		620100	33,216	
					779,214	
	SANDRA CHILDRESS	CAREER SERVICE		620120	1,200	
	SUSAN SOBEL			620120	100	1,000
	STEPHANIE HINSLEY			620120	800	
	VIRGINIA HENSLEY-SEAMON	CAREER SERVICE		620120	800	
	AMBER HARRELL	CAREER SERVICE		620120	1,000	

VP STUDENT AFFAIRS	CINDY FREEMAN VERONICA MAKEPEACE SANDRA KEMP CHRISTINA BERGMANN	CAREER SERVICE CAREER SERVICE CAREER SERVICE CAREER SERVICE		ACCT CODE 620120 620120 620120 620120	DEPT SALARY 800 1,000 1,500 1,000 8,200	TOTAL SALARY
		NON-CLASSIFIED PART-TIME		620115	2,597	
			Total		790,011	
	POST OFFICE JAMES HAYES STEPHEN HILL RICHARD SUITS	FACILITY MANAGER I MAIL SERVICES ASSISTANT MAIL SERVICES COORDINATOR		620100 620100 620100	35,700 31,200 <u>31,200</u> 98,100	
	STEPHEN HILL RICHARD SUITS JAMES HAYES	CAREER SERVICE CAREER SERVICE CAREER SERVICE		620120 620120 620120	1,000 800 <u>1,500</u> 3,300	
			Total		101,400	
	RADIO STATION STEVEN OWENS	DIRECTOR OF BROADCAST SERVICES		620100	48,195	
	STEVEN OWENS	CAREER SERVICE		620120	1,000	
			Total		49,195	
	HOUSING OFFICE STEPHANIE MCBRAYER ABIGAIL MCGUIRE CRAIG SEAGER HEATHER ROMINE RICKY HARRIS NECHELE MCCLINTON MYRON KUYKENDALL AUDREKA PETEN MICHAEL GIRDLER CARLA RAINS SHARON BROWN KENDRA ERICKSON FAITH EARL JULIANNE MERGUIE MELANIE BIGGS NAKIYA BAXTER JONATHAN WYNN CONSTANCE WHITE	ASSOCIATE VICE PRESIDENT FOR STUDENT AFFAIRS ASSOCIATE DIRECTOR FOR HOUSING OPERATIONS DIRECTOR FOR RESIDENCE LIFE DIRECTOR OF BEARCARD & HOUSING OPERATIONS ASSOCIATE DIRECTOR FOR RESIDENCE LIFE ASSOCIATE DIRECTOR FOR RESIDENCE LIFE PROJECT SPECIALIST-HOUSING/STUDENT ACCOUNTS SYSTEM ADMINISTRATOR FISCAL SUPPORT ANALYST RESIDENCE LIFE COORDINATOR RESIDENCE LIFE COORDINATOR RESIDENCE LIFE COORDINATOR HOUSING ASSIGNMENT COORDINATOR HOUSING ASSIGNMENT COORDINATOR FISCAL SUPPORT ANALYST INVENTORY CONTROL COORDINATOR		620100 620100 620100 620100 620100 620100 620100 620100 620100 620100 620100 620100 620100 620100 620100	135,304 41,616 77,998 26,977 50,938 50,938 26,599 58,140 38,523 44,766 44,766 44,766 44,766 34,907 34,170 6,867 14,857 827,836	77,078 53,198 34,333 42,448
	STEPHANIE MCBRAYER HEATHER ROMINE AUDREKA PETEN	CAREER SERVICE CAREER SERVICE CAREER SERVICE		620120 620120 620120	1,500 350 500	1,000 1,000

VP STUDENT AFFAIRS	CARLA RAINS CRAIG SEAGER CONSTANCE WHITE	CAREER SERVICE CAREER SERVICE CAREER SERVICE		ACCT CODE 620120 620120 620120	DEPT SALARY 800 1,000 280 4,430	TOTAL SALARY 800
		CONTINGENCY RESERVE	Total	620150	769 833,035	
			Total		655,055	
	BEARCARD SYSTEM HEATHER ROMINE CHRISTOPHER ALLEN EMILY TARVIN	DIRECTOR OF BEARCARD & HOUSING OPERATIONS BEARCARD SYSTEM ADMINISTRATOR ADMINISTRATIVE SPECIALIST III		620100 620100 620100	50,101 45,900 <u>31,200</u> 127,201	77,078
	HEATHER ROMINE	CAREER SERVICE		620120	650	1,000
			Total		127,851	
		DI	VISION TOTAL		5,527,726	

			ACCT	DEPT TOT	
VP INSTITUTIONAL	VICE PRESIDENT FOR INSTITUTIONAL ADVANCEMENT		CODE	SALARY SALA	<b>ARY</b>
ADVANCEMENT	MARY LACKIE	VICE PRESIDENT FOR INSTITUTIONAL ADVANCEMENT	620100	189,425	
	MARY LACKIE	CAREER SERVICE	620120	1,500	
			Total	190,925	

DAN SHOFNER	ASSOCIATE VICE PRESIDENT OF CAMPAIGN & DEVELOPMENT	620100	108,243	
AUL GATLING	SENIOR DIRECTOR OF NW ARKANSAS ENGAGEMENT	620100	73,440	
YNTHIA ALLISON	EXECUTIVE DIRECTOR OF ADVANCEMENT SERVICES	620100	74,285	
RADLEY TEAGUE	DIRECTOR OF AVIATION/SR ATHLETIC ADVISOR	620100	61,193	187,364
ENNIFER BOYETT	DIRECTOR OF CAMPAIGN COMMUNICATIONS	620100	53,060	
OHN REAVES	ASSISTANT ATHLETIC DIRECTOR FOR DEVELOPMENT	620100	59,160	
IORGAN CAMP	DIRECTOR OF DEVELOPMENT	620100	21,311	45,900
IOLLIE HENAGER SEMINARIO	SENIOR DIRECTOR OF DEVELOPMENT/FOUNDATION RELATIONS	620100	37,142	72,828
IEATHER ZIMMERMAN	SENIOR DIRECTOR OF DEVELOPMENT	620100	37,885	74,285
ACANT	SENIOR DIRECTOR OF DEVELOPMENT	620100	37,885	74,285
MMA ROBERTS	ASSISTANT DIRECTOR OF ADVANCEMENT SERVICES	620100	43,297	
MY PATTERSON	SENIOR DIRECTOR OF DEVELOPMENT	620100	37,142	72,828
ETH ADAIR	DIRECTOR OF DONOR RELATIONS & EVENTS	620100	56,547	
IORGAN DRAYTON	SENIOR DIRECTOR OF DEVELOPMENT	620100	37,885	74,285
IALEY FOWLER	SENIOR DIRECTOR OF ANNUAL GIVING	620100	75,771	
HILIP WHITING	ATHLETIC DIRECTOR	620100	44,625	178,500
IATHAN BROWN	HEAD COACH FOOTBALL	620100	40,055	228,888
ELISSA SCOTT	PROSPECT MANAGEMENT & RESEARCH COORDINATOR	620100	42,216	
IELISSA WAX	BUILDING ADMINISTRATOR	620100	36,518	
			977,660	
ENNIFER BOYETT	CAREER SERVICE	620120	1,200	
DAN SHOFNER	CAREER SERVICE	620120	1,000	
HILIP WHITING	CAREER SERVICE	620120	200	800
ETH ADAIR	CAREER SERVICE	620120	800	
IALEY FOWLER	CAREER SERVICE	620120	1,000	
RADLEY TEAGUE	CAREER SERVICE	620120	327	1,000
IATHAN BROWN	CAREER SERVICE	620120	175	1,000
			4,702	
		Total	982,362	

OFFICE OF LEGACY PLANNING           KENNETH BISSELL         ASSISTANT VICE PRESIDENT OF LEGACY PLANNING	620100	94,860
	Total	94,860
OFFICE OF ALUMNI RELATIONS         ALISON TAYLOR       EXECUTIVE DIRECTOR OF ALUMNI RELATIONS         RACHEL ROSS       DIRECTOR OF ALUMNI ENGAGEMENT	620100 620100	78,856
ALISON TAYLOR CAREER SERVICE	620120	126,610 1,000

**Total** 127,610

			ACC		TOTAL SALARY
VP INSTITUTIONAL	UNIVERSITY MARKETING & COMMUNICATIONS				
ADVANCEMENT	MARK HEFFINGTON	EXECUTIVE DIRECTOR OF MARKETING & COMMUNICATIONS	6203		
	RILEY MATHENY	DIRECTOR OF BRANDING & CREATIVE SERVICES	6203		
	VACANT	DIRECTOR OF COMMUNICATIONS	6203		
	ELIZABETH OLREE	GRAPHIC DESIGNER	6203	.00 42,448	
	ERICA RUBLE	DIRECTOR OF OPERATIONS & FINANCE	6203	.00 53,040	
	ALYSSA SPARKS	DIGITAL MEDIA SPECIALIST	6203	.00 46,818	
	VACANT	FRONT END WEBB DEVELOPER	6203	.00 51,000	
	VACANT	PHOTOGRAPHER	6203	.00 45,025	
	JOSEPH CRAIN	MEDIA PRODUCER/VIDEOGRAPHER	6203	.00 41,673	
	JENNIFER MCCUNE	WRITER/EDITOR	6203	.00 37,142	
	CHASE BECVAR	DIRECTOR OF CREATIVE SERVICES FOR ATHLETICS	6203	00 16,262	45,900
	RYAN THIELE	ASSISTANT SPORTS INFORMATION DIRECTOR	6203	.00 12,979	38,378
	VACANT	ASSISTANT DIRECTOR FOR MEDIA RELATIONS	6203	.00 6,712	59,293
				551,640	
	MARK HEFFINGTON	CAREER SERVICE	6202	20 1,200	
	ERICA RUBLE	CAREER SERVICE	6203	20 1,000	
	JENNIFER MCCUNE	CAREER SERVICE	6203	20 1,000	
				3,200	
			Total	554,840	
			DIVISION TOTAL	1,950,597	

			ACCT CODE	DEPT SALARY	TOTAL SALARY
VP INFORMATION TECHNOLOGY	VICE PRESIDENT INFORMATION TECHNOLOGY BASE SALARY DOES NOT INCLUDE SHIFT				
TECHNOLOGY	TREVOR SEIFERT	VICE PRESIDENT/CHIEF INFORMATION OFFICER	620100	189,425	
	TERRY BREWER	DIRECTOR OF COMPUTER SERVICES	620100	101,292	
	KEVIN CARMICAL	DIRECTOR OF COMPOTER SERVICES	620100	78,593	
	WAYNE LUNSFORD	DIRECTOR OF NETWORKING	620100	76,708	
	TIM ROACH	DIRECTOR OF PROGRAM MANAGEMENT	620100	83,836	
	TONYA MCKINNEY	PROJECT/PROGRAM SPECIALIST	620100	70,389	
	JASON COLE	DIRECTOR OF DATA CENTER & APPLICATIONS	620100	87,002	
	SCOTT WEAVER	SYSTEM ADMINISTRATOR - DIRECTORY SERVICES	620100	62,478	
	CORDELL DIELMANN	MANAGER OF USER SUPPORT	620100	72,614	
	MICHAEL WIDENER	SYSTEMS ADMINISTRATOR - DIRECTORY SERVICES	620100	56,277	
	ERIC JENKINSON	APPLICATIONS ADMINISTRATOR	620100	64,984	
	JOHN BLACK	SYSTEM ADMINISTRATOR	620100	56,100	
	SUSAN HALL	SYSTEMS ANALYST	620100	60,198	
	JONATHAN RAUCH	NETWORK SUPPORT ANALYST	620100	52,020	
	TEDRICK JOHNSON	NETWORK SUPPORT ANALYST	620100	59,821	
	MATTHEW MARTENS	INFORMATION SECURITY ANALYST	620100	54,590	
	KENNETH HOYT	FIELD TECHNICIAN	620100	44,326	
	AMY WATKINS	INFORMATION TECHNOLOGY FIELD TECHNICIAN	620100	39,542	
	LEE STEVENS	ERP SYSTEM ADMINISTRATOR	620100	85,999	
	TINA WELLS	DATABASE ADMINISTRATOR	620100	61,844	
	JEREMY BULLOCK	SENIOR SOFTWARE SUPPORT SPECIALIST	620100	61,800	
	O'NEAL PAYNE	LEAD WIRELESS NETWORK ENGINEER	620100	58,765	
	ALLEN HANEY	WIRELESS NETWORK ENGINEER	620100	51,787	
	KERMIT BAKER	SYSTEMS ADMINISTRATOR I	620100	56,096	
	RICKY GREEN	LEAD NETWORK ENGINEER	620100	70,727	
	MICHAEL WARHURST	NETWORK ENGINEER	620100	52,423	
	DOUG TISTLE	SOFTWARE SUPPORT ANALYST	620100	57,171	
	CHRISTOPHER LAXTON	SOFTWARE SUPPORT ANALYST	620100	53,081	
	PAIGE DUTTON	DIRECTORY SERVICES ADMINISTRATOR	620100	50,490	
	MICHAEL DEERE	ESPN DIRECTOR	620100	45,900	
	JOHN REMPE	FIELD TECHNICIAN	620100	39,770	
	YANNICE KONYAOLE	HELP DESK TECHNICIAN	620100	35,421	
	ANITA MAHATHAY	HELP DESK TECHNICIAN	620100	36,951	
	DYLAN SPEARMAN	HELP DESK TECHNICIAN	620100	35,421	
	TOBY PATRICK	COMPUTER SUPPORT TECHNICIAN	620100	37,182	
	ROBERT BLAND	COMPUTER SUPPORT TECHNICIAN	620100	39,393	
	ZAKARIAH THOMPSON	COMPUTER HELP DESK TECHNICIAN	620100	35,421	
	JEFFREY BYRD	HELP DESK TECHNICIAN	620100	35,676	
	JAMIE ROSE	IT FIELD TECH FOR COLLEGE OF ARTS, HUMANITIES, AND SOCIAL SCIENCES (CAHSS)	620100	39,542	
	JOCELYN WHITE	SOFTWARE SUPPORT SPECIALIST	620100	47,488	
	JEFFREY GUNNELL KELLY WHITE	SOFTWARE SUPPORT ANALYST ADMINISTRATIVE SPECIALIST III	620100 620100	52,020 31,200	
	KELLT WHITE		620100	2,481,763	
				2,401,705	
	TERRY BREWER	CAREER SERVICE	620120	1,500	
	KEVIN CARMICAL	CAREER SERVICE	620120	1,500	
	WAYNE LUNSFORD	CAREER SERVICE	620120	1,500	
	TONYA MCKINNEY	CAREER SERVICE	620120	1,500	
	JASON COLE	CAREER SERVICE	620120	1,200	
	SCOTT WEAVER	CAREER SERVICE	620120	800	
	CORDELL DIELMANN	CAREER SERVICE	620120	1,200	
	JOHN BLACK	CAREER SERVICE	620120	1,000	
	SUSAN HALL	CAREER SERVICE	620120	1,500	
	TEDRICK JOHNSON	CAREER SERVICE	620120	1,200	

VP INFORMATION TECHNOLOGY	KENNETH HOYT LEE STEVENS TINA WELLS JEREMY BULLOCK O'NEAL PAYNE MICHAEL WARHURST DOUG TISTLE TOBY PATRICK ROBERT BLAND JOCELYN WHITE	CAREER SERVICE CAREER SERVICE		ACCT CODE 620120 620120 620120 620120 620120 620120 620120 620120 620120 620120	DEPT SALARY 800 1,500 1,200 1,500 1,500 1,000 1,000 1,200 1,200 24,300	TOTAL SALARY
			Total		2,508,563	
	MATTHEW TANNER	CLASSROOM TECHNOLOGY COORDINATOR		620100	47,797	
	MATTHEW TANNER	CAREER SERVICE		620120	1,200	
			Total		48,997	
			DIVISION TOTAL		2,557,560	

				ACCT CODE	DEPT SALARY	TOTAL SALARY
ATHLETIC DIRECTOR	ATHLETICS ADMINISTRATION					
	PHILIP WHITING	ATHLETIC DIRECTOR		620100	133,875	178,500
	DAVID STRICKLAND	CLINICAL INSTRUCTOR II/ATHLETIC TRAINER		620100	7,142	73,784
	MORGAN CAMP	DIRECTOR OF DEVELOPMENT		620100	24,589	45,900
	COLTON CLARK	TRAVEL FISCAL SUPPORT ANALYST		620100	17,160	35,020
	GARRETT RIMMER	ATHLETICS TICKET MANAGER		620100	45,900	
	JESSICA TAYLOR	ASSOCIATE ATHLETIC DIRECTOR/SWA		620100	61,200	
	ASHLEY RIBA ZACHARY BRADY	FISCAL SUPPORT SPECIALIST DIRECTOR OF EQUIPMENT OPERATIONS		620100 620100	41,616 47,322	
	KRISTEN OITKER	DIRECTOR OF EQUIPMENT OPERATIONS DIRECTOR OF MARKETING & PROMOTIONS		620100	47,322 45,900	
	FELICIA LEONARD	ADMINISTRATIVE SPECIALIST III		620100	43,900 33,109	
	FELICIA LEONARD			620100	457,813	
					437,813	
	PHILIP WHITING	CAREER SERVICE		620120	600	800
	FELICIA LEONARD	CAREER SERVICE		620120	1,200	000
				-	1,800	
					,	
		CONTINGENCY RESERVE		620150	2,080	
		TEAM PHYSICIAN		620115	6,000	
		CONTINGENCY RESERVE		620130	85,000	
			Total		552,693	
			TOLAI		332,093	
	ATHLETIC TRAINERS					
	BLAKE HOCKADAY	ATHLETIC TRAINER		620100	52,020	
	SARAH EVANS	ATHLETIC TRAINER		620100	51,000	
	JONATHAN HULL	ATHLETIC TRAINER		620100	52,020	
	VACANT	ATHLETIC TRAINER		620100	50,000	
				-	205,040	
			Total		205,040	
	WOMENS STRENGTH TRAINING					
	VACANT	ASSISTANT STRENGTH AND CONDITIONING COACH		620100	31,200	
	LOGAN OLSON-SANDERS	ASSISTANT STRENGTH AND CONDITIONING COACH		620100	31,200	
					62,400	
			Total		62,400	
	STUNT			620400		
	ALYSSA GOODPASTER	HEAD COACH STUNT		620100	42,448	
			Total		42,448	
	SPORTS INFORMATION					
	VACANT	ASSISTANT DIRECTOR FOR MEDIA RELATIONS		620100	52,581	59,293
	CHASE BECVAR	DIRECTOR OF CREATIVE SERVICES FOR ATHLETICS		620100	29,638	45,900
	RYAN THIELE	ASSISTANT SPORTS INFORMATION DIRECTOR		620100	25,399	38,378
					107,618	,
			Total		107,618	
	STADIUM					
	VACANT	SR ASSISTANT ATHLETIC DIR/OPERATIONS		620100	38,267	76,534
	GUNNAR BOYKIN	ASSISTANT COACH FOOTBALL		620100	27,662	55,324
					65,929	

ATHLETIC DIRECTOR	GUNNAR BOYKIN	CAREER SERVICE		ACCT CODE 620120	DEPT SALARY 400	TOTAL SALARY 800
		ELECTRICIAN		620115	1,020	
			Total		67,349	
	STRENGTH & CONDITIONING					
	ALEX FOTIOO	HEAD COACH		620100	60,635	
	ALEX FOTIOO	CAREER SERVICE		620120	800	
		NON-CLASSIFIED RESERVE		620150	989	
			Total		62,424	
	FOOTBALL					
	NATHAN BROWN	HEAD COACH FOOTBALL		620100	188,833	228,888
	CHASE FOURCADE	ASSISTANT COACH FOOTBALL		620100	48,450	
	WILLIAMS KENNEDY	ASSISTANT COACH FOOTBALL		620100	40,800	
	TONY DAVIS	ASSISTANT COACH FOOTBALL		620100	54,663	
	BLAZE BARISTA	ASSISTANT COACH FOOTBALL		620100	40,800	
	CHAD WILLIAMS	ASSISTANT COACH FOOTBALL		620100	102,000	
	KENNETH COLLUMS	ASSISTANT COACH FOOTBALL		620100	59,160	
	WALKER ASHBURN	ASSISTANT COACH FOOTBALL		620100	31,836	
	KRISTEN TRAMMELL	ASSISTANT COACH FOOTBALL		620100	35,718	
	JAKE WALKER	ASSISTANT COACH FOOTBALL		620100	31,212	
	RYAN LAJEUNESSE	ASSISTANT COACH FOOTBALL/DIRECTOR OF PLAYER DEVELOPEMENT		620100	31,200	
	JUSTIN WITCHER	ASSISTANT COACH FOOTBALL/DIRECTOR OF OPERATIONS		620100	31,200	
	GUNNAR BOYKIN	ASSISTANT COACH FOOTBALL/COORDINATOR		620100	27,662	55,324
	STEPHANIE CRAIN	ADMINISTRATIVE SPECIALIST III		620100	32,236	
					755,770	
	NATHAN BROWN	CAREER SERVICE		620120	825	1,000
	TONY DAVIS	CAREER SERVICE		620120	800	
	KENNETH COLLUMS	CAREER SERVICE		620120	800	
	GUNNAR BOYKIN	CAREER SERVICE		620120	400	800
	STEPHANIE CRAIN	CAREER SERVICE		620120	1,500	
					4,325	
		NON-CLASSIFIED PART-TIME		620115	867	
		NON-CLASSIFIED RESERVES		620150	89,294	
			Total		850,256	
	BASKETBALL - MEN			620100	208 060	
	JOHN SHULMAN MAX SHULMAN	HEAD COACH BASKETBALL ASSOCIATE HEAD COACH BASKETBALL		620100 620100	208,080 52,020	
	MAX SHULMAN EZRA PINZUR	ASSOCIATE HEAD COACH BASKETBALL ASSISTANT COACH BASKETBALL		620100		
		ASSISTANT COACH BASKETBALL ASSISTANT COACH BASKETBALL		620100	52,020	
	BROCK WIDDERS				54,121	
	RYAN MONTGOMERY	ASSISTANT COACH BASKETBALL		620100	52,020	
					418,261	

Total

418,261

			ACCT CODE	DEPT SALARY	TOTAL SALARY
ATHLETIC DIRECTOR	BASEBALL - MEN NICK HARLAN	HEAD COACH BASEBALL	620100	93,986	
	DAKOTA DAVENPORT	ASSISTANT COACH BASEBALL	620100	52,000	
	CURTIS KELLOGG	ASSISTANT COACH BASEBALL	620100	31,200	
				177,186	
	NICK HARLAN	CAREER SERVICE	620120	800	
		Tota		177,986	
	TRACK & FIELD/CROSS COUNTRY - MEN				
	JOSEY WEAVER	HEAD COACH MENS & WOMENS TRACK & FIELD/CROSS COUNTRY	620100	42,449	84,897
	DEREK JACOBUS	ASSISTANT COACH MENS & WOMENS TRACK & FIELD/CROSS COUNTRY	620100	22,286	44,571
	MICHAEL MCGRUDER	ASSISTANT COACH MENS & WOMENS TRACK & FIELD/CROSS COUNTRY	620100	25,469	50,938
	RYAN DAVIS	ASSISTANT COACH MENS & WOMENS TRACK & FIELD/CROSS COUNTRY	620100	21,849	43,697
				112,053	
		Tota		112,053	
	GOLF - MEN				
	VACANT	HEAD COACH GOLF	620100	66,300	
		Tota		66,300	
	SOCCER - MEN				
	KYLE SEGEBART	HEAD COACH SOCCER	620100	60,489	
	NICHOLAS DOYLE	ASSISTANT COACH SOCCER	620100	37,673	
	WILLIE MONTGOMERY	ASSISTANT COACH SOCCER	620100	31,836	
				129,998	
		Tota		129,998	
	BASKETBALL - WOMEN				
	ANTHONY KEMPER	HEAD COACH WOMENS BASKETBALL	620100	166,260	
	HAILEY ESTES	ASSISTANT COACH WOMENS BASKETBALL	620100	33,959	
	TANAEYA KING	ASSISTANT COACH WOMENS BASKETBALL	620100	53,060	
	KAITLYN PACHOLKE	ASSISTANT COACH WOMENS BASKETBALL/RECRUITING COORDINATOR	620100	72,162	
				325,441	
		NON-CLASSIFIED RESERVES	620150	3,060	
		Tota		328,501	
	SOFTBALL - WOMEN				
	JENNIFER PARSONS	HEAD COACH SOFTBALL	620100	78,030	
	KAYLA LUCAS	ASSISTANT COACH SOFTBALL	620100	55,141	
	HOLLY STEWART	ASSISTANT COACH SOFTBALL	620100	36,414	
				169,585	
	JENNIFER PARSONS	CAREER SERVICE	620120	800	
		Tota		170,385	
	TRACK & FIELD/CROSS COUNTRY - WOMEN				
	JOSEY WEAVER	HEAD COACH MENS & WOMENS TRACK & FIELD/CROSS COUNTRY	620100	42,448	84,897
	DEREK JACOBUS	ASSISTANT COACH MENS & WOMENS TRACK & FIELD/CROSS COUNTRY	620100	22,285	44,571

ATHLETIC DIRECTOR	MICHAEL MCGRUDER RYAN DAVIS	ASSISTANT COACH MENS & WOMENS TRACK & FIELD/CROSS COUNTRY ASSISTANT COACH MENS & WOMENS TRACK & FIELD/CROSS COUNTRY	ACCT CODE 620100 620100	DEPT SALARY 25,469 21,848 112,050	<b>TOTAL</b> <b>SALARY</b> 50,938 43,697
		NON-CLASSIFIED PART TIME	620115	400	
	GOLF - WOMEN	Tota	I	112,450	
	SUMMAR ROACHELL	HEAD COACH WOMENS GOLF	620100	67,626 67,626	
	SOCCER - WOMEN JEREMY BISHOP	HEAD COACH WOMENS SOCCER	620100	62,460	
	DEREK NICHOLS	ASSISTANT COACH WOMENS SOCCER/INSTRUCTOR	620100	46,838	
	JEREMY BISHOP	CAREER SERVICE	620120	1,000	
	DEREK NICHOLS	CAREER SERVICE	620120	800	
				1,800	
		Tota	I	111,098	
	TENNIS - WOMEN				
	CASEY WHARTON	HEAD COACH WOMENS TENNIS/INSTRUCTOR	620100	44,571	
	CASEY WHARTON	CAREER SERVICE	620120	800	
		Tota	I	45,371	
	VOLLEYBALL - WOMEN				
	JOHN NEWBERRY	HEAD COACH VOLLEYBALL	620100	64,945	
	KENNEDEY JOHNSON VACANT	ASSISTANT COACH VOLLEYBALL ASSISTANT COACH VOLLEYBALL	620100 620100	41,616 46,818	
	VACANI		620100	153,379	
	JOHN NEWBERRY	CAREER SERVICE	620120	800	
		Tota	I	154,179	
	BEACH VOLLEYBALL				
	AVERY THIBODEAUX	HEAD COACH BEACH VOLLEYBALL	620100	41,616	
		Tota	I	41,616	
		DIVISION TOTA		3,886,052	

## SALARY INDEX

TITLE	PAGE
AACSB SUPPORT	31
ACADEMIC ADVISING CENTER	53
ACCOUNTING	31
ADMISSIONS & ENROLLMENT SERVICES	53
AR CODING ACADEMY	44
ASSESSMENT & GENERAL EDUCATION	28
ASSOCIATE PROVOST	28
ASSOCIATE VP FOR ENROLLMENT MANAGEMENT	53
ASSOCIATE VP FINANCE & ADMINISTRATION	57
ATHLETIC ACADEMIC ADVISING	54
ATHLETIC TRAINERS	76
ATHLETICS ADMINISTRATION	76
AUDIO VISUAL	75
AVIATION ACADEMY	52
BASEBALL-MEN	78
BASKETBALL-MEN	77
BASKETBALL-WOMEN	78
BEACH VOLLEYBALL	79
BEAR EXPERIENCE	67
BEARCARD SYSTEM	71
BIOLOGY	41
BOOKSTORE	63
BUDGET OFFICE	61
BUILDING MAINTENANCE	57
BUSINESS COLLABORATIONS	28
CANDIDATE SERVICES & FIELD EXPERIENCE	35
CAREER SERVICES	66
CENTER FOR COMMUNITY AND ECONOMIC DEVELOPMENT	30
CENTER FOR EXCELLENCE IN TEACHING & ACADEMIC LEADERSHIP	28
CENTER FOR GLOBAL LEARNING & ENGAGEMENT	52

CHANNEL 6	46
CHEMISTRY & BIOCHEMISTRY	42
CHIEF OF STAFF	26
CHILD STUDY CENTER	34
COLLEGE SQUARE RETIREMENT CENTER	65
COMMENCEMENT	28
COMPLIANCE OFFICE FOR FINANCE & ADMINISTRATION	62
COMPUTER INFORMATION SYSTEMS & ANALYTICS	32
COMPUTER SCIENCE & ENGINEERING	42
CONTINGENCY RESERVE	62
COUNSELING CENTER	66
CUSTODIAL CARE	58
DEAN OF STUDENTS	67
DEAN/ARTS, HUMANITIES, & SOCIAL SCIENCES	44
DEAN/BUSINESS	30
DEAN/EDUCATION	33
DEAN/GRADUATE SCHOOL	51
DEAN/HEALTH & BEHAVIORAL SCIENCES	36
DEAN/SCIENCE & ENGINEERING	40
DEPARTMENT OF ART & DESIGN	44
DEPARTMENT OF COMMUNICATION SCIENCE & DISORDERS	40
DEPARTMENT OF ELEMENTARY, LITERACY AND SPECIAL EDUCATION	33
DEPARTMENT OF NUTRITION & FAMILY SCIENCES	36
DEPARTMENT OF STUDENT TRANSITIONS	35
DIVISION OF STUDENT AFFAIRS	66
DR. PASTOR STUDENT HEALTH CLINIC	69
ECONOMICS	31
ENVIRONMENTAL HEALTH & SAFETY	57
EXECUTIVE VICE PRESIDENT & PROVOST	28
EXERCISE & SPORT SCIENCE	37
EXPERIENTAL & COMMUNITY ENGAGED LEARNING	30
FILM, THEATRE, & CREATIVE WRITING	45
FINANCIAL ACCOUNTING	62

FIRST YEAR EXPERIENCE	69
FOOD SERVICE CAFETERIA	65
FOOTBALL	77
GENERAL HOUSING MAINTENANCE	64
GEOGRAPHY	44
GOLF-MEN	78
GOLF-WOMEN	79
GOVERNMENT, PUBLIC SERVICE, & INTERNATIONAL STUDIES	49
GRANTS & CONTRACTS ACCOUNTING	62
GROUNDS MAINTENANCE	60
HEALTH SCIENCES	36
HISTORY	48
HONORS COLLEGE	50
HOUSING OFFICE	70
HUMAN RESOURCES & RISK MANAGEMENT	27
INSTITUTIONAL RESEARCH	30
INTENSIVE ENGLISH	49
INTERNAL AUDITOR	25
INTERNSHIPS & COOPERATIVE EDUCATION	66
INTERPROFESSIONAL TEACHING CLINIC	36
INTRAMURALS	68
INVENTORY	63
J.D. FARRIS FIELDS	68
LEADERSHIP STUDIES	35
LEARNING COMMUNITIES	51
LEGAL COUNSEL & FEES	25
MARKETING/MANAGEMENT	32
MASHBURN INSTITUTE	34
MASTER BUSINESS ADMINISTRATION	33
MATHEMATICS	43
MILITARY SCIENCE	40
MOTOR POOL	60
MOVING	61

MUSIC	46
NCATE	33
OARS TRANSPORTATION	67
OCCUPATIONAL THERAPY	38
OFFICE FOR INSTITUTIONAL ADVANCEMENT	72
OFFICE OF ACCESSIBILITY RESOURCES & SERVICES	67
OFFICE OF ALUMNI RELATIONS	72
OFFICE OF LEGACY PLANNING	72
OFFICE OF RESEARCH & SPONSORED PROGRAMS	51
OFFICE OF STUDENT SUCCESS	56
ONLINE, TRANSFER, & RETURNING STUDENT SERVICES	55
OUTREACH AND COMMUNITY ENGAGEMENT-ADMINISTRATION	52
OUTREACH AND COMMUNITY ENGAGEMENT-CAMPS AND CONFERENCES	52
OUTREACH AND COMMUNITY ENGAGEMENT-NON-CREDIT	52
PBX	61
PHILOSOPHY & RELIGIOUS STUDIES	49
PHYSICAL PLANT ADMINISTRATION	57
PHYSICAL THERAPY	39
PHYSICS, ASTRONOMY, & ENGINEERING	43
POST OFFICE	70
PRESIDENT'S OFFICE	25
PROCUREMENT & TRAVEL SERVICES	63
PSYCHOLOGY/COUNSELING	39
RADIATION SAFETY EQUIPMENT	44
RADIO STATION	70
REGISTRAR'S OFFICE	54
RESEARCH ADMINISTRATION	51
RESEARCH COMPLIANCE	51
REYNOLDS PERFORMANCE HALL	47
RONNIE WILLIAMS STUDENT CENTER	69
SCHOOL OF COMMUNICATION	46
SCHOOL OF LANGUAGE AND LITERATURE	48
SCHOOL OF NURSING	37

SHUTTLE BUS	61
SOCCER-MEN	78
SOCCER-WOMEN	79
SOCIOLOGY, CRIMINOLOGY, & ANTHROPOLOGY	50
SOFTBALL-WOMEN	78
SPORTS INFORMATION	76
STADIUM	76
STRENGTH & CONDITIONING	77
STUDENT ACCOUNTS	63
STUDENT FINANCIAL AID	55
STUDENT LIFE	68
STUDENT SUPPORT & RESOURCE CENTER	67
STUNT	76
SUMMER TEACHING SALARIES	28
TEACHING AND LEARNING	34
TECHNOLOGY LEARNING CENTER	35
TENNIS-WOMEN	79
THOMAS COURTWAY RECREATION CENTER	68
TORREYSON LIBRARY	29
TRACK & FIELD/CROSS COUNTRY-MEN	78
TRACK & FIELD/CROSS COUNTRY-WOMEN	78
TUTORING SERVICES	50
UCA ONLINE	28
UCA SPECIAL EVENTS	25
UNIVERSITY MARKETING & COMMUNICATIONS	73
UNIVERSITY POLICE	26
UNIVERSITY TESTING	29
VETERAN SERVICES	55
VOLLEYBALL-WOMEN	79
VP FINANCE & ADMINISTRATION	57
VP FOR INSTITUTIONAL ADVANCEMENT	72
VP INFORMATION TECHNOLOGY	74
WAREHOUSE	61

## WINDGATE CENTER WOMENS STRENGTH TRAINING

47 76



201 Donaghey Avenue • Conway, Arkansas 72035 • uca.edu