University of Central Arkansas^m



Operating Budget 2024-2025





Table of Contents

Letter to the Board of Trustees	
Student Tuition & Fees	SF1-SF8
Operating Budget, FY2024-2025	
Salaries	25-71
Index to Salaries	i-1–i-6



May 21, 2024

Members of the Board of Trustees:

The following is a summary of the proposed operating budget for fiscal year 2025 (July 1, 2024-June 30, 2025).

This operating budget has been prepared based on the following:

- a. Approval of a 4% increase in undergraduate and graduate mandatory tuition and student fees as set forth in the schedule of tuition and fees;
- b. Student semester credit hour production based on 97% of FY24 actual;
- c. Recognized State Appropriations decrease of \$892,398. Educational Excellence Trust Fund (EETF) revenue is budgeted at the FY24 level of \$7,396,010;
- d. Previous approval of the overall increase in room 5.00% and board rates of 5.40%;
- e. Adjustments within existing budgets; and
- f. Commitment of prior year-end funding. Covered expenses are included in the FY25 operating budget, offset by a transfer from Plant Funds.

The budget totals \$201,098,917, an increase of \$5,923,867 or 3.04% over the October revised budget.

The departmental expense budgets are generally held to the same levels as the prior fiscal year (FY24) with a few strategic exceptions.

This budget is prepared with cautious optimism. Primary objectives are to 1) focus on student success, 2) maintain stable reserves, and 3) minimize the financial impact to students and their families.

Major Components of Sources

- a. The Educational & General (E&G) Tuition and Fee budget at \$85,944,240 comprises 42.74% of the total budgeted revenue (55.89% of E&G only) and is based on 97% of FY24 student semester credit hours. The annualized increase in Tuition and Fees is 4.00% or \$405 per year for an undergraduate student enrolled in 15 hours per semester.
- b. The State Appropriation budget at \$63,409,229 represents 31.53% of the total budgeted revenue (41.24% of E&G only). Funding consists of the Revenue Stabilization Act (RSA) and Educational Excellence Trust Fund (EETF).



c. Auxiliary revenues account for 23.53% of the budgeted revenue, which reflects a net increase of 2.20% over all auxiliary units.

Major Components of Uses

- a. Salaries and benefits together make up 55.98% of the operating budget for E&G and Auxiliary, which is consistent with industry standards. Salary items include (i) \$1,984,285 for a 2% COLA for faculty and staff, (ii) \$220,000 for increases related to faculty promotions and advancement, and (iii) \$375,904 for a minimum wage increase to \$14 per hour at an annual salary of \$29,120 for all full-time positions.
- b. Maintenance and Operation (M&O) makes up 17.11% of the budget and includes increases for technology contracts, a custodial services contract, food service and housing contracts, and other smaller adjustments.
- c. Scholarships and waivers account for 14.80% of the budget. The change reflects an increase in concurrent high school scholarships and an increase in athletic scholarships based on the change in tuition/fees/room/board.
- d. Debt service comprises 7.90% of the university's operating budget and reflects increases related to the normal payment schedule.

Pursuant to Board Policy 200, this budget is presented for consideration by the Board of Trustees.

Respectfully,

Terri Canuto

Terri Canino Vice President



UNIVERSITY OF CENTRAL ARKANSAS[™]

2024-2025

Student Tuition & Fees

		2024-2025		
UNDERGRADUATE I	ALL/SPRING	Per Hour	15 Hrs.	
General Registration		250.00	3,750.00	
Athletic		21.00	315.00	
Student Center		4.75	71.25	
Facilities Fee		26.25	393.75	
HPER/Rec		9.12	136.80	
Fine/Performing Arts		4.00	60.00	
Cooperative Education	n	0.50	7.50	
Technology		20.50	307.50	
Library		3.00	45.00	
Student Success		1.50	22.50	
SAB		1.59	23.85	
Activity Fee	Sem		15.50	
Publication	Sem		6.00	
Radio Station	Sem		5.00	
Access and Security	Sem		27.00	
Health Service	Sem		75.00	
Total Per Hour and Pe	r Sem	342.21	5,261.65	
Out-of-State (Note 1)		250.00	3,750.00	
		500.04	0.014.65	
Out-of-State Total		592.21	9,011.65	

	2025		
UNDERGRADUATE SUMMER	Per Hour	15 Hrs.	
Per Hour Fees			
General Registration	250.00	3,750.00	
Athletic	21.00	315.00	
Student Ctr/Recreation	4.75	71.25	
Facilities Fee	26.25	393.75	
HPER	9.12	136.80	
Fine/Performing Arts	4.00	60.00	
Cooperative Education	0.50	7.50	
Technology	20.50	307.50	
Library	3.00	45.00	
Student Success	1.50	22.50	
SAB (Student Activity Board)	1.59	23.85	
Total Per Hour	342.21	5,133.15	

		Full Term		
Per Semester/Term Fees	May	& 10-Week	Summer 1	Summer 2
Access & Security (Note 2)	15.00	15.00	15.00	15.00
Health Services (Note 3)	37.50	75.00	37.50	37.50
Student Activity	3.50	3.50	3.50	3.50
Total Per Semester/Term Fees	56.00	93.50	56.00	56.00

	2024-2025		
ONLINE UG FALL/SPRING	Per Hour	15 Hrs.	
Online Registration	250.00	3,750.00	
Online Fee	117.21	1,758.15	
Access and Security Sem		27.00	
Health Service Sem		75.00	
Total Per Hour and Per Sem	367.21	5,610.15	

	2025		
ONLINE UG SUMMER	Per Hour	15 Hrs.	
<u>Per Hour Fees</u>			
Online Registration	250.00	3,750.00	
Online Fee	117.21	1,758.15	
Total Per Hour	367.21	5,508.15	

		Full Term		
Per Semester/Term Fees	May	& 10-Week	Summer 1	Summer 2
Access & Security (Note 2)	15.00	15.00	15.00	15.00
Health Services (Note 3)	37.50	75.00	37.50	37.50
Total Per Semester/Term Fees	52.50	90.00	52.50	52.50

	2024-2025		
UNDERGRADUATE FULLY ONLINE PROGRAMS	Per Hour	12 Hrs.	
Undergraduate Fully Online Program Registration	307.00	3,684.00	

	2024	-2025
UNDERGRADUATE STUDY ABROAD	Per Hour	15 Hrs.
Undergraduate Study Abroad Registration	280.00	4,200.00

		2024-2025			
GRADUATE FALL/SP	RING	Per Hour	12 Hrs.		
General Registration		307.69	3,692.28		
Athletic		21.00	252.00		
Student Center		4.75	57.00		
Facilities Fee		26.25	315.00		
HPER/Rec		9.12	109.44		
Fine/Performing Arts		4.00	48.00		
Technology		20.50	246.00		
Library		3.00	36.00		
Student Success		1.50	18.00		
SAB		1.59	19.08		
Activity Fee	Sem		15.50		
Publication	Sem		6.00		
Radio Station	Sem		5.00		
Access and Security	Sem		27.00		
Health Service	Sem		75.00		
Total Per Hour and Pe	r Sem	399.40	4,921.30		
Out-of-State (Note 1)		307.69	3,692.28		
Out-of-State Total		707.09	8,613.58		

	2025		
GRADUATE SUMMER	Per Hour	12 Hrs.	
Per Hour Fees			
General Registration	307.69	3,692.28	
Athletic	21.00	252.00	
Student Ctr/Recreation	4.75	57.00	
Facilities Fee	26.25	315.00	
HPER	9.12	109.44	
Fine/Performing Arts	4.00	48.00	
Technology	20.50	246.00	
Library	3.00	36.00	
Student Success	1.50	18.00	
SAB (Student Activity Board)	1.59	19.08	
Total Per Hour	399.40	4,792.80	

		Full Term		
Per Semester/Term Fees	May	& 10-Week	Summer 1	Summer 2
Access & Security (Note 2)	15.00	15.00	15.00	15.00
Health Services (Note 3)	37.50	75.00	37.50	37.50
Student Activity	3.50	3.50	3.50	3.50
Total Per Semester/Term Fees	56.00	93.50	56.00	56.00

2024-2025	
Per Hour	12 Hrs.
307.69	3,692.28
116.71	1,400.52
	27.00
	75.00
424.40	5,194.80
	Per Hour 307.69 116.71

BOARD POLICY 630 FEE SCHEDULE

		20	25	
ONLINE GRAD SUMMER		Per Hour	12 Hrs.	
<u>Per Hour Fees</u>				
Online Registration		307.69	3,692.28	
Online Fee		116.71	1,400.52	
Total Per Hour		424.40	5,092.80	
			-,	
		Full Term		
Per Semester/Term Fees	May	& 10-Week	Summer 1	Summer 2
Access & Security (Note 2)	15.00	15.00	15.00	15.00
Health Services (Note 3)	37.50	75.00	37.50	37.50
Total Per Semester/Term Fees	52.50	90.00	52.50	52.50

	2024-2025		
GRADUATE FULLY ONLINE PROGRAMS	Per Hour	12 Hrs.	
Graduate Fully Online Program Registration	349.00	4,188.00	

The eligible Program List can be found at the following link: <u>https://uca.edu/go/dflat</u>

	2024-2025		
GRADUATE STUDY ABROAD	Per Hour	12 Hrs.	
Graduate Study Abroad Registration	322.00	3,864.00	

BOARD POLICY 630 FEE SCHEDULE

Explanatory Notes:

Note 1 – Scholarships for Out-of-State Tuition are awarded for:

- a. Students residing in University housing may qualify for the out-of-state tuition scholarship by admission with the following minimum GPA:
 - i. Entering freshmen must have a minimum 2.5 high school GPA (on a 4.00 scale)
 - ii. Undergraduate transfer students must have a minimum 2.0 GPA (on a 4.00 scale) on prior undergraduate coursework
 - iii. Graduate students must have a minimum 2.7 undergraduate GPA (on a 4.00 scale), a 3.0 undergraduate GPA in the last 60 credit hours, or a 3.0 graduate GPA on any coursework taken at another institution
 Students not meeting the above may qualify based upon a successful admissions appeal or admission pursuant to other University requirements.
- b. Full-time students receiving a full tuition scholarship provided by unrestricted funds of the University (State Statute 6-82-103)
- c. UCA graduates who are dues paying members of the UCA Alumni Association
- d. Children or grandchildren (age 26 or under) of UCA graduates who are dues paying members of the UCA Alumni Association
- e. Students who are members or dependents of members of the armed forces stationed in the State of Arkansas pursuant to military orders as stated in State Statute 6-60-205 or Section 702 of the Veterans Access, Choice and Accountability Act of 2014
- f. Students who are veterans or dependents of veterans where: 1) the veteran was discharged no more than 3 years prior to enrollment, after a period of service of at least 90 days, and 2) the veteran is using VA education benefits under the Montgomery GI Bill (Chapter 30) or the veteran or dependent is using benefits under the Post 9/11 GI Bill (Chapter 33), and 3) the veteran resides in the state in which the institution is located while the student is attending (pursuant to military orders as stated in the Veterans Access, Choice, and Accountability Act of 2014 (HR 3230))
- g. Undergraduate students whose permanent address is in one of the states contiguous to the state of Arkansas (Texas, Oklahoma, Missouri, Tennessee, Mississippi, and Louisiana)
- h. Graduate students whose permanent address is in one of the states contiguous to the state of Arkansas (Texas, Oklahoma, Missouri, Tennessee, Mississippi, and Louisiana)
- i. Graduate students who have a full-time graduate assistantship
- j. Graduate students enrolled in a clinical residency program that requires the student to be employed and reside in-state during program enrollment.
- k. Courses offered through the Division of Outreach and Community Engagement.
- I. Courses offered online
- m. Courses offered during the summer

Note 2 - The maximum Access & Security fee is \$15 for summer.

Note 3 - The maximum Health Services fee is \$75 for summer.

Additional Information:

- 1. Course, lab, and department fees are not included and vary per individual class schedule.
- 2. Undocumented students pay out-of-state tuition unless they live in university housing.

There may be exceptions/modifications for international students pursuant to a contract with another entity.



HOUSING & RESIDENCE LIFE

2024-2025 Room & Board Rates

Residence Halls/Greek Village	Double Room Rate Per Semester	Single Room Rate Per Semester
TIER 1: Arkansas Hall, Bernard Hall, and RA Room	\$2,480	\$3,180
TIER 2: Baridon, Bear, Carmichael, Conway, Hughes, and State Halls, BUCs	\$2,640	\$3,540
TIER 3: Farris Hall and New Hall	N/A	\$3,570
TIER 4: Donaghey Hall, The 425 House, GV Phase I & II	\$2,965	\$4,085
*Single rooms are only available when space permits typically in the Spring semester.		
<u>Apartments</u>		1
TIER 1: Stadium Park, Oak Tree, Georgetown	\$2,795	\$3,595
TIER 2: Erbach, Torreyson, Bear Village	\$2,965	\$4,085
*Single rooms are only available when space permits typically in the Spring semester.		••

Double Room Rate	Single Room Rate
\$475	\$650
\$150	\$225
\$575	\$575
\$835	\$835
\$185	\$185
\$23 per night	\$30 per night
	\$475 \$150 \$575 \$835 \$185

NOTE: Apartments, Donaghey Hall, and Greek Village are open during Winter and Spring Breaks.

Meal Plans

Residence Hall Meal Plan Options	Rate per semester
Total Access (in the cafe) + \$250 Dining Dollars	\$2,075
200 Block meals + \$250 Dining Dollars	\$2,355

Apartment Meal Plan Options

ONLY Apartments, Greek Village, and Donaghey Hall:	
\$800 Dining Dollars (+ \$35 Bonus DD)	\$800
\$1100 Dining Dollars (+ \$75 Bonus DD)	\$1,100
\$200 Greek Village Dining Dollars	\$200

IMPORTANT: Freshmen are required to live on campus. Apartments are available to students who are entering their second academic year. Single rooms are limited and upgrades are available space permitting. Meal plans are mandatory for all residents and may only be changed before classes begin each term. Any resident can choose a Residence Hall meal plan. You must be in an Apartment, Donaghey, or Greek Village to choose from the All Dining Dollar plans. Unused Dining Dollars will expire at the end of the Summer II term. Unused Block meals do not carry over from fall to spring. The residence halls close for break periods with housing available for additional cost. Apartments, Donaghey, and Greek Village are open during winter and spring breaks. Summer Housing is available in one of the residence halls.



UNIVERSITY OF CENTRAL ARKANSAS[™]

2024-2025

Operating Budget



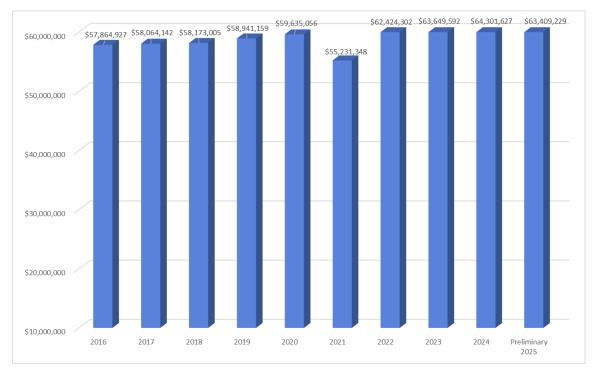
Operating Budget



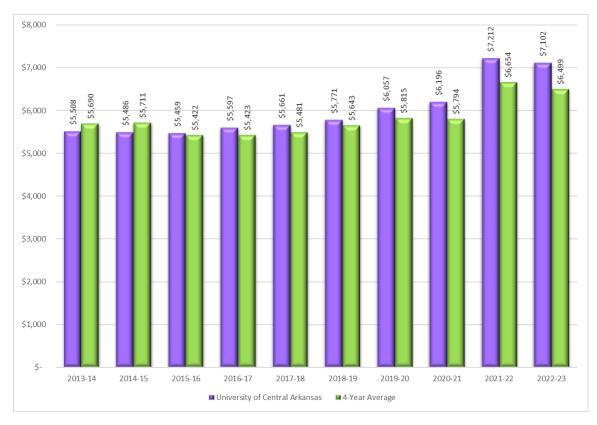
Table of Contents

Income & Expense Summary & Charts	1-8
Income & Expense Detail)-24

University of Central Arkansas RSA & Educational Excellence FY16-FY25

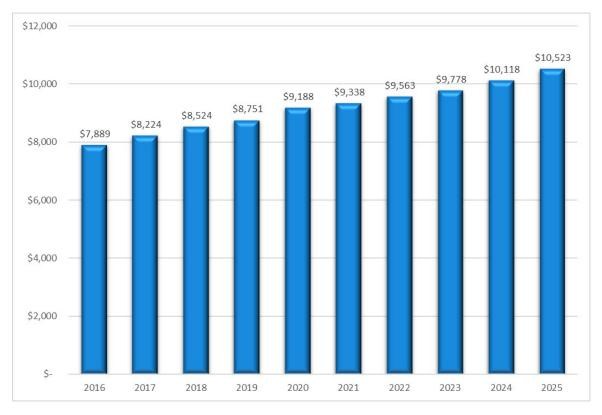


University of Central Arkansas State Funding Per Annualized FTE 2013-2014 to 2022-2023

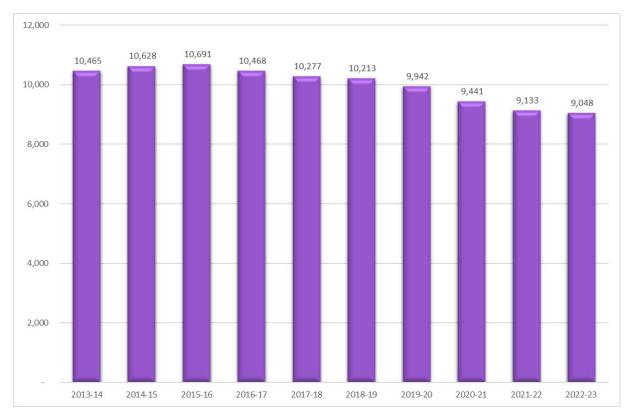


1

UCA Annualized Tuition & Fees, FY16-FY25 Based on 15 Hours Per Semester



University of Central Arkansas Annualized Full-Time Equivalent Enrollment (FTE) 2013-2014 to 2022-2023

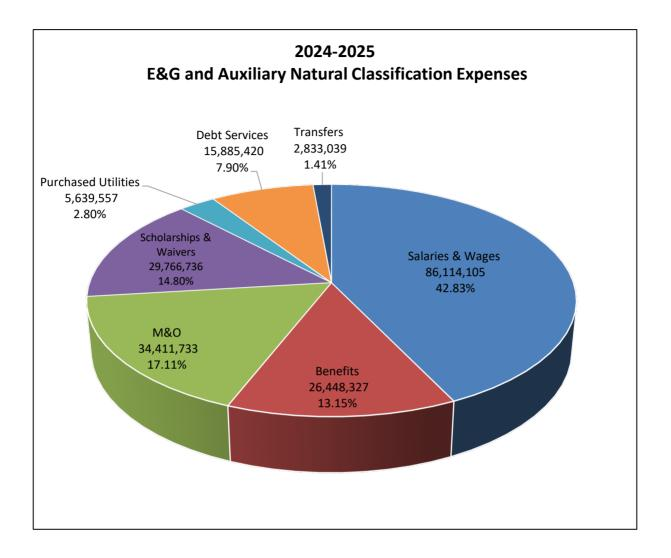


University of Central Arkansas FY25 Budget									
	October Revised FY24 Compared to FY25 Budget								
	FY24 October FY25 Dollar % % of								
		Revised	Budget	Change	Change	Budget			
1	Tuition & Fees	81,713,330	85,944,240	4,230,910	5.18%	42.74%			
2	State Appropriations	64,301,627	63,409,229	(892,398)	-1.39%	31.53%			
3	Sales & Services	372,340	381,215	8,875	2.38%	0.19%			
4	Organized Activities	163,313	171,699	8,386	5.13%	0.09%			
5	Grants & Contracts	156,173	115,000	(41,173)	-26.36%	0.06%			
6	Other Sources	2,160,660	3,750,195	1,589,535	73.57%	1.86%			
7	Total E&G Revenue	148,867,443	153,771,578	4,904,135	3.29%	76.47%			
8	Auxiliary Income	46,307,607	47,327,339	1,019,732	2.20%	23.53%			
9	Total Income	195,175,050	201,098,917	5,923,867	3.04%	100.00%			
10	Salaries & Wages	83,648,370	86,114,105	2,465,735	2.95%	42.83%			
11	Benefits	25,810,949	26,448,327	637,378	2.47%	13.15%			
12	M&O	31,442,951	34,411,733	2,968,782	9.44%	17.11%			
13	Scholarships & Waivers	29,375,192	29,766,736	391,544	1.33%	14.80%			
14	Purchased Utilities	6,052,100	5,639,557	(412,543)	-6.82%	2.80%			
15	Debt Service	16,234,528	15,885,420	(349,108)	-2.15%	7.90%			
16	Transfers	2,610,960	2,833,039	222,079	8.51%	1.41%			
17	Total Expenditures	195,175,050	201,098,917	5,923,867	3.04%	100.00%			

_

Notes	to the Budget
1	Tuition reduction based on 97% of FY24 actual student semester credit hour production, netted with a tuition and scheduled fee increase for general registration \$2,963,428; technology fee \$246,952; and Aviation Academy \$750,000. The auxiliary revenue also based on a 97% for FY24 actual student semester credit hour production netted with the increase Student Center fee \$123,476; along with the approved room and board rate.
2	Consists of the Revenue Stabilization Act (RSA) Productivity Reallocation decrease of \$892,398. The Educational Excellence Trust Fund (EETF) budgeted with no change.
3-5	The Sales & Services, Organized Activities, and Grants & Contracts dollar changes based on projections.
6	The net change for investment, interest income, and rentals based on projections.
10-11	The net of salary and fringe changes include a 2% COLA for faculty & staff \$1,984,285; increase in minimum wage to \$14/hr. \$375,904 for full time benefit eligible employees; faculty promotions of \$220,000; netting of positions eliminated and E&G and Auxiliary position support.
12	E&G maintenance and operational expense increase to support software, physical plant, and aviation expenses. Auxiliary increase in the food service contract and other increased expenses.
13	Consists of E&G addition to concurrent high school scholarship of \$100,000 based on FY24 actual amounts; auxiliary scholarships tied to tuition/fees/room/board.
14	Realignment of auxiliary utility budgets and repurpose funds to various support lines.
15	E&G and auxiliary net debt service related to normal payment schedule. The Student Center has \$0 debt service. The debt service amount in FY24 was \$229,172.
16	Increase in Auxiliary units R&R transfers; increase in transfers from plant funds for various operating expenses.

r



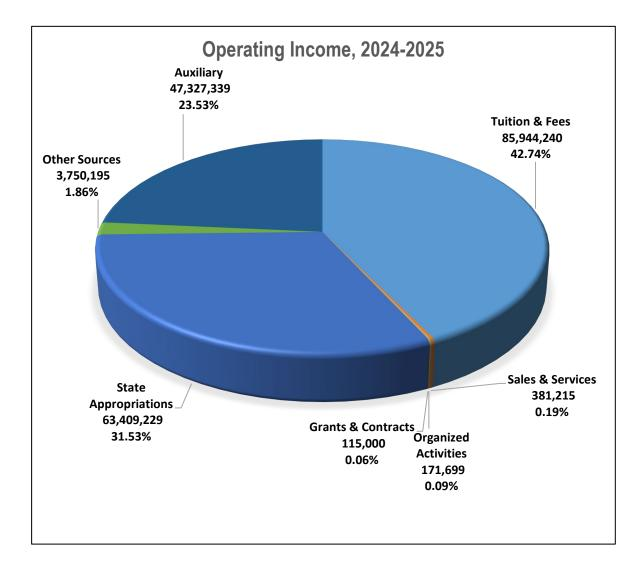
2024-2025 Budget for Operating Expenses-Natural Classification

	FY24 October Revised	FY25 Budget	Change	% Change	% of Budget
Salaries & Wages	83,648,370	86,114,105	2,465,735	2.95%	42.83%
Benefits	25,810,949	26,448,327	637,378	2.47%	13.15%
M&O	31,442,951	34,411,733	2,968,782	9.44%	17.11%
Scholarships & Waivers	29,375,192	29,766,736	391,544	1.33%	14.80%
Purchased Utilities	6,052,100	5,639,557	(412,543)	-6.82%	2.80%
Debt Service	16,234,528	15,885,420	(349,108)	-2.15%	7.90%
Transfers	2,610,960	2,833,039	222,079	8.51%	1.41%
Total Expenditures	195,175,050	201,098,917	5,923,867	3.04%	100.00%

UCA 2024-2025 Budget

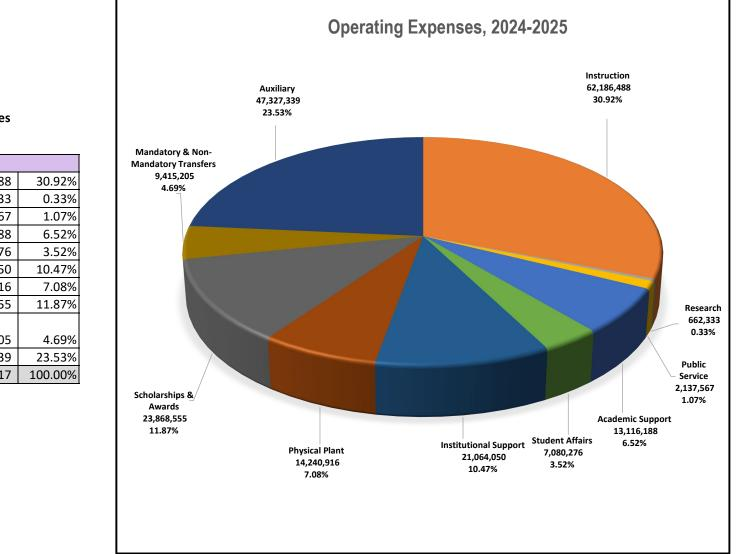
E & G and Auxiliary Operating Income

2024-2025 Sources Operating Income								
Tuition & Fees 85,944,240 42.74%								
Sales & Services	381,215	0.19%						
Organized Activities	171,699	0.09%						
Grants & Contracts	115,000	0.06%						
State Appropriations	63,409,229	31.53%						
Other Sources	3,750,195	1.86%						
Auxiliary	47,327,339	23.53%						
TOTAL	201,098,917	100.00%						



	2024-2025	October Revised 2023-2024	INCREASE/ DECREASE AMOUNT	% CHANGE PREVIOUS YEAR
INCOME SUMMARY				
EDUCATIONAL AND GENERAL				
Tuition & Fees	85,944,240	81,713,330	4,230,910	5.18%
Sales & Services	381,215	372,340	8,875	2.38%
Organized Activities Related to Instruction	171,699	163,313	8,386	5.13%
Grants & Contracts	115,000	156,173	(41,173)	-26.36%
State Appropriations	63,409,229	64,301,627	(892,398)	-1.39%
Other Sources	3,750,195	2,160,660	1,589,535	73.57%
TOTAL E & G INCOME	153,771,578	148,867,443	4,904,135	3.29%
AUXILIARY ENTERPRISES	0 901 765	0 701 574	(200 800)	4 500/
Athletics	8,301,765	8,701,574	(399,809)	-4.59% 2.95%
Housing Food Service	21,925,267	21,297,858	627,409	2.95% 3.86%
Ronnie Williams Student Center	$10,\!873,\!544\\1,\!180,\!573$	$\begin{array}{c} 10,469,609 \\ 1,039,996 \end{array}$	403,935 140,577	5.86% 13.52%
Farris Fields	1,180,575	1,039,996 120,887	(72)	-0.06%
Campus Recreation & Wellness	2,190,224	2,185,004	5,220	-0.08%
Bookstore	590,949	2,105,004 351,310	239,639	68.21%
Student Health Services	1,530,523	1,520,523	10,000	0.66%
Post Office	45,000	45,000	-	0.00%
Access and Security	568,679	575,846	(7,167)	-1.24%
TOTAL AUXILIARY INCOME	47,327,339	46,307,607	1,019,732	2.20%
	,,0		_,,	
GRAND TOTAL INCOME	201,098,917	195,175,050	5,923,867	3.04%

UCA 2024-2025 Budget



E & G and Auxiliary Operating Expenses

2024-2025 Operating Expense								
Instruction	62,186,488	30.92%						
Research	662,333	0.33%						
Public Service	2,137,567	1.07%						
Academic Support	13,116,188	6.52%						
Student Affairs	7,080,276	3.52%						
Institutional Support	21,064,050	10.47%						
Physical Plant	14,240,916	7.08%						
Scholarships & Awards	23,868,555	11.87%						
Mandatory & Non-								
Mandatory Transfers	9,415,205	4.69%						
Auxiliary	47,327,339	23.53%						
TOTAL	201,098,917	100.00%						

		October Revised	INCREASE/ DECREASE	% CHANGE
	2024-2025	2023-2024		PREVIOUS YEAR
EXPENSE SUMMARY				
EDUCATIONAL AND GENERAL				
Instruction	62,186,488	60,604,020	1,582,468	2.61%
Research	662,333	657,724	4,609	0.70%
Public Service	2,137,567	2,067,669	69,898	3.38%
Academic Support				
Library	3,137,925	3,167,409	(29,484)	-0.93%
Organized Activities	525,999	499,961	26,038	5.21%
Other Academic Support	9,452,264	9,003,234	449,030	4.99%
Student Affairs	7,080,276	7,174,995	(94,719)	-1.32%
Institutional Support	21,064,050	19,475,407	1,588,643	8.16%
Physical Plant				
Operation & Maintenance	12,071,849	10,898,766	1,173,083	10.76%
Utilities	2,169,067	2,169,067	-	0.00%
Scholarships and Awards	23,868,555	23,768,555	100,000	0.42%
Mandatory Transfers	7,913,168	7,924,004	(10,836)	-0.14%
Non-Mandatory Transfers	1,502,037	1,456,632	45,405	3.12%
TOTAL E & G EXPENSES	153,771,578	148,867,443	4,904,135	3.29%
AUXILIARY ENTERPRISES				
Athletics	8,301,765	8,701,574	(399,809)	-4.59%
Housing	21,925,267	21,297,858	627,409	2.95%
Food Service	10,873,544	10,469,609	403,935	3.86%
Ronnie Williams Student Center	1,180,573	1,039,996	140,577	13.52%
Farris Fields	120,815	120,887	(72)	-0.06%
Campus Recreation & Wellness	2,190,224	2,185,004	5,220	0.24%
Bookstore	590,949	351,310	239,639	68.21%
Student Health Services	1,530,523	1,520,523	10,000	0.66%
Post Office	45,000	45,000	-	0.00%
Access & Security	568,679	575,846	(7,167)	-1.24%
TOTAL AUXILIARY EXPENSES	47,327,339	46,307,607	1,019,732	2.20%
GRAND TOTAL EXPENSES	201,098,917	195,175,050	5,923,867	3.04%

INCOME DETAIL EDUCATIONAL AND GENERAL TUITION & FEES Registration Fees 45,674,134 42,951,224 2,722,910 6.34% Online Tuition 16,659,102 15,862,100 797,002 5.02% Concurrent Credit Fees 800,000 700,000 100,000 14,29% Out of State Fees 6,313,454 6,122,818 190,636 3.11% Performing Arts Fees 902,198 877,863 24,335 2.77% Cooperative Education Fees 100,754 98,727 2.027 2.05% Tuition Payment Plan 96,392 83,367 13,575 16,29% Technology Fee 1,584,053 1,383,081 220,972 16,21% Uibrary Fee 727,742 701,144 26,598 3.79% Student Success Fee 338,391 331,317 7.074 2.14% Ocl Non-Credit 42,792 47,246 (4,454) -9.43% Later Registration Fees 7,146 -0.00% 0.00% Col of Health and Behav Sci Lab Fee 255,0		2024-2025	October Revised 2023-2024	INCREASE/ DECREASE AMOUNT P	% CHANGE REVIOUS YEAR
TUITION & FEES 45,674,134 42,951,224 2,722,910 6.34% Online Tuition 16,659,102 15,882,100 797,002 5.02% Concurrent Credit Fees 800,000 700,000 100,000 14.29% Out of State Fees 5,192,253 5,451,604 (259,351) -4.76% Facilities Fees 6,813,454 6,122,818 190,636 3.11% Performing Arts Fees 902,198 877,863 24.335 2.77% Cooperative Education Fees 100,754 98,727 2,027 2.05% Tuition Payment Plan 96,932 83,357 13,575 16.29% Tochnology Fee 4,944,613 4,550,452 394,161 8.66% Online Technology Fees 1,584,053 1,363,081 220,972 16.21% Library Fee 727,742 701,144 26,598 3.79% Student Success Fee 338,391 331,317 7,074 2.14% Applied Music Fees 7,146 7,146 - 0.00% Coll of Health and Behav Sci Fee 425,092 47,246 (4,454) -9,43%	INCOME DETAIL	2024-2025	2023-2024	AMOUNT	REVIOUS IEAR
Registration Fees 45,674,134 42,951,224 2,722,910 6.34% Online Tuition 16,659,102 15,862,100 797,002 5.02% Out of State Fees 800,000 700,000 100,000 14.29% Out of State Fees 6,313,454 6,122,818 190,636 3.11% Parforming Arts Fees 902,198 877,863 24,335 2.77% Cooperative Education Fees 100,754 98,727 2,027 2,05% Tuition Payment Plan 96,932 83,357 13,575 16,29% Technology Fee 4,944,613 4,550,452 394,161 8,66% Online Technology Fees 1,884,063 1,363,081 220,972 16,21% Library Fee 727,742 701,144 26,598 3.79% Student Success Fee 338,391 331,317 7,074 2.14% Applied Music Fees 7,146 7,146 - 0.00% Coll of Health and Behav Sci Fee 275,868 275,868 - 0.00% Coll of Nat Scienc	EDUCATIONAL AND GENERAL				
Online Tuition 16,659,102 15,862,100 797,002 5,02% Concurrent Credit Fees 800,000 700,000 100,000 14,29% Out of State Fees 5,192,253 5,416,604 (259,361) -4,76% Facilities Fees 6,313,454 6,122,818 190,636 3,11% Performing Arts Fees 902,198 877,863 24,335 2,77% Cooperative Education Fees 100,754 98,727 2,027 2,05% Tuition Payment Plan 96,932 83,357 13,575 16,29% Technology Fee 4,944,613 4,550,452 394,161 8,66% Online Technology Fees 1,584,053 1,360,881 220,972 16,21% Library Fee 727,742 701,144 26,598 3,79% Student Success Fee 24,104 24,849 (745) -3,00% Division of Outreach & Community Engagement 0 0 0 0,00% 0 0,00% 0 0,00% 0 0,00% 0,00% 0,00% 0,00% <td>TUITION & FEES</td> <td></td> <td></td> <td></td> <td></td>	TUITION & FEES				
Concurrent Credit Fees 500,000 700,000 100,000 14.29% Out of State Fees 5,192,253 5,451,604 (259,351) -4.76% Facilities Fees 6,313,454 6,122,818 190,636 3.11% Performing Arts Fees 902,198 877,863 24,335 2.77% Cooperative Education Fees 100,754 98,727 2.027 2.05% Tution Payment Plan 96,932 83,357 13,575 16.29% Technology Fee 4,944,613 4,550,452 394,161 8.66% Student Success Fee 727,742 701,144 26,598 3.79% Student Success Fee 338,391 331,317 7,074 2.14% Applied Music Fees 7,146 7,146 - 0.00% Coll of Health and Behav Sci Fee 37,1420 386,382 (12,229) -3.17% Coll of Health and Behav Sci Fee 252,139 - 0.00% - 0.00% - 0.00% Coll of Health and Behav Sci Ee 275,868 275,868 - <td< td=""><td></td><td>45,674,134</td><td>42,951,224</td><td>2,722,910</td><td></td></td<>		45,674,134	42,951,224	2,722,910	
Out of State Fees $5,192,253$ $5,451,604$ $(259,351)$ $-4,76\%$ Pacilities Fees $6,313,454$ $6,122,218$ $190,636$ 3.11% Performing Arts Fees $90,198$ $877,863$ $24,335$ 2.77% Cooperative Education Fees $100,754$ $98,727$ $2,027$ 2.05% Tuition Payment Plan $96,932$ $83,357$ $13,8575$ 16.29% Technology Fee $4,944,613$ $4,550,452$ $394,161$ 8.66% Online Technology Fees $1,584,053$ $1,363,081$ $220,972$ 16.21% Library Fee $727,742$ $701,144$ $26,598$ 3.79% Student Success Fee $338,391$ $331,317$ $7,074$ 2.14% Division of Outreach & Community Engagement 0 (745) -3.00% OCE Non-Credit $42,792$ $47,246$ $(4,454)$ -9.43% Coll of Health and Behav Sci Fee $656,017$ $612,879$ $43,138$ 7.04% Coll of Has Science and Math Fee $374,120$ $386,882$ $(12,262)$ -3.17% Coll of Business Fee $252,139$ $ 0.00\%$ Coll of Health and Behav Sci Lab Fee $252,139$ $ 0.00\%$ Coll of Nat Science and Math Lab Fee $132,822$ $131,361$ $1,461$ 1.11% Homors College Participant Fees $132,822$ $131,361$ $1,461$ 1.11% International Student Activity/Adm Fee $178,165$ $206,295$ $(28,130)$ -18.44% Graduation Fees $132,822$ $131,361$ 1	Online Tuition	16,659,102	15,862,100	797,002	5.02%
Facilities Fees 6,313,454 6,122,818 190,636 3.11% Performing Arts Fees 902,198 877,863 24,335 2.77% Cooperative Education Fees 100,754 98,727 2.027 2.05% Tuition Payment Plan 96,932 83,357 13,575 16.29% Technology Fee 4,944,613 4,550,452 394,161 8.66% Online Technology Fees 1,584,053 1,383,081 220,972 16.21% Library Fee 727,742 701,144 26,598 3.79% Applied Music Fees 24,104 24,849 (745) -3.00% Division of Outreach & Community Engagement 0CE Non-Credit 42,792 47,246 (4,454) -9.43% Coll of Health and Behav Sci Fee 656,017 612,879 43,138 7.04% Coll of Nat Science and Math Fee 275,868 275,868 - 0.00% Coll of Arts, Humanities & Soc Sci Fee 26,533 65,400 (2,755) -1.89% Coll of Nat Science and Math Fee 123,822 131,361 1.461 1.11% International Student Activity/Adm Fee	Concurrent Credit Fees	800,000	700,000	100,000	14.29%
Performing Arts Fees 902,198 877,863 24,335 2.77% Cooperative Education Fees 100,754 98,727 2.027 2.05% Tuction Payment Plan 96,932 83,357 13,575 16.29% Technology Fee 4,944,613 4,550,452 394,161 8.66% Online Technology Fee 1,584,053 1,363,081 220,972 16.21% Library Fee 727,742 701,144 26.598 3.79% Student Success Fee 338,391 331,317 7.074 2.14% Applied Music Fees 24,104 24,849 (745) -3.00% Division of Outreach & Community Engagement 2 2 -0.00% Ocl of Health and Behav Sci Fee 656,017 612,879 43,138 7.04% Coll of Nat Science and Math Fee 374,120 386,382 (12,262) -3.17% Coll of Arts, Humanities & Soc Sci Fee 252,139 - 0.00% Coll of Arts, Humanities & Soc Sci Fee 252,139 - 0.00% Coll of Arts, Humanities & Soc Sc	Out of State Fees	5,192,253	5,451,604	(259,351)	-4.76%
Cooperative Education Fees 100,754 98,727 2.027 2.05% Tuition Payment Plan 96,932 83,357 13,575 16.29% Tuition Payment Plan 96,932 83,357 13,575 16.29% Online Technology Fees 1,584,053 1,363,081 220,972 16.21% Library Fee 727,742 701,144 26,598 3.79% Student Success Fee 38,391 331,317 7,074 2.14% Applied Music Fees 24,104 24,849 (745) -3.00% Octe Non-Credit 42,792 47,246 (4,454) -9.43% Late Registration Fees 7,146 7,146 - 0.00% Coll of Nat Science and Math Fee 374,120 386,382 (12,262) -3.17% Coll of Nat Science and Math Fee 275,868 275,868 - 0.00% Coll of Health and Behav Sci Lab Fee 252,139 - 0.00% Coll of Mat Science and Math Lab Fee 143,191 145,946 (2,755) -1.89% Honors Colleg	Facilities Fees	6,313,454	6,122,818	190,636	3.11%
Tuition Payment Plan 96,332 83,357 13,575 16.29% Technology Fee 4,944,613 4,550,452 394,161 866% Online Technology Fees 1,584,053 1,363,081 220,972 16.21% Library Fee 727,742 701,144 26,598 3.79% Student Success Fee 338,391 331,317 7,074 2.14% Applied Music Fees 24,104 24,849 (745) -3.00% Division of Outreach & Community Engagement 0 7.146 - 0.00% Coll of Health and Behav Sci Fee 656,017 612,879 43,138 7.04% Coll of Nat Science and Math Fee 374,120 386,382 (12,262) -3.17% Coll of Aut Science and Math Fee 252,000 - 0.00% 0.00% 0.01 of Nat Science and Math Lab Fee 214,3191 145,946 (2,755) -1.89% Coll of Arts, Humanities & Soc Sci Fee 252,139 - 0.00% 0.00% 0.01 of Nat Science and Math Lab Fee 132,822 131,361 1,461 1.11% 1		902,198	877,863	24,335	2.77%
Technology Fee 4,944,613 4,550,452 394,161 8.66% Online Technology Fees 1,584,053 1,363,081 220,972 16.21% Library Fee 727,742 701,144 26,598 3.79% Student Success Fee 338,391 331,317 7,074 2.14% Applied Music Fees 24,104 24,849 (745) -3.00% Division of Outreach & Community Engagement 0CE Non-Credit 42,792 47,246 (4,454) -9.43% Late Registration Fees 7,146 7,146 - 0.00% Coll of Health and Behav Sci Fee 656,017 612,879 43,138 7.04% Coll of Rusiness Fee 425,000 425,000 - 0.00% Coll of Health and Behav Sci Lab Fee 252,139 252,139 - 0.00% Coll of Nat Science and Math Lab Fee 143,191 145,946 (2,755) -1.89% Honors College Participant Fees 62,633 65,400 (2,767) -4.23% Honors College Participant Fees 132,822 131,361 1,461 1.11% International Student Activity/Adm Fee	Cooperative Education Fees	100,754	98,727	2,027	2.05%
Online Technology Fees 1,584,053 1,363,081 220,972 16.21% Library Fee 727,742 701,144 26,598 3.79% Applied Music Fees 24,104 24,849 (745) -3.00% Division of Outreach & Community Engagement 24,104 24,849 (745) -3.00% Division of Outreach & Community Engagement 42,792 47,246 (4,454) -9.43% Late Registration Fees 7,146 7,146 - 0.00% Coll of Health and Behav Sci Fee 656,017 612,879 43,138 7.04% Coll of Business Fee 425,000 425,000 - 0.00% Coll of Arts, Humanities & Soc Sci Fee 275,868 275,868 - 0.00% Coll of Nat Science and Math Lab Fee 143,191 145,946 (2,757) -4.23% Coll of Nat Science and Math Lab Fee 143,191 145,946 (2,767) -4.23% Coll of Nat Science and Math Lab Fee 132,822 131,361 1,461 1.11% International Student Activity/Adm Fee 178,165	Tuition Payment Plan	96,932	83,357	13,575	16.29%
Library Fee 727,742 701,144 26,598 3.79% Student Success Fee 338,391 331,317 7,074 2.14% Applied Music Fees 24,104 24,849 (745) -3.00% Division of Outreach & Community Engagement 0CE Non-Credit 42,792 47,246 (4,454) -9.43% Late Registration Fees 7,146 7,146 - 0.00% Coll of Health and Behav Sci Fee 656,017 612,879 43,138 7.04% Coll of Nat Science and Math Fee 374,120 386,382 (12,262) -3.17% Coll of Arts, Humanities & Soc Sci Fee 275,868 275,868 - 0.00% Coll of Health and Behav Sci Lab Fee 252,139 - 0.00% Coll of Nat Science and Math Lab Fee 143,191 145,946 (2,755) -1.89% Honors College Participant Fees 62,633 65,400 (2,767) -4.23% International Student Activity/Adm Fee 178,165 206,295 (28,130) -13.64% Teacher Education Candidate Fees 816,17	Technology Fee	4,944,613	4,550,452	394,161	8.66%
Student Success Fee 338,391 331,317 7,074 2.14% Applied Music Fees 24,104 24,849 (745) -3.00% Division of Outreach & Community Engagement 42,792 47,246 (4,454) -9.43% Late Registration Fees 7,146 7,146 - 0.00% Coll of Health and Behav Sci Fee 656,017 612,879 43,138 7.04% Coll of Business Fee 374,120 386,382 (12,262) -3.17% Coll of Arts, Humanities & Soc Sci Fee 275,868 275,868 - 0.00% Coll of Health and Behav Sci Lab Fee 252,139 - 0.00% 00% Coll of Arts, Humanities & Soc Sci Fee 275,868 275,868 - 0.00% Coll of Nat Science and Math Lab Fee 143,191 145,946 (2,755) -1.89% Honors College Participant Fees 62,633 65,400 (2,767) -4.23% Graduation Fees 132,822 131,361 1,461 1.11% International Student Activity/Adm Fee 178,165 206,295 (28,130) -13.64% Teacher Education Candidate Fees	Online Technology Fees	1,584,053	1,363,081	220,972	16.21%
Applied Music Fees 24,104 24,849 (745) -3.00% Division of Outreach & Community Engagement 0CE Non-Credit 42,792 47,246 (4,454) -9.43% Late Registration Fees 7,146 7,146 - 0.00% Coll of Health and Behav Sci Fee 656,017 612,879 43,138 7.04% Coll of Nat Science and Math Fee 374,120 386,382 (12,262) -3.17% Coll of Arts, Humanities & Soc Sci Fee 275,868 275,868 - 0.00% Coll of Arts, Humanities & Soc Sci Fee 252,139 - 0.00% Coll of Mat Science and Math Lab Fee 143,191 145,946 (2,755) -1.89% Coll of Nat Science and Math Lab Fee 132,822 131,361 1,461 1.11% Honors College Participant Fees 62,633 65,400 (2,767) -4.23% Graduation Fees 132,822 131,361 1,461 1.11% International Student Activity/Adm Fee 178,165 206,295 (28,130) -13.64% Teacher Education Candidate Fees 816,617 39,132 (2,515) -6.43% <t< td=""><td>Library Fee</td><td>727,742</td><td>701,144</td><td>26,598</td><td>3.79%</td></t<>	Library Fee	727,742	701,144	26,598	3.79%
Division of Outreach & Community Engagement OCE Non-Credit 42,792 47,246 (4,454) -9,43% Late Registration Fees 7,146 7,146 - 0.00% Coll of Health and Behav Sci Fee 656,017 612,879 43,138 7.04% Coll of Nat Science and Math Fee 374,120 386,382 (12,262) -3.17% Coll of Business Fee 425,000 425,000 - 0.00% Coll of Arts, Humanities & Soc Sci Fee 275,868 275,868 - 0.00% Coll of Arts, Humanities & Soc Sci Fee 252,139 - 0.00% 0.00% 0.01 of Nat Science and Math Lab Fee 143,191 145,946 (2,755) -1.89% Honors College Participant Fees 62,633 65,400 (2,767) -4.23% Graduation Fees 132,822 131,361 1,461 1.11% International Student Activity/Adm Fee 178,165 206,295 (28,130) -1.643% Student Activity Fees 817,185 826,312 (9,127) -1.10% Less Transfer/Student Government Assoc (817,185) <td>Student Success Fee</td> <td>338,391</td> <td>331,317</td> <td>7,074</td> <td>2.14%</td>	Student Success Fee	338,391	331,317	7,074	2.14%
OCE Non-Credit42,79247,246(4,454)-9.43%Late Registration Fees7,1467,146-0.00%Coll of Health and Behav Sci Fee656,017612,87943,1387.04%Coll of Nat Science and Math Fee374,120386,382(12,262)-3.17%Coll of Business Fee425,000425,000-0.00%Coll of Arts, Humanities & Soc Sci Fee275,868275,868-0.00%Coll of Health and Behav Sci Lab Fee252,139-0.00%Coll of Nat Science and Math Lab Fee143,191145,946(2,755)-1.89%Honors College Participant Fees62,63365,400(2,767)-4.23%Graduation Fees132,822131,3611,4611.11%International Student Activity/Adm Fee178,165206,295(28,130)-13.64%Teacher Education Candidate Fees36,61739,132(2,515)-6.43%Student Activity Fees817,185826,312(9,127)-1.10%Less Transfer/Student Government Assoc(817,185)(826,312)9,127-1.10%TOTAL TUITION & FEES - NET85,944,24081,713,3304,230,9105.18%	Applied Music Fees	24,104	24,849	(745)	-3.00%
OCE Non-Credit42,79247,246(4,454)-9.43%Late Registration Fees7,1467,146-0.00%Coll of Health and Behav Sci Fee656,017612,87943,1387.04%Coll of Nat Science and Math Fee374,120386,382(12,262)-3.17%Coll of Business Fee425,000425,000-0.00%Coll of Arts, Humanities & Soc Sci Fee275,868275,868-0.00%Coll of Health and Behav Sci Lab Fee252,139-0.00%Coll of Nat Science and Math Lab Fee143,191145,946(2,755)-1.89%Honors College Participant Fees62,63365,400(2,767)-4.23%Graduation Fees132,822131,3611,4611.11%International Student Activity/Adm Fee178,165206,295(28,130)-13.64%Teacher Education Candidate Fees36,61739,132(2,515)-6.43%Student Activity Fees817,185826,312(9,127)-1.10%Less Transfer/Student Government Assoc(817,185)(826,312)9,127-1.10%TOTAL TUITION & FEES - NET85,944,24081,713,3304,230,9105.18%	Division of Outreach & Community Engagement				
Coll of Health and Behav Sci Fee 656,017 612,879 43,138 7.04% Coll of Nat Science and Math Fee 374,120 386,382 (12,262) -3.17% Coll of Business Fee 425,000 425,000 - 0.00% Coll of Arts, Humanities & Soc Sci Fee 275,868 275,868 - 0.00% Coll of Arts, Humanities & Soc Sci Fee 252,139 - 0.00% Coll of Health and Behav Sci Lab Fee 252,139 - 0.00% Coll of Nat Science and Math Lab Fee 143,191 145,946 (2,755) -1.89% Honors College Participant Fees 62,633 65,400 (2,767) -4.23% Graduation Fees 132,822 131,361 1,461 1.11% International Student Activity/Adm Fee 178,165 206,295 (28,130) -13.64% Teacher Education Candidate Fees 36,617 39,132 (2,515) -6.43% Student Activity Fees 817,185 826,312 (9,127) -1.10% Less Transfer/Student Government Assoc (817,185) (826,312) 9,127 -1.10% TOTAL TUITION & FEES - NET 85,944		42,792	47,246	(4,454)	-9.43%
Coll of Nat Science and Math Fee 374,120 386,382 (12,262) -3.17% Coll of Business Fee 425,000 425,000 - 0.00% Coll of Arts, Humanities & Soc Sci Fee 275,868 275,868 - 0.00% Coll of Health and Behav Sci Lab Fee 252,139 - 0.00% Coll of Nat Science and Math Lab Fee 143,191 145,946 (2,755) -1.89% Honors College Participant Fees 62,633 65,400 (2,767) -4.23% Graduation Fees 132,822 131,361 1,461 1.11% International Student Activity/Adm Fee 178,165 206,295 (28,130) -13.64% Teacher Education Candidate Fees 36,617 39,132 (2,515) -6.43% Student Activity Fees 817,185 826,312 (9,127) -1.10% Less Transfer/Student Government Assoc (817,185) (826,312) 9,127 -1.10% TOTAL TUITION & FEES - NET 85,944,240 81,713,330 4,230,910 5.18%	Late Registration Fees	7,146	7,146	-	0.00%
Coll of Business Fee 425,000 425,000 - 0.00% Coll of Arts, Humanities & Soc Sci Fee 275,868 275,868 - 0.00% Coll of Health and Behav Sci Lab Fee 252,139 252,139 - 0.00% Coll of Nat Science and Math Lab Fee 143,191 145,946 (2,755) -1.89% Honors College Participant Fees 62,633 65,400 (2,767) -4.23% Graduation Fees 132,822 131,361 1,461 1.11% International Student Activity/Adm Fee 178,165 206,295 (28,130) -13.64% Teacher Education Candidate Fees 36,617 39,132 (2,515) -6.43% Student Activity Fees 817,185 826,312 9,127 -1.10% Less Transfer/Student Government Assoc (817,185) (826,312) 9,127 -1.10% TOTAL TUITION & FEES - NET 85,944,240 81,713,330 4,230,910 5.18%	Coll of Health and Behav Sci Fee	656,017	612,879	43,138	7.04%
Coll of Arts, Humanities & Soc Sci Fee 275,868 275,868 - 0.00% Coll of Health and Behav Sci Lab Fee 252,139 - 0.00% Coll of Nat Science and Math Lab Fee 143,191 145,946 (2,755) -1.89% Honors College Participant Fees 62,633 65,400 (2,767) -4.23% Graduation Fees 132,822 131,361 1,461 1.11% International Student Activity/Adm Fee 178,165 206,295 (28,130) -13.64% Teacher Education Candidate Fees 36,617 39,132 (2,515) -6.43% Student Activity Fees 817,185 826,312 9,127 -1.10% Less Transfer/Student Government Assoc (817,185) (826,312) 9,127 -1.10% TOTAL TUITION & FEES - NET 85,944,240 81,713,330 4,230,910 5.18%	Coll of Nat Science and Math Fee	374,120	386,382	(12,262)	-3.17%
Coll of Health and Behav Sci Lab Fee 252,139 - 0.00% Coll of Nat Science and Math Lab Fee 143,191 145,946 (2,755) -1.89% Honors College Participant Fees 62,633 65,400 (2,767) -4.23% Graduation Fees 132,822 131,361 1,461 1.11% International Student Activity/Adm Fee 178,165 206,295 (28,130) -13.64% Teacher Education Candidate Fees 36,617 39,132 (2,515) -6.43% Student Activity Fees 817,185 826,312 (9,127) -1.10% Less Transfer/Student Government Assoc (817,185) (826,312) 9,127 -1.10% TOTAL TUITION & FEES - NET 85,944,240 81,713,330 4,230,910 5.18%	Coll of Business Fee	425,000	425,000	-	0.00%
Coll of Nat Science and Math Lab Fee 143,191 145,946 (2,755) -1.89% Honors College Participant Fees 62,633 65,400 (2,767) -4.23% Graduation Fees 132,822 131,361 1,461 1.11% International Student Activity/Adm Fee 178,165 206,295 (28,130) -13.64% Teacher Education Candidate Fees 36,617 39,132 (2,515) -6.43% Student Activity Fees 817,185 826,312 (9,127) -1.10% Less Transfer/Student Government Assoc (817,185) (826,312) 9,127 -1.10% TOTAL TUITION & FEES - NET 85,944,240 81,713,330 4,230,910 5.18%	Coll of Arts, Humanities & Soc Sci Fee	275,868	275,868	-	0.00%
Honors College Participant Fees 62,633 65,400 (2,767) -4.23% Graduation Fees 132,822 131,361 1,461 1.11% International Student Activity/Adm Fee 178,165 206,295 (28,130) -13.64% Teacher Education Candidate Fees 36,617 39,132 (2,515) -6.43% Student Activity Fees 817,185 826,312 (9,127) -1.10% Less Transfer/Student Government Assoc (817,185) (826,312) 9,127 -1.10% TOTAL TUITION & FEES - NET 85,944,240 81,713,330 4,230,910 5.18%	Coll of Health and Behav Sci Lab Fee	252,139	252,139	-	0.00%
Graduation Fees 132,822 131,361 1,461 1.11% International Student Activity/Adm Fee 178,165 206,295 (28,130) -13.64% Teacher Education Candidate Fees 36,617 39,132 (2,515) -6.43% Student Activity Fees 817,185 826,312 (9,127) -1.10% Less Transfer/Student Government Assoc (817,185) (826,312) 9,127 -1.10% TOTAL TUITION & FEES - NET 85,944,240 81,713,330 4,230,910 5.18%	Coll of Nat Science and Math Lab Fee	143,191	145,946	(2,755)	-1.89%
Graduation Fees 132,822 131,361 1,461 1.11% International Student Activity/Adm Fee 178,165 206,295 (28,130) -13.64% Teacher Education Candidate Fees 36,617 39,132 (2,515) -6.43% Student Activity Fees 817,185 826,312 (9,127) -1.10% Less Transfer/Student Government Assoc (817,185) (826,312) 9,127 -1.10% TOTAL TUITION & FEES - NET 85,944,240 81,713,330 4,230,910 5.18%	Honors College Participant Fees	62,633	65,400	(2,767)	-4.23%
International Student Activity/Adm Fee 178,165 206,295 (28,130) -13.64% Teacher Education Candidate Fees 36,617 39,132 (2,515) -6.43% Student Activity Fees 817,185 826,312 (9,127) -1.10% Less Transfer/Student Government Assoc (817,185) (826,312) 9,127 -1.10% TOTAL TUITION & FEES - NET 85,944,240 81,713,330 4,230,910 5.18%		132,822	131,361		1.11%
Teacher Education Candidate Fees 36,617 39,132 (2,515) -6.43% Student Activity Fees 817,185 826,312 (9,127) -1.10% Less Transfer/Student Government Assoc (817,185) (826,312) 9,127 -1.10% TOTAL TUITION & FEES - NET 85,944,240 81,713,330 4,230,910 5.18%	International Student Activity/Adm Fee	·		,	-13.64%
Student Activity Fees 817,185 826,312 (9,127) -1.10% Less Transfer/Student Government Assoc (817,185) (826,312) 9,127 -1.10% TOTAL TUITION & FEES - NET 85,944,240 81,713,330 4,230,910 5.18% SALES AND SERVICES 5.18%	Teacher Education Candidate Fees	36,617			-6.43%
Less Transfer/Student Government Assoc (817,185) (826,312) 9,127 -1.10% TOTAL TUITION & FEES - NET 85,944,240 81,713,330 4,230,910 5.18% SALES AND SERVICES \$1000000000000000000000000000000000000	Student Activity Fees	817,185	826,312		-1.10%
TOTAL TUITION & FEES - NET 85,944,240 81,713,330 4,230,910 5.18% SALES AND SERVICES		(817,185)	(826,312)	())	-1.10%
	TOTAL TUITION & FEES - NET		81,713,330	4,230,910	
VA Reporting Fee 0.00%	SALES AND SERVICES				
1,000 - 0,0070	VA Reporting Fee	4,000	4,000	-	0.00%
Reynolds Performance Hall Ticket Sales 356,881 334,481 22,400 6.70%		,	,	22,400	6.70%
Theatre Receipts 6,667 - 0.00%		,	,	-	
Music Receipts 6,667 6,667 - 0.00%	-	·		-	0.00%
M&R Proceeds 7,000 20,525 (13,525) -65,90%	•			(13, 525)	
TOTAL SALES AND SERVICES 381,215 372,340 8,875 2.38%	TOTAL SALES AND SERVICES		372,340		

		October Revised	INCREASE/ DECREASE	% CHANGE
	2024-2025	2023-2024	AMOUNT H	PREVIOUS YEAR
EDUCATIONAL AND GENERAL INCOME - CONT.				
ORGANIZED ACTIVITIES RELATED TO INSTRUCTIO	N			
Reading Center	1,170	1,170	-	0.00%
Communication Science & Disorders Clinic	30,029	19,936	10,093	50.63%
Community Language School	12,500	25,000	(12,500)	-50.00%
Child Study Center	128,000	117,207	10,793	9.21%
TOTAL ORGANIZED ACTIVITIES	171,699	163,313	8,386	5.13%
GRANTS & CONTRACTS	115,000	156,173	(41,173)	-26.36%
	,	,		
STATE APPROPRIATIONS	63,409,229	64,301,627	(892,398)	-1.39%
OTHER SOURCES				
E & G Building Rentals	203,611	184,236	19,375	10.52%
Collection Fees	215,000	215,000	-	0.00%
Traffic Fines	65,566	65,566	-	0.00%
Technology Revenue	57,230	90,000	(32,770)	-36.41%
Miscellaneous	3,208,788	1,605,858	1,602,930	99.82%
TOTAL OTHER SOURCES	3,750,195	2,160,660	1,589,535	73.57%
TOTAL EDUCATIONAL & GENERAL INCOME	153,771,578	148,867,443	4,904,135	3.29%

		October Revised	INCREASE/ DECREASE	% CHANGE
	2024-2025	2023-2024	AMOUNT PH	REVIOUS YEAR
INCOME DETAIL				
AUXILIARY ENTERPRISES				
ATHLETICS				
Athletic Fees	5,072,565	5,080,712	(8,147)	-0.16%
UCA Foundation Transfers	278,200	426,862	(148,662)	-34.83%
Ticket Sales/Transfers	520,000	520,000	-	0.00%
NCAA Conference Revenue Share	1,250,000	1,250,000	-	0.00%
Game Guarantees	806,000	1,037,000	(231,000)	-22.28%
Special Events/Royalties	170,000	182,000	(12,000)	-6.59%
Sky Box Rentals	205,000	205,000	-	0.00%
TOTAL ATHLETICS	8,301,765	8,701,574	(399,809)	-4.59%
HOUSING				
Sales and Services	397,000	350,300	46,700	13.33%
Rent	19,246,817	18,850,074	396,743	2.10%
BearCard	5,950	5,950	_	0.00%
Retirement Center	2,275,500	2,091,534	183,966	8.80%
TOTAL HOUSING	21,925,267	21,297,858	627,409	2.95%
FOOD SERVICE	10,873,544	10,469,609	403,935	3.86%
RONNIE WILLIAMS STUDENT CENTER				
Student Center Fees	1,085,689	964,196	121,493	12.60%
Commissions	94,884	75,800	19,084	25.18%
TOTAL RONNIE WILLIAMS STUDENT CENTER	1,180,573	1,039,996	140,577	13.52%

AUXILIARY ENTERPRISES INCOME - CONT.	2024-2025	October Revised 2023-2024	INCREASE/ DECREASE AMOUNT	% CHANGE <u>PREVIOUS YEAR</u>
FARRIS FIELDS	120,815	120,887	(72)	-0.06%
CAMPUS RECREATION & WELLNESS	2,190,224	2,185,004	5,220	0.24%
BOOKSTORE	590,949	351,310	239,639	68.21%
STUDENT HEALTH SERVICES	1,530,523	1,520,523	10,000	0.66%
POST OFFICE	45,000	45,000	-	0.00%
ACCESS AND SECURITY	568,679	575,846	(7,167)	-1.24%
TOTAL AUXILIARY ENTERPRISES INCOME	47,327,339	46,307,607	1,019,732	2.20%
GRAND TOTAL INCOME	201,098,917	195,175,050	5,923,867	3.04%

				2024-2025					
								Oct Rev	
			GA/Student	Supplies	Capital			2023-2024	% Change
	Salaries	Fringes	& Extra Help	& Services	Equipment	Transfers	TOTAL	TOTAL	Previous Year
EXPENSE DETAIL									
EDUCATIONAL & GENERAL									
INSTRUCTION									
NATURAL SCIENCES & MATHEMATICS									
Math and Science Start-Up	_	_	_	97,000	-	-	97.000	97.000	0.00%
Math and Science Lab Fee	_	_	-	27.020	_	_	27,020	27,020	0.00%
Jewel Moore Nature Reserve	_	_	-	5,826	-	-	5,826	5,826	0.00%
Biology	2,318,563	741,940	-	118,036	-	-	3,178,539	3,044,183	4.41%
Chemistry & Biochemistry	1,319,569	422,262	-	73,645	-	-	1,815,476	1,787,847	1.55%
Mathematics	1,194,744	382,318	-	8,622	-	-	1,585,684	1,749,186	-9.35%
Physics & Astronomy	999,551	319,857	-	43,979	-	-	1,363,387	1,234,128	10.47%
Computer Science & Engineering	1,326,147	424,367	-	4,987	9,195	-	1,764,696	1,763,431	0.07%
Geography	447,050	143,056	-	12,959	-	-	603,065	591,494	1.96%
TOTAL NATURAL SCIENCES & MATHEMATICS	7,605,624	2,433,800	-	392,074	9,195	-	10,440,693	10,300,115	1.36%
ARTS, HUMANITIES & SOCIAL SCIENCES									
School of Language & Literature	1,677,653	536.849	_	19.982	_	-	2,234,484	2,247,961	-0.60%
History	1,058,504	338,721	_	14,368	_	_	1,411,593	1,356,981	4.02%
Philosophy & Religious Studies	586,288	187,612	_	4,742	_	_	778,642	763,469	1.99%
Gov, Pubic Service, & Int'l Studies	748,041	239.373	-	4,825	-	-	992,239	972,879	1.99%
Sociology, Criminology and Anthropology	891.612	285.316	-	5,294	-	-	1,182,222	1,159,169	1.99%
Film, Theatre, & Creative Writing	1,301,611	416,516	-	36,443	-	-	1,754,570	1,561,274	12.38%
Drama	-	-	-	14,485	-	-	14,485	14,485	0.00%
Dept of Art & Design	1,363,083	436,187	-	26,981	-	-	1,826,251	1,791,133	1.96%
Music	2,042,515	653,605	-	5,517	-	-	2,701,637	2,650,214	1.94%
School of Communication	1,356,026	433,928	-	30,339	-	-	1,820,293	2,076,806	-12.35%
Center for Writing & Communication	-	-	-	27,529	-	-	27,529	27,529	0.00%
Band/Symphony/Choral/Special Music/Pep Band	-	-	-	12,079	-	-	12,079	12,079	0.00%
Performing Arts Fees	-	-	-	451,099	-	-	451,099	273,995	64.64%
TOTAL ARTS, HUMANITIES & SOCIAL SCIENCES	11,025,333	3,528,107	-	653,683	-	-	15,207,123	14,907,974	2.01%
HEALTH & BEHAVIORAL SCIENCES									
Dept of Communication Science & Disorders	964,710	308,707	-	41,818	-	-	1,315,235	1,291,890	1.81%
Exercise and Sport Science	1,225,731	392,234	10,000	47,499	-	-	1,675,464	1,578,984	6.11%
Dept of Nutrition & Family Sciences	712,149	227,888	-	55,939	-	-	995,976	981,302	1.50%

				2024-2025					
								Oct Rev	
			GA/Student	Supplies	Capital			2023-2024	% Change
	Salaries	Fringes	& Extra Help	& Services	Equipment	Transfers	TOTAL	TOTAL	Previous Year
HEALTH & BEHAVIORAL SCIENCES - CONT.									
Psychology/Counseling	1,571,573	502,903	-	59,387	-	-	2,133,863	2,086,671	2.26%
Health Sciences	819,598	262,271	-	46,007	-	-	1,127,876	1,113,687	1.27%
School of Nursing	2,128,026	680,968	-	65,477	-	-	2,874,471	2,816,031	2.08%
Nursing Graduate & Assessment	-	-	-	19,810	-	-	19,810	19,810	0.00%
Occupational Therapy	886,195	283,583	-	35,539	-	-	1,205,317	1,268,993	-5.02%
Physical Therapy	1,439,547	460,655	-	100,513	-	-	2,000,715	1,990,654	0.51%
Military Science	27,581	8,826	-	3,816	-	-	40,223	39,509	1.81%
Physical Therapy Special	-	-	-	1,774	-	-	1,774	1,774	0.00%
TOTAL HEALTH & BEHAVIORAL SCIENCES	9,775,110	3,128,035	10,000	477,579	-	-	13,390,724	13,189,305	1.53%
BUSINESS ADMINISTRATION									
Marketing and Management	2,159,661	691,092	-	6,860	-	-	2,857,613	2,803,730	1.92%
Master Business Administration	72,888	23,324	-	2,039	-	-	98,251	96,365	1.96%
Economics	1,794,143	574,126	-	7,801	-	-	2,376,070	2,333,398	1.83%
Computer Information Systems & Analytics	1,224,155	391,730	-	5,914	-	-	1,621,799	1,592,703	1.83%
Accounting	1,373,411	439,491	-	6,500	-	-	1,819,402	1,789,988	1.64%
AACSB Support	19,466	6,229	-	-	-	-	25,695	25,695	0.00%
TOTAL BUSINESS ADMINISTRATION	6,643,724	2,125,992	-	29,114	-	-	8,798,830	8,641,879	1.82%
EDUCATION									
Dept of Elem, Literacy, & Special Educ	1,025,820	328,262	-	26,729	_	-	1,380,811	1,564,822	-11.76%
Teaching & Learning	1,025,820	376,710	-	32,080	-	-	1,586,008	1,539,499	-11.70% 3.02%
Candidate Services & Field Experience	1,177,210 122,147	39.087	-	52,080 72,297	-	-	233,531	230,628	1.26%
Technology Learning Center	83,514	26,725	-	3,091	-	-	113,330	111,400	1.20%
Leadership Studies	899,311	287,779	-	25,729	-	-	1,212,819	1,218,013	-0.43%
NCATE	6,148	1,967	-	4,400	-	-	1,212,319 12,515	1,218,015	-0.43%
TOTAL EDUCATION	3,314,158	1,060,530	-	164,326	-		4,539,014	4,676,877	-2.95%
IOTAL EDUCATION	5,514,150	1,000,000	_	104,520	-	-	4,000,014	4,070,077	-2.5570
CENTER GLOBAL LEARNING & ENGAGEMENT	497,026	159,048	-	32,169	-	-	688,243	674,158	2.09%
ED ABROAD & NATIONAL STUDENT EXC	-	-	-	8,104	_	-	8,104	8.104	0.00%
INTENSIVE ENGLISH	163,086	52,188	_	7,649	_	_	222,923	218,701	1.93%
HONORS COLLEGE	603,180	193,018	_	81,951	_	_	878,149	862,567	1.81%
GRADUATE ASSISTANTS	-	-	1,273,082	-	_	_	1,273,082	1,273,082	0.00%
LEARNING COMMUNITIES	122,321	39,143	27,000	25,777	_	_	214,241	428,824	-50.04%
CTR FOR EXC IN TEACH & ACAD LEADSHP	278,676	89,176	-	47,485	-	-	415,337	408,166	1.76%
on i on hao in tenon whomb headoni	210,010	00,170	5	-1,-00	-	2	410,007	400,100	1.70/0

$ \begin{array}{ c c c c c c c c c c c c c c c c c c c$					2024-2025					
Summer Teaching Salaries Fringes & Extra Help & Services Equipment Transfers TOTAL Previous Year SUMMER SCHOL PROFITS 1,9 - - 75,409 75,609 0,00% SUMMER SCHOL PROFITS - - 78,009 - 76,409 75,409 0,00% NSTRUCTIONAL RESERVE 671,988 175,863 - 6,004 - - 731,440 715,327 2,25% UCA OXLINE 123,860 3175,863 - - - 6,004 - - 163,627 0,00% UCA OXLINE 92,187 123,660 31,000 12,148 - - 143,835 143,641 1,454% CONCURENT ENROLLMENT - - - 5,063 - 73,543 79,543 143,641 1,454% 1,430% 1,430% 1,430% 1,430% 1,430% 1,454% 0,00% - - 1,563 0,00% 1,563 0,00% 0,60,00 - - 1										
SUMMER TACHINO SALARY 1,937,061 619,860 - - - 2,356,921 2,356,921 2,356,921 0,00% INSTRUCTIONAL RESERVE 671,988 215,036 - - - - 731,440 715,272 2,255 DEP OF STUDENT TRANSITIONS 123,960 33,667 - - - - 731,440 715,272 2,255 UCONLINE 123,960 33,667 - - - 144,627 163,627 10,005 CONURERT ENROLLMENT - - 163,627 123,260 21,006 - - 144,627 163,627 0,005 OCE NON-CREDAT - - - 144,627 163,63 - - 73,440 71,943 0.005 AVIATION ACADEWY 107,456 34,395 - 71,939 - - 213,260 211,084 1.305 AC CODING ACADEWY 74,091 23,705 - 670,800 - - 73,443 0.055 AC CODING ACADEWY 70,616 1,321,082 2,978,851 9,195 - </td <td></td> <td>~ • •</td> <td></td> <td></td> <td></td> <td></td> <td></td> <td></td> <td></td> <td></td>		~ • •								
SUMMER SCHOOL PROFITS - - - 78,409 - - 78,409 78,409 0.00% DRSTRUCTONAL RESERVE 671,988 215,036 - - - 78,409 78,409 0.00% DEPT OF STUDENT TRANSITIONS 549,573 175,863 - 6,004 - - 73,140 715,327 2.25% UCA ONLINE 123,960 39,667 - - - 163,627 163,627 100% CONCURRENT ENROLLMENT 92,187 29,500 11,000 12,148 - - 123,520 21,044 1.30% CONCURRENT ENROLLMENT 107,866 34,395 - 71,939 - - 279,543 79,543 79,543 79,540 1.30% CONCURRENT AL & COMMUNITY ENGAGED LEARNING 55,040 17,613 - 207,697 - - 78,640 - 28,753 0.0% - 78,640 - 2,856,00 - - 78,640 - 149,753 4,55				& Extra Help	& Services	Equipment	Transfers	_	-	
INSTRUCTIONAL RESERVE 67,988 215,036 - - - 88,024 594,354 49,245 UCA ONLINE 123,960 38,667 - - - 731,440 715,327 2,25% UCA ONLINE 123,960 38,667 - - - 163,627 1		1,937,061	619,860	-	-	-	-	, ,		
DEPT OF STUDENT TRANSITIONS 549.773 175.863 - 6,004 - - 731.440 715.327 22.355 UCA ONLINE 123.960 32.960 11,000 12.148 - - 163.627 1163.627 123.960 15.053 - - 163.627 114.855 142.641 1.5455 OCE NON-CREDIT - - 5.053 - - 5.053 - - 5.053 0.00% OCE NON-CREDIT 107.486 34.395 - 71.939 - - 73.543 0.00% AVIATION ACADEMY 74.091 2.70,807 - - 450.73 467.310 2.88% TOTALISTRUCTION 43.846.485 14.921,922,978.851 9.195 - 62.86,488 60.00% 2.6155 RESEARCH - - - 9.156 - 137.629 145.933 -5.69% Academic Research Administration 101.822 32.854 - 9.156 - 137.629 14		-	-	-	78,409	-	-	,	· · · ·	
$\begin{array}{c c c c c c c c c c c c c c c c c c c $,		-	-	-	-	, .	· · · ·	
TUTORING SERVICES 99,187 29,00 11,000 12,148 144,835 142,641 1.54% CONCURRENT ENROLLMENT - - - 5,053 - 5,053 - 5,053 0.00% OCE NON-CREDIT 107,486 34,395 71,933 213,820 211,084 1.30% EXPERIENTIAL & COMMUNITY ENGAGED LEARNING 55,040 17,4091 23,709 66,900 - 79,543 79,543 0.00% AVLATION ACADEMY 206,861 66,195 207,697 430,753 467,310 2.88% TOTAL INSTRUCTION 43,846,485 14,030,875 1,321,082 2,978,851 9,195 62,186,488 60,60,20 2.81% Research Administration 101,822 32,583 3,224 - 137,629 145,933 -5.69% Academic Research Compliance 95,165 - 95,165 0.00% 36,165 0.42% 0.00% <td< td=""><td></td><td>· · · · · · · · · · · · · · · · · · ·</td><td></td><td>-</td><td>6,004</td><td>-</td><td>-</td><td>,</td><td>· · · ·</td><td></td></td<>		· · · · · · · · · · · · · · · · · · ·		-	6,004	-	-	,	· · · ·	
CONCURRENT ENROLLMENT - - - 5,053 - - 5,053 5,053 5,053 0,00% COCE NON-CREDIT 107,456 34,395 - 71,939 - 213,820 211,084 1.30% EXPERIENTIAL & COMMUNITY ENGAGED LEARNING 55,040 17,613 - 6,800 - - 79,643 79,543 0.00% AVLATION ACADEMY 205,861 66,195 - 207,697 - - 480,7354 467,310 2.88% TOTAL INSTRUCTION 43,846,485 14,030,876 1,321,082 2,978,851 9,195 - 62,186,488 60,604,020 2.61% RESEARCH Research Administration 101,822 32,583 - - 137,629 145,933 -5.69% Academic Research Compliance 101,822 32,583 - - 131,106 28,452 4.24% Sponsored Programs Admin 222,886 71,233 - 16,897 - 56,498 61,772 0.05% <t< td=""><td></td><td></td><td></td><td>-</td><td>-</td><td>-</td><td>-</td><td></td><td></td><td></td></t<>				-	-	-	-			
OCE NON-CREDIT 107,486 34,395 - 71,939 - - 213,820 211,084 1.30% EXPERIENTIAL & COMMUNITY ENGAGED LEARNING 55,040 17,613 - 6,890 - - 79,543 0.00% AVLATION ACADEMY 206,861 66,195 - 207,697 - - 480,753 467,310 2.88% TOTAL INSTRUCTION 43,846,485 14,030,875 1,321,082 2.978,851 9,195 - 62,186,486 467,310 2.88% Research Administration 101,822 32,583 - 3.224 - - 137,629 145,933 -5.69% Academic Research Administration 101,822 32,583 - 3.224 - - 137,629 145,933 -5.69% Sponsored Programs Admin 222,886 71,323 - 16,897 - 311,106 298,452 4.24% Sponsored Programs Research & Grant Development - - 56,498 - - 500,712 497,005		92,187	29,500	11,000	,	-	-	,		
EXPERTENTIAL & COMMUNITY ENGAGED LEARNING 55,040 17,613 - 6,890 - - 79,543 79,543 0.00% AVIATION ACADEMY 74,091 23,709 - 670,800 - - 78,640 467,310 2.88% AR CODING ACADEMY 206,661 66,195 207,697 - - 4480,753 467,310 2.88% TOTAL INSTRUCTION 43,846,485 14,030,875 1,321,082 2.978,851 9,195 - 62,186,488 60,604,020 2.61% RESEARCH - - - 37,629 145,933 -5.69% - - 37,629 145,933 -5.69% - 0.0% Sponsored Programs Admin 222,886 71,323 - 16,897 - - 311,106 298,452 4.24% Sponsored Programs Research & Grant Development - - 56,498 - 0.00% - - 56,498 - 0.27% - - 662,333 657,724 0.00% - -				-	,	-	-		· · · ·	
AVIATION ACADEMY AR CODING ACADEMY TOTAL RESEARCH 74.091 23.709 - 670,800 - - 768,600 467,310 2.88% RESEARCH Research Administration 101,822 32,583 - 3,224 - - 62,186,488 60,604,020 2.61% Sponsored Programs Admin 101,822 32,583 - 3,224 - - 137,629 145,933 -5.69% Academic Research Compliance 101,822 32,583 - 3,224 - - 95,165 95,165 90,953 4.5,933 -5.69% Sponsored Programs Admin 101,822 32,583 - 3,224 - - 95,165 95,165 90,953 4.24% Research Compliance 101,822 32,583 - 1,347 - - 61,935 61,676 0.42% Sponsored Programs Research & Grant Development - - 56,498 - - 56,498 0.00% OCE Camps & Conferences 144,225 46,152 - 310,335 - - 2,979 0.07% Baum Art Gallery		· · · · · · · · · · · · · · · · · · ·		-		-	-			
$ \begin{array}{c c c c c c c c c c c c c c c c c c c $		· · · · · · · · · · · · · · · · · · ·			,	-	-	,	79,543	0.00%
TOTAL INSTRUCTION 43,846,485 14,030,875 1,321,082 2,978,851 9,195 - 62,186,488 60,604,020 2.61% RESEARCH Research Administration 101,822 32,583 - 3,224 - - 137,629 145,933 -5.69% Academic Research - - 95,165 - - 95,165 0.00% Sponsored Programs Admin 222,886 71,323 - 16,897 - - 311,106 298,452 4,24% Research Compliance 45,900 14,688 - 1,347 - - 61,935 61,676 0.42% Sponsored Programs Research & Grant Development - - - 56,498 - - 62,333 657,724 0.70% PUBLIC SERVICE - - - 2,979 - - 2,979 2,979 0.00% Baum Art Gallery - - - 4,183 - - 4,183 0,189,002 5,42%		· · · · · · · · · · · · · · · · · · ·		-	,	-		,	10. 010	2.000
RESEARCH 101,822 32,583 - 3,224 - - 137,629 145,933 -5,69% Academic Research - - 95,165 - - 95,165 95,165 95,165 0,00% Sponsored Programs Admin 222,886 71,323 - 16,897 - - 311,106 298,452 4.24% Sponsored Programs Research & Grant Development - - 56,498 - - 56,498 - - 56,498 0,00% TOTAL RESEARCH 370,608 118,594 - 173,181 - - 662,333 657,724 0,70% PUBLIC SERVICE - - - 2,979 - - 2,979 2,979 2,979 0,00% Bum Art Gallery - - - 4,183 - - 4,183 4,183 0,00% Baum Art Gallery - - - 4,183 - - 4,183 0,00% 5,42%				-	,	-				
Research Administration 101,822 32,583 - 3,224 - - 137,629 145,933 5.69% Academic Research - - - - 95,165 - - 95,165 142% 95,165 <td>TOTAL INSTRUCTION</td> <td>43,846,485</td> <td>14,030,875</td> <td>1,321,082</td> <td>2,978,851</td> <td>9,195</td> <td>-</td> <td>62,186,488</td> <td>60,604,020</td> <td>2.61%</td>	TOTAL INSTRUCTION	43,846,485	14,030,875	1,321,082	2,978,851	9,195	-	62,186,488	60,604,020	2.61%
Research Administration 101,822 32,583 - 3,224 - - 137,629 145,933 5.69% Academic Research - - - - 95,165 - - 95,165 142% 95,165 <td>DESEADCH</td> <td></td> <td></td> <td></td> <td></td> <td></td> <td></td> <td></td> <td></td> <td></td>	DESEADCH									
Academic Research - - - 95,165 - - 95,165 95,125 96,128 96,128 96,128 96,128 96,128 96,128 96,128 96,128 96,128 96,128 96,128 96,12		101 000	99 509		9.994			197 690	145 099	5 00%
$ \begin{array}{c c c c c c c c c c c c c c c c c c c $		101,822	32,983		,			,	· · · ·	
Research Compliance 44,900 14,688 - 1,347 - - 61,935 61,676 0.42% Sponsored Programs Research & Grant Development TOTAL RESEARCH - - - 56,498 - - 56,498 0.00% TOTAL RESEARCH 370,608 118,594 - 173,131 - - 662,333 657,724 0.70% PUBLIC SERVICE OCE Camps & Conferences 144,225 46,152 - 310,335 - - 500,712 497,005 0.75% Arkansas Model UN - - - 4,183 - - 4,183 4,183 0.00% Baum Art Gallery - - - 4,183 - - 1,148,012 1,089,002 5.42% Windgate Center 40,800 13,056 - 37,720 - 1,448,012 1,089,002 5.42% Opera Workshop - - - 524 - 524 524 0.00% Boys State <td< td=""><td></td><td>-</td><td>-</td><td></td><td> ,</td><td></td><td></td><td> ,</td><td>,</td><td></td></td<>		-	-		,			,	,	
Sponsored Programs Research & Grant Development TOTAL RESEARCH - - 56,498 - - 56,498 0.00% TOTAL RESEARCH 370,608 118,594 - 173,131 - - 662,333 657,724 0.70% PUBLIC SERVICE OCE Camps & Conferences 144,225 46,152 - 310,335 - - 500,712 497,005 0.75% Arkansas Model UN Baum Art Gallery - - - 2,979 - - 2,979 2,979 0.00% Baum Art Gallery - - - 4,183 - - 1,148,012 1,089,002 54.22% Windgate Center 40,800 13,056 - 37,720 - - 1,145,61 1,145,012 1,089,002 54.22% Windgate Center 40,800 13,056 - 37,720 - - 1,456 1,456 0.00% Opera Workshop - - - 524 - - 5,826 5,826 0.00%<		· · · · · · · · · · · · · · · · · · ·			-)	-		,	· · · ·	
TOTAL RESEARCH 370,608 118,594 - 173,131 - - 662,333 657,724 0.70% PUBLIC SERVICE - - - - - 662,333 657,724 0.70% OCE Camps & Conferences 144,225 46,152 - 310,335 - - 500,712 497,005 0.75% Arkansas Model UN - - - 2,979 - - 2,979 2,979 2,979 0.00% Baum Art Gallery - - - 4,183 - 4,183 1,48,012 1,08,002 5,42% Windgate Center 40,800 130,566 - 37,720 - - 91,576 95,800 -4,41% Ida Waldran Auditorium - - - 1,456 - 91,576 95,800 -4,41% Ida Waldran Auditorium - - - 1,456 - 91,576 95,800 -4,41% Ida Waldran Auditorium - - - 524 - 524 524 0.00% 00%		45,900	14,000		,	-		,	· · · ·	
PUBLIC SERVICE 144,225 46,152 - 310,335 - - 500,712 497,005 0.75% Arkansas Model UN - - 2,979 - - 2,979 0.00% Baum Art Gallery - - 4,183 - - 4,183 4,183 0.00% Reynolds Performance Hall 337,852 108,113 - 702,047 - - 1,148,012 1,089,002 5.42% Windgate Center 40,800 13,056 - 37,720 - - 91,576 95,800 -4.41% Ida Waldran Auditorium - - - 1,456 - - 1,456 1,456 0.00% Opera Workshop - - - 5,826 - 5,826 5,826 0.00% Boys State - - - - 5,826 - 5,826 5,826 0.00% Mashburn Institute 24,250 7,760 - 13,473 - - 45,483 45,483 0.00%		270 608	119 504							
OCE Camps & Conferences 144,225 46,152 - 310,335 - - 500,712 497,005 0.75% Arkansas Model UN - - - 2,979 - - 2,979 2,979 0.00% Baum Art Gallery - - - 4,183 - - 4,183 4,183 0.00% Reynolds Performance Hall 337,852 108,113 - 702,047 - - 1,148,012 1,089,002 5,42% Windgate Center 40,800 13,056 - 37,720 - - 91,576 95,800 -4.41% Ida Waldran Auditorium - - - 1,456 - 0.00% Opera Workshop - - - 524 - - 524 524 0.00% Boys State - - - 5,826 - 5,826 5,826 0.00% Faculty Service - - 688 - -	IOTAL RESEARCH	370,008	110,004	-	175,151	-	-	002,333	057,724	0.7070
OCE Camps & Conferences 144,225 46,152 - 310,335 - - 500,712 497,005 0.75% Arkansas Model UN - - - 2,979 - - 2,979 2,979 0.00% Baum Art Gallery - - - 4,183 - - 4,183 4,183 0.00% Reynolds Performance Hall 337,852 108,113 - 702,047 - - 1,148,012 1,089,002 5,42% Windgate Center 40,800 13,056 - 37,720 - - 91,576 95,800 -4.41% Ida Waldran Auditorium - - - 1,456 - 0.00% Opera Workshop - - - 524 - - 524 524 0.00% Boys State - - - 5,826 - 5,826 5,826 0.00% Faculty Service - - 688 - -										
OCE Camps & Conferences 144,225 46,152 - 310,335 - - 500,712 497,005 0.75% Arkansas Model UN - - - 2,979 - - 2,979 2,979 0.00% Baum Art Gallery - - - 4,183 - - 4,183 4,183 0.00% Reynolds Performance Hall 337,852 108,113 - 702,047 - - 1,148,012 1,089,002 5,42% Windgate Center 40,800 13,056 - 37,720 - - 91,576 95,800 -4.41% Ida Waldran Auditorium - - - 1,456 - 0.00% Opera Workshop - - - 524 - - 524 524 0.00% Boys State - - - 5,826 - 5,826 5,826 0.00% Faculty Service - - 688 - -	PUBLIC SERVICE									
Arkansas Model UN2,9792,9792,9790.00%Baum Art Gallery4,1834,1834,1830.00%Reynolds Performance Hall337,852108,113-702,0471,148,0121,089,0025.42%Windgate Center40,80013,056-37,72091,57695,800-4.41%Ida Waldran Auditorium1,4561,4561,4560.00%Opera Workshop5245245240.00%Boys State5,8265,8265.8260.00%Faculty Service6886886880.00%Mashburn Institute24,2507,760-13,47345,48345,4830.00%		144 225	46 152	_	310 335	-	-	500 712	497 005	0.75%
Baum Art Gallery - - - 4,183 - - 4,183 4,183 0.00% Reynolds Performance Hall 337,852 108,113 - 702,047 - - 1,148,012 1,089,002 5.42% Windgate Center 40,800 13,056 - 37,720 - - 91,576 95,800 -4.41% Ida Waldran Auditorium - - - 1,456 - - 91,576 95,800 -4.41% Opera Workshop - - - 1,456 - - 1,456 1,456 0.00% Boys State - - - 5,826 - - 5,826 5,826 5,826 5,826 0.00% Mashburn Institute 24,250 7,760 - 13,473 - - 45,483 45,483 0.00%		-	-	_	,	-	-	,	· · · ·	
Reynolds Performance Hall 337,852 108,113 - 702,047 - - 1,140,012 1,089,002 5.42% Windgate Center 40,800 13,056 - 37,720 - - 91,576 95,800 -4.41% Ida Waldran Auditorium - - - 1,456 - - 1,456 1,456 0.00% Opera Workshop - - - 524 - - 524 0.00% Boys State - - - 5,826 - 5,826 5,826 5,826 5,826 0.00% Mashburn Institute 24,250 7,760 - 13,473 - - 45,483 45,483 0.00%		_	_	_	,	-	-	,	· · · ·	
Windgate Center 40,800 13,056 - 37,720 - - 91,576 99,800 -4.41% Ida Waldran Auditorium - - - 1,456 - - 1,456 1,456 0.00% Opera Workshop - - - 524 - - 524 524 0.00% Boys State - - - 5,826 - - 5,826 0.00% Faculty Service - - - 688 - - 688 688 0.00% Mashburn Institute 24,250 7,760 - 13,473 - - 45,483 45,483 0.00%		337.852	108,113	-		-				
Ida Waldran Auditorium - - 1,456 - 1,456 1,456 0.00% Opera Workshop - - 524 - - 524 524 0.00% Boys State - - 5,826 - - 5,826 5,826 0.00% Faculty Service - - 688 - - 688 688 0.00% Mashburn Institute 24,250 7,760 - 13,473 - - 45,483 45,483 0.00%		· · · · · · · · · · · · · · · · · · ·) -	-	,	-	-	, ,		
Opera Workshop - - 524 - 524 500% Boys State - - - 5,826 - - 5,826 5,826 0.00% Faculty Service - - - 688 - - 688 688 0.00% Mashburn Institute 24,250 7,760 - 13,473 - - 45,483 45,483 0.00%	8	-	-	-	1.456	-	-	,	· · · ·	0.00%
Boys State - - 5,826 - - 5,826 0.00% Faculty Service - - - 688 - - 688 0.00% Mashburn Institute 24,250 7,760 - 13,473 - - 45,483 45,483 0.00%		-	-	-	,	-	-	,	· · · ·	
Mashburn Institute 24,250 7,760 - 13,473 45,483 0.00%		-	-	-	5,826	-	-	5,826	5,826	
Mashburn Institute 24,250 7,760 - 13,473 - - 45,483 45,483 0.00%	·	-	-	-	688	-	-	688	· · · ·	0.00%
		24,250	7,760	-	13,473	-	-	45,483	45,483	0.00%
	Oxford American	-	-	11,000	64,000	-	-	75,000	75,000	0.00%

				2024-2025					
								Oct Rev	
			GA/Student	Supplies	Capital			2023-2024	% Change
	Salaries	Fringes	& Extra Help	& Services	Equipment	Transfers	TOTAL	TOTAL	Previous Year
PUBLIC SERVICE - CONT.									
UCA STEM	-	-	-	-	-	-	-	-	0.00%
OCE Center for Community & Econ Develop	156,632	50,122	14,000	35,727	-	-	256,481	245,076	4.65%
CBA Technology Services TOTAL PUBLIC SERVICE	-	-	-	4,647	-	-	4,647	4,647	0.00%
TOTAL PUBLIC SERVICE	703,759	225,203	25,000	1,183,605	-	-	2,137,567	2,067,669	3.38%
ACADEMIC SUPPORT									
ACADEMIC SCITCRI									
TORREYSON LIBRARY									
Operating Expenses /Library Holdings	1,146,704	366,945	-	819,868	-	-	2,333,517	2,290,822	1.86%
Library Usage Fee	158,740	50,797	-	594,871	-	-	804,408	876,587	-8.23%
TOTAL TORREYSON LIBRARY	1,305,444	417,742	-	1,414,739	-	-	3,137,925	3,167,409	-0.93%
		,		, ,			, ,		
ORGANIZED ACTIVITIES									
Film Program	-	-	-	7,851	-	-	7,851	7,851	0.00%
Interprofessional Teaching Clinic	176,868	56,598	-	-	-	-	233,466	229,944	1.53%
Special Ed Clinic	-	-	-	1,019	-	-	1,019	1,019	0.00%
Communication Science & Disorders Clinic	-	-	-	19,666	-	-	19,666	9,573	105.43%
Community Language School	-	-	-	5,923	-	-	5,923	18,423	-67.85%
UCA Debate	-	-	-	12,981	-	-	12,981	2,981	335.46%
Channel 6	44,000	14,080	-	9,932	-	-	68,012	66,899	1.66%
Child Study	116,619	37,318	-	22,282	-	-	176,219	162,409	8.50%
Reading Center	-	-	-	862	-	-	862	862	0.00%
TOTAL ORGANIZED ACTIVITIES	337,487	107,996	-	80,516	-	-	525,999	499,961	5.21%
OTHER ACADEMIC SUPPORT									
Dean of Graduate School	229,884	73,563	-	55,487	-	-	358,934	328,926	9.12%
Office of Student Success	250,826	80,264	63,775	31,311	-	-	426,176	419,359	1.63%
Athletic Academic Advising	103,015	32,965	7,761	880	-	-	144,621	139,861	3.40%
Audio Visual	43,860	14,035	-	3,790	8,199	-	69,884	68,775	1.61%
Dean of Health & Behavioral Sciences	280,597	89,791	20,000	23,727	-	-	414,115	406,851	1.79%
Dean of Business	479,274	153,368	-	37,090	-	-	669,732	656,313	2.04%
Dean of Education	328,234	105,035	-	20,298	-	-	453,567	444,715	1.99%
Dean of Natural Sciences/Mathematics	399,282	127,770	-	24,909	-	-	551,961	531,014	3.94%
Dean of Arts, Humanities, & Social Sciences	378,150	121,008	-	32,733	-	-	531,891	522,103	1.87%

SalariesFringes& Extra Help& ServicesEquipOTHER ACADEMIC SUPPORT - CONT. Academic Advising Center915,345 $292,910$ -13,74913OCE Administration915,345 $292,910$ -13,74913132,848-54,954Computer Charge/Support - Instructional Depts2,951,865145,65646,610-1,117Assessment & General Education113,54936,336-156,629336156,6293Summer School Admin8,740110,27933,514-10,279Business Collaborations24,0007,680-250,000250,000250,000250,000Exemplary Studies719TOTAL ACADEMIC SUPPORT5,854,4861,873,43591,5365,288,532STUDENT AFFAIRS670,029214,409-36,841Registrar's Office670,029214,409-36,841-201,570 <th>apital ipment Transfers </th> <th>TOTAL 1,222,004 602,952 2,951,865 193,383 306,514 8,740 115,000 148,526</th> <th>Oct Rev 2023-2024 TOTAL 1,151,482 634,116 2,741,055 189,613 217,075 2,740</th> <th>% Change Previous Year 6.12% -4.91% 7.69% 1.99%</th>	apital ipment Transfers	TOTAL 1,222,004 602,952 2,951,865 193,383 306,514 8,740 115,000 148,526	Oct Rev 2023-2024 TOTAL 1,151,482 634,116 2,741,055 189,613 217,075 2,740	% Change Previous Year 6.12% -4.91% 7.69% 1.99%
SalariesFringes& Extra Help& ServicesEquipOTHER ACADEMIC SUPPORT - CONT. Academic Advising Center915,345 $292,910$ -13,749OCE Administration915,345 $292,910$ -13,749OCE Administration415,150132,848- $54,954$ Computer Charge/Support - Instructional Depts2,951,865Associate Provost145,65646,610-1,117Assessment & General Education113,549 $36,336$ -156,629Summer School Admin8,740Interview Travel115,000104,733University Testing104,733 $33,514$ -10,279Business Collaborations24,0007,680-250,000Exemplary Studies719TOTAL ACADEMIC SUPPORT5,854,4861,873,43591,5365,288,532STUDENT AFFAIRS201,570Registrar's Office670,029214,409-36,841Admissions & Enrollment Services745,990238,717-201,570Online Transfers & Returning Students286,94391,8229,00012,292Catalogue & Bulletins508Career Services263,93084,458-926Student Financial Aid844,079270,105-68,125Counseling Center482,770154,48620,00046,595	Transfers - - - - - - - - - - - - - - - - - - - - - - - - - - - - - - - - - - <td>1,222,004 602,952 2,951,865 193,383 306,514 8,740 115,000</td> <td>TOTAL 1,151,482 634,116 2,741,055 189,613 217,075</td> <td>Previous Year 6.12% -4.91% 7.69%</td>	1,222,004 602,952 2,951,865 193,383 306,514 8,740 115,000	TOTAL 1,151,482 634,116 2,741,055 189,613 217,075	Previous Year 6.12% -4.91% 7.69%
OTHER ACADEMIC SUPPORT - CONT. Academic Advising Center 915,345 292,910 - 13,749 OCE Administration 415,150 132,848 - 54,954 Computer Charge/Support - Instructional Depts - - 2,951,865 Associate Provost 113,549 36,336 - 156,629 Summer School Admin - - - 8,740 Interview Travel - - - 8,740 University Testing 104,733 33,514 - 10,279 Business Collaborations 24,000 7,680 - 250,000 Exemplary Studies - - - 719 TOTAL OTHER ACADEMIC SUPPORT 5,854,486 1,873,435 91,536 5,288,532 STUDENT AFFAIRS - - - 201,570 Online Transfers & Returning Students 286,943 91,822 9,000 12,292 Catalogue & Bulletins - - - 508 Career Services 263,930		1,222,004 602,952 2,951,865 193,383 306,514 8,740 115,000	1,151,482 634,116 2,741,055 189,613 217,075	6.12% -4.91% 7.69%
Academic Advising Center 915,345 292,910 - 13,749 OCE Administration 415,150 132,848 - 54,954 Computer Charge/Support - Instructional Depts - - 2,951,865 Associate Provost 145,656 46,610 - 1,117 Assessment & General Education 113,549 36,336 - 156,629 Summer School Admin - - - 8,740 Interview Travel - - - 8,740 University Testing 104,733 33,514 - 10,279 Business Collaborations 24,000 7,680 - 250,000 Exemplary Studies - - - 719 TOTAL OTHER ACADEMIC SUPPORT 5,854,486 1,873,435 91,536 5,288,532 STUDENT AFFAIRS 670,029 214,409 - 36,841 Admissions & Enrollment Services 745,990 238,717 - 201,570 Online Transfers & Returning Students 286,943 91,822 9,000 12,292 Catalogue & Bulletins - <t< td=""><td></td><td>602,952 2,951,865 193,383 306,514 8,740 115,000</td><td>634,116 2,741,055 189,613 217,075</td><td>-4.91% 7.69%</td></t<>		602,952 2,951,865 193,383 306,514 8,740 115,000	634,116 2,741,055 189,613 217,075	-4.91% 7.69%
OCE Administration 415,150 132,848 - 54,954 Computer Charge/Support - Instructional Depts - - 2,951,865 Associate Provost 145,656 46,610 - 1,117 Assessment & General Education 113,549 36,336 - 156,629 Summer School Admin - - 8,740 - 8,740 Interview Travel - - 115,000 102,79 - 102,79 Business Collaborations 24,000 7,680 - 250,000 - - 719 TOTAL OTHER ACADEMIC SUPPORT 4,211,555 1,347,697 91,536 3,793,277 - TOTAL ACADEMIC SUPPORT 5,854,486 1,873,435 91,536 5,288,532 STUDENT AFFAIRS - - 201,570 - 201,570 Online Transfers & Returning Students 286,943 91,822 9,000 12,292 Catalogue & Bulletins - - - 508 Career Services 263,930		602,952 2,951,865 193,383 306,514 8,740 115,000	634,116 2,741,055 189,613 217,075	-4.91% 7.69%
OCE Administration 415,150 132,848 - 54,954 Computer Charge/Support - Instructional Depts - - 2,951,865 Associate Provost 145,656 46,610 - 1,117 Assessment & General Education 113,549 36,336 - 156,629 Summer School Admin - - - 8,740 Interview Travel - - 115,000 University Testing 104,733 33,514 - 10,279 Business Collaborations 24,000 7,680 - 250,000 Exemplary Studies - - 719 - TOTAL OTHER ACADEMIC SUPPORT 4,211,555 1,347,697 91,536 3,793,277 TOTAL ACADEMIC SUPPORT 5,854,486 1,873,435 91,536 5,288,532 STUDENT AFFAIRS - - 201,570 Registrar's Office 670,029 214,409 - 36,841 Admissions & Enrollment Services 745,990 238,717 201,570		2,951,865 193,383 306,514 8,740 115,000	2,741,055 189,613 217,075	7.69%
Computer Charge/Support - Instructional Depts - - - 2,951,865 Associate Provost 145,656 46,610 - 1,117 Assessment & General Education 113,549 36,336 - 156,629 Summer School Admin - - - 8,740 Interview Travel - - - 115,000 University Testing 104,733 33,514 - 10,279 Business Collaborations 24,000 7,680 - 250,000 Exemplary Studies - - - 719 TOTAL OTHER ACADEMIC SUPPORT 4,211,555 1,347,697 91,536 3,793,277 TOTAL ACADEMIC SUPPORT 5,854,486 1,873,435 91,536 5,288,532 STUDENT AFFAIRS 670,029 214,409 - 36,841 Admissions & Enrollment Services 745,990 238,717 - 201,570 Online Transfers & Returning Students 286,943 91,822 9,000 12,292 Catalogue & Bulletins		2,951,865 193,383 306,514 8,740 115,000	2,741,055 189,613 217,075	7.69%
Associate Provost 145,656 46,610 - 1,117 Assessment & General Education 113,549 36,336 - 156,629 Summer School Admin - - - 8,740 Interview Travel - - - 115,000 University Testing 104,733 33,514 - 10,279 Business Collaborations 24,000 7,680 - 250,000 Exemplary Studies - - - 719 TOTAL OTHER ACADEMIC SUPPORT 4,211,555 1,347,697 91,536 3,793,277 TOTAL ACADEMIC SUPPORT 5,854,486 1,873,435 91,536 5,288,532 STUDENT AFFAIRS 670,029 214,409 - 36,841 Admissions & Enrollment Services 745,990 238,717 - 201,570 Online Transfers & Returning Students 286,943 91,822 9,000 12,292 Catalogue & Bulletins - - - 508 Career Services 263,930 84,458 - 926 Student Financial Aid 844,079		193,383 306,514 8,740 115,000	217,075	1.99%
Assessment & General Education 113,549 36,336 - 156,629 Summer School Admin - - - 8,740 Interview Travel - - - 115,000 University Testing 104,733 33,514 - 10,279 Business Collaborations 24,000 7,680 - 250,000 Exemplary Studies - - 719 TOTAL OTHER ACADEMIC SUPPORT 4,211,555 1,347,697 91,536 3,793,277 TOTAL ACADEMIC SUPPORT 5,854,486 1,873,435 91,536 5,288,532 STUDENT AFFAIRS 670,029 214,409 - 36,841 Admissions & Enrollment Services 745,990 238,717 - 201,570 Online Transfers & Returning Students 286,943 91,822 9,000 12,292 Catalogue & Bulletins - - - 508 Career Services 263,930 84,458 - 926 Student Financial Aid 844,079 270,105 - 68,125 Counseling Center 482,770 154,486	 	8,740 115,000		
Summer School Admin - - - 8,740 Interview Travel - - - 115,000 University Testing 104,733 33,514 - 10,279 Business Collaborations 24,000 7,680 - 250,000 Exemplary Studies - - 719 TOTAL OTHER ACADEMIC SUPPORT 4,211,555 1,347,697 91,536 3,793,277 TOTAL ACADEMIC SUPPORT 5,854,486 1,873,435 91,536 5,288,532 TOTAL ACADEMIC SUPPORT 5,854,486 1,873,435 91,536 5,288,532 STUDENT AFFAIRS 670,029 214,409 - 36,841 Admissions & Enrollment Services 745,990 238,717 - 201,570 Online Transfers & Returning Students 286,943 91,822 9,000 12,292 Catalogue & Bulletins - - - 508 Career Services 263,930 84,458 926 Student Financial Aid 844,079 270,105 - 68,125 Counseling Center 482,770 154,486 20,00		115,000	0 740	41.20%
University Testing 104,733 33,514 - 10,279 Business Collaborations 24,000 7,680 - 250,000 Exemplary Studies - - 719 TOTAL OTHER ACADEMIC SUPPORT 4,211,555 1,347,697 91,536 3,793,277 TOTAL ACADEMIC SUPPORT 5,854,486 1,873,435 91,536 5,288,532 STUDENT AFFAIRS 670,029 214,409 - 36,841 Admissions & Enrollment Services 745,990 238,717 - 201,570 Online Transfers & Returning Students 286,943 91,822 9,000 12,292 Catalogue & Bulletins - - 508 Career Services 263,930 84,458 - 926 Student Financial Aid 844,079 270,105 - 68,125 Counseling Center 482,770 154,486 20,000 46,595		· · · ·	8,740	0.00%
Business Collaborations 24,000 7,680 - 250,000 Exemplary Studies - - 719 TOTAL OTHER ACADEMIC SUPPORT 4,211,555 1,347,697 91,536 3,793,277 TOTAL ACADEMIC SUPPORT 5,854,486 1,873,435 91,536 5,288,532 STUDENT AFFAIRS 670,029 214,409 - 36,841 Admissions & Enrollment Services 745,990 238,717 - 201,570 Online Transfers & Returning Students 286,943 91,822 9,000 12,292 Catalogue & Bulletins - - - 508 Career Services 263,930 84,458 - 926 Student Financial Aid 844,079 270,105 - 68,125 Counseling Center 482,770 154,486 20,000 46,595		148.526	115,000	0.00%
Exemplary Studies - - 719 TOTAL OTHER ACADEMIC SUPPORT 4,211,555 1,347,697 91,536 3,793,277 TOTAL OTHER ACADEMIC SUPPORT 5,854,486 1,873,435 91,536 5,288,532 STUDENT AFFAIRS 5,854,486 1,873,435 91,536 5,288,532 STUDENT AFFAIRS 670,029 214,409 - 36,841 Admissions & Enrollment Services 745,990 238,717 - 201,570 Online Transfers & Returning Students 286,943 91,822 9,000 12,292 Catalogue & Bulletins - - - 508 Career Services 263,930 84,458 - 926 Student Financial Aid 844,079 270,105 - 68,125 Counseling Center 482,770 154,486 20,000 46,595			145,837	1.84%
TOTAL OTHER ACADEMIC SUPPORT 4,211,555 1,347,697 91,536 3,793,277 TOTAL ACADEMIC SUPPORT 5,854,486 1,873,435 91,536 5,288,532 STUDENT AFFAIRS Registrar's Office 670,029 214,409 - 36,841 Admissions & Enrollment Services 745,990 238,717 - 201,570 Online Transfers & Returning Students 286,943 91,822 9,000 12,292 Catalogue & Bulletins - - 508 Career Services 263,930 84,458 - 926 Student Financial Aid 844,079 270,105 - 68,125 Counseling Center 482,770 154,486 20,000 46,595		281,680	281,680	0.00%
TOTAL ACADEMIC SUPPORT 5,854,486 1,873,435 91,536 5,288,532 STUDENT AFFAIRS Registrar's Office 670,029 214,409 - 36,841 Admissions & Enrollment Services 745,990 238,717 - 201,570 Online Transfers & Returning Students 286,943 91,822 9,000 12,292 Catalogue & Bulletins - - 508 Career Services 263,930 84,458 - 926 Student Financial Aid 844,079 270,105 - 68,125 Counseling Center 482,770 154,486 20,000 46,595		719	719	0.00%
TOTAL ACADEMIC SUPPORT 5,854,486 1,873,435 91,536 5,288,532 STUDENT AFFAIRS Registrar's Office 670,029 214,409 - 36,841 Admissions & Enrollment Services 745,990 238,717 - 201,570 Online Transfers & Returning Students 286,943 91,822 9,000 12,292 Catalogue & Bulletins - - 508 Career Services 263,930 84,458 - 926 Student Financial Aid 844,079 270,105 - 68,125 Counseling Center 482,770 154,486 20,000 46,595	8.199 -	9.452.264	9,003,234	4.99%
STUDENT AFFAIRS 670,029 214,409 - 36,841 Admissions & Enrollment Services 745,990 238,717 - 201,570 Online Transfers & Returning Students 286,943 91,822 9,000 12,292 Catalogue & Bulletins - - 508 Career Services 263,930 84,458 - 926 Student Financial Aid 844,079 270,105 - 68,125 Counseling Center 482,770 154,486 20,000 46,595		-, - , -		
STUDENT AFFAIRS 670,029 214,409 - 36,841 Admissions & Enrollment Services 745,990 238,717 - 201,570 Online Transfers & Returning Students 286,943 91,822 9,000 12,292 Catalogue & Bulletins - - 508 Career Services 263,930 84,458 - 926 Student Financial Aid 844,079 270,105 - 68,125 Counseling Center 482,770 154,486 20,000 46,595	8,199 -	13,116,188	12,670,604	3.52%
Registrar's Office 670,029 214,409 - 36,841 Admissions & Enrollment Services 745,990 238,717 - 201,570 Online Transfers & Returning Students 286,943 91,822 9,000 12,292 Catalogue & Bulletins - - - 508 Career Services 263,930 84,458 - 926 Student Financial Aid 844,079 270,105 - 68,125 Counseling Center 482,770 154,486 20,000 46,595	-,	-, -,	,,	
Admissions & Enrollment Services 745,990 238,717 - 201,570 Online Transfers & Returning Students 286,943 91,822 9,000 12,292 Catalogue & Bulletins - - - 508 Career Services 263,930 84,458 - 926 Student Financial Aid 844,079 270,105 - 68,125 Counseling Center 482,770 154,486 20,000 46,595			1	
Online Transfers & Returning Students 286,943 91,822 9,000 12,292 Catalogue & Bulletins - - - 508 Career Services 263,930 84,458 - 926 Student Financial Aid 844,079 270,105 - 68,125 Counseling Center 482,770 154,486 20,000 46,595		921,279	871,876	5.67%
Online Transfers & Returning Students 286,943 91,822 9,000 12,292 Catalogue & Bulletins - - - 508 Career Services 263,930 84,458 - 926 Student Financial Aid 844,079 270,105 - 68,125 Counseling Center 482,770 154,486 20,000 46,595		1,186,277	1,261,000	-5.93%
Catalogue & Bulletins - - - 508 Career Services 263,930 84,458 - 926 Student Financial Aid 844,079 270,105 - 68,125 Counseling Center 482,770 154,486 20,000 46,595		400,057	418,153	-4.33%
Career Services 263,930 84,458 - 926 Student Financial Aid 844,079 270,105 - 68,125 Counseling Center 482,770 154,486 20,000 46,595		508	508	0.00%
Student Financial Aid 844,079 270,105 - 68,125 Counseling Center 482,770 154,486 20,000 46,595		349,314	342,562	1.97%
		1,182,309	1,161,865	1.76%
		703,851	688,826	2.18%
Dean of Students 155,424 49,736 - 3,500		208,660	203,654	2.46%
Miss UCA 7,500		7,500	7,500	0.00%
First Year Experience 12,055 3,858		15,913	11,350	40.20%
Intramurals 14,910 4,771		19,681	19.304	1.95%
Office of Accessibility Resources and Services 205,858 65,874 - 46,953		318,685	313,160	1.76%
OARS Transportation 43,330 13,866 - 2,351		59,547	58,187	2.34%
Student Life 197,175 63,096 17,000 23,265		300,536	291,362	3.15%
Diversity and Community 161,752 51,761 11,000 9,210		233,723	234,206	-0.21%
Internships & Cooperative Education 83,763 26,804 18,877 15,016		144,460	142,292	1.52%
Bear Experience 44,737 14,316 - 3,867		62,920	59,645	5.49%
Centralized Scheduling 17,479		17,479	17,479	0.00%
Center for Leadership Development 45,900 14,688 - 6,290		66,878	68,305	-2.09%
UCA Food Pantry 5,000 -		5,000	5,000	0.00%
IDEAL (Freshman Leadership) 4,150		4,150	4,432	-6.36%
Service & Leadership 3,100		3,100	3,325	-6.77%
Marketing/Recruiting 600,000		600,000	600,000	0.00%
Family Day 7.705		7,705	10,811	-28.73%
Student Affairs Operations		85,515	113,015	-24.33%
Student Support & Resource Center 71,511 22,883 - 3,760		98,154	96,529	1.68%
SGA Advisers 4,000		4,000	4,613	-13.29%
Project X 7.275		· · ·		-10.40/0
Veteran Services 46,818 14,982 - 4,000		7.275		
TOTAL STUDENT AFFAIRS 4,376,974 1,400,632 80,877 1,221,793		7,275 65,800	7,975 64,588	-8.78% 1.88%

				2024-2025					
								Oct Rev	
			GA/Student	Supplies	Capital			2023-2024	% Change
	Salaries	Fringes	& Extra Help	& Services	Equipment	Transfers	TOTAL	TOTAL	Previous Year
INSTITUTIONAL SUPPORT									
Board of Trustees	-	-	-	14,465	2,299	-	16,764	16,764	0.00%
President's Office	635,628	203,401	-	83,040	-	-	922,069	903,956	2.00%
Executive Vice President & Provost	459,436	147,020	11,000	1,062,409	-	-	1,679,865	1,561,138	7.61%
VP for Finance & Administration	204,378	65,401	-	55,736	-	-	325,515	551,008	-40.92%
Associate VP for Finance	270,868	86,678	-	-	-	-	357,546	-	100.00%
Division of Student Affairs	363,805	116,418	-	36,818	-	-	517,041	494,878	4.48%
VP for Institutional Advancement	186,911	59,812	-	1,500	-	-	248,223	243,416	1.97%
Chief of Staff	248,000	79,360	-	7,787	-	-	335,147	328,775	1.94%
Associate VP of Institutional Diversity	150,080	48,026	9,000	9,045	-	-	216,151	210,971	2.46%
Associate VP for Enrollment Management	444,011	142,084	-	-	-	-	586,095	442,395	32.48%
University Marketing/Communications	545,809	174,659	-	84,942	-	-	805,410	726,363	10.88%
Annual Media Relations	-	-	-	17,479	-	-	17,479	17,479	0.00%
Background Screening	-	-	-	13,029	-	-	13,029	13,029	0.00%
Institutional Research	238,557	76,338	-	22,216	-	-	337,111	330,984	1.85%
Information Technology	2,502,138	800,684	10,000	2,622,609	11,724	-	5,947,155	5,482,110	8.48%
Less Charges/Acad Support & Instruction	-	-	-	(2,951,865)	-	-	(2,951,865)	(2,741,055)	7.69%
Office-Institutional Advancement	1,014,873	324,759	-	129,833	-	-	1,469,465	1,320,059	11.32%
Budget Office	237,738	76,076	-	3,677	-	-	317,491	311,105	2.05%
Grants and Contracts Accounting	200,500	64,160	-	624	-	-	265,284	258,024	2.81%
Compliance Office for Fin & Adm	105,100	33,632	-	925	-	-	139,657	96,229	45.13%
Procurement & Travel Services	440,075	140,824	-	23,137	-	-	604,036	578,263	4.46%
Human Resources & Risk Management	930,499	297,760	-	162,726	-	-	1,390,985	1,113,608	24.91%
Employee Service Awards	-	-	-	1,748	-	-	1,748	1,748	0.00%
Employee Engagement & Enrichment	-	-	-	7,850	-	-	7,850	93,473	-91.60%
Internal Auditor	249,600	79,872	-	41,534	-	-	371,006	347,016	6.91%
Student Accounts	318,496	101,919	-	216,392	-	-	636,807	628,625	1.30%
Financial Accounting	531,219	169,990	-	9,498	-	-	710,707	589,348	20.59%
Inventory	32,168	10,294	-	874	-	-	43,336	42,515	1.93%
Office of Alumni Relations	125,128	40,041	-	40,862	-	-	206,031	202,818	1.58%
Environmental Health & Safety Office	28,781	9,210	-	8,802	-	-	46,793	45,815	2.13%
Campus Mail Service	-	-	-	1,880	-	-	1,880	1,880	0.00%
Staff Senate	-	-	-	3,883	-	-	3,883	3,883	0.00%
Faculty Senate	-	-	-	1,384	-	-	1,384	1,384	0.00%
Faculty Athletic Representative	-	-	-	450	-	-	450	450	0.00%
Institutional Membership	-	-	-	122,000	-	-	122,000	122,000	0.00%
Commencement	2,295	734	-	47,731	-	-	50,760	50,760	0.00%
Legal Counsel & Fees	262,879	84,121	-	11,148	-	-	358,148	351,383	1.93%
Liability Insurance	-	-	-	240,425	-	-	240,425	240,425	0.00%
Accreditation	-	-	-	51,935	-	-	51,935	51,935	0.00%
M&R Warehouse	-	-	-	1,748	-	-	1,748	1,748	0.00%

				2024-2025					
				2021 2025				Oct Rev	
			GA/Student	Supplies	Capital			2023-2024	% Change
	Salaries	Fringes	& Extra Help	& Services	Equipment	Transfers	TOTAL	TOTAL	Previous Year
		8.00			1.1		-		
INSTITUTIONAL SUPPORT - CONT.									
President's House	_	-	-	5,000	-	-	5,000	5,000	0.00%
Strategic Planning Council	_	-	-	583	-	-	583	583	0.00%
Staff Professional Development	_	_	_	32,045	-	-	32,045	32,045	0.00%
Bad Debt Expense	_	_	_	75,743	-	-	75,743	75,743	0.00%
Credit Card Fees	_	_	_	100,000	-	-	100,000	100,000	0.00%
VP for Finance & Admin Travel		_	-	350	-	-	350	350	0.00%
Legal Counsel Travel				1,500			1,500	1,500	0.00%
Wellness Coordinator		_	_	1,500	_	_	1,500	60,588	-100.00%
Office of Planned Giving	71.400	22,848	_			_	94.248	94.248	0.00%
UCA Special Events	52,020	16,646	_	28,214		-	96,880	95,534	1.41%
Contingency Reserve	305,560	404,037	1,571,406	1,860,154	100,000	_	4,241,157	4,066,584	4.29%
TOTAL INSTITUTIONAL SUPPORT	11,157,952	3,876,804	1,601,406	4,313,865	114.023	-	21,064,050	19,475,407	8.16%
IOTAL INSTITUTIONAL SUPPORT	11,107,992	5,070,004	1,001,400	4,010,000	114,025	-	21,004,030	15,475,407	0.10/0
PHYSICAL PLANT									
FIIISICAL FLANI									
OPERATION & MAINTENANCE									
Physical Plant Administration	723,035	231,371	-	1,018,310	-	-	1,972,716	954,215	106.74%
University Architect	-	201,011	-	16.254	-	-	16,254	16.254	0.00%
Building Maintenance	1,364,605	436,673	_	331,883	9,195	_	2,142,356	2,128,192	0.67%
University Police	1,748,424	559,496	-	41,924	3,208	-	2,353,052	2,315,050	1.64%
Custodial Care	1,295,337	414,508	-	497,726	2,299	_	2,209,870	2,010,000	1.43%
Grounds Maintenance	778,730	249,193	-	24,277	2,299	-	1,054,499	1,031,325	2.25%
Physical Plant Reserve	14,360	4,595	-	_ 1,_ 1,	2,200	-	18,955	3,276	0.00%
Property Insurance	14,500	4,000	_	479,660	_	_	479,660	479,660	0.00%
Warehouse	135,253	43,281	_	36,118			214,652	211,171	1.65%
Moving	148,294	47,454	_	7,051	_	_	202,799	199,829	1.49%
Buses/Shuttle	347,224	111,112	_	35,530			493,866	472,055	4.62%
E&G Space Rental/Facilities	547,224	-	-	157,367	-	-	157,367	157,367	0.00%
PBX	27,581	8,826	-	379,542	_	-	415,949	415,235	0.17%
Motor Pool	123,774	39,608	_	63,479	15,172	-	242,033	238,635	1.42%
Campus Construction Projects	120,774	-	_	81,569	15,172	-	81,569	238,055 81,569	0.00%
President's House Maintenance			_	8,740	4,598	-	13,338	13,338	0.00%
120 Elizabeth Guest House	-	-	_	2,914	4,000	-	2,914	2,914	0.00%
TOTAL OPERATION & MAINTENANCE	6,706,617	2,146,117	-	3,182,344	36,771	_	12,071,849	10,898,766	10.76%
TOTAL OF ERATION & MAINTENANCE	0,700,017	2,140,117	-	5,102,544	50,771	-	12,071,045	10,050,700	10.7070
UTILITIES									
District Cooling	_	-	-	70,789	_	-	70,789	70,789	0.00%
Purchased Utilities		_	-	2,098,278	_	-	2,098,278	2,098,278	0.00%
TOTAL UTILITIES	-		-	2,098,278	-	-	2,098,278	2,098,278	0.00%
IOTAL UTILITIES	-	-	-	2,105,007	-	-	2,105,007	2,105,007	0.00%
TOTAL PHYSICAL PLANT	6,706,617	2,146,117	-	5,351,411	36,771	-	14,240,916	13,067,833	8.98%

				2024-2025					
								Oct Rev	
			GA/Student	Supplies	Capital			2023-2024	% Change
	Salaries	Fringes	& Extra Help	& Services	Equipment	Transfers	TOTAL	TOTAL	Previous Year
SCHOLARSHIPS & FEE WAIVERS									
Academic	-	-	-	15,518,842	-	-	15,518,842	15,845,066	-2.06%
Band	-	-	-	-	-	-	-	420,000	-100.00%
Choir	-	-	-	-	-	-	-	145,000	-100.00%
Symphony	-	-	-	-	-	-	-	64,000	-100.00%
Keyboard	-	-	-	-	-	-	-	28,000	-100.00%
Applied Music	-	-	-	-	-	-	-	5,780	-100.00%
International Music	-	-	-	-	-	-	-	34,500	-100.00%
Purple Rage	-	-	-	-	-	-	-	27,300	-100.00%
Music Scholarships	-	-	-	759,580	-	-	759,580	-	100.00%
Broadcasting	-	-	-	7,500	-	-	7,500	7,500	0.00%
Theatre	-	_	-	15,000	-	-	15,000	15,000	0.00%
Art	-	_	-	18,200	-	-	18,200	18,200	0.00%
Interior Design	-	-	-	4,200	-	-	4,200	4,200	0.00%
Debate Scholarships	-	-	-	16,000	-	-	16,000	16,000	0.00%
Student Senate	-	-	-	85,000	-	-	85,000	85,000	0.00%
Conway Adult Education Scholarship	-	-	_	3,000	-	-	3,000	3,000	0.00%
Misc Performing Scholarships	-	- 1	_	586,000	_	-	586,000	423,100	38.50%
Student with Exceptional Circumstance	-	-	-	100,000	-	-	100,000	100,000	0.00%
International Fee Waivers	-	-	-	183,000	-	-	183,000	183,000	0.00%
Scholarship & Fee Waivers Contingency	_	_	_	212,931	_	_	212,931	212,931	0.00%
Misc Scholarships & Fee Waivers	_	_	-	563,704	-	_	563,704	563,704	0.00%
Upward Bound Bridge Scholarships	_	_	_	12.000	_	_	12,000	12,000	0.00%
Out-of-State Fee Waivers Undergrad/Grad	_	_	-	5,156,598	_	_	5,156,598	4,893,274	5.38%
Mentor Teacher Waivers	_	_	-	19,000	-	_	19,000	19,000	0.00%
International Keyboard	_	_	-		-	_	-	35.000	-100.00%
Student Success Challenge Scholarship	_	_	_	150,000	_	_	150,000	150,000	0.00%
Boys/Girls State	_	_	-	10,000	-	_	10,000	10,000	0.00%
Arch Ford Matching Scholarship	_		_	48,000	_		48,000	48,000	0.00%
Future Leaders		-	_	200,000	_	-	200,000	200,000	0.00%
	_	_	-	200,000	-	-	200,000	200,000	0.00%
Future Leaders Continuing TOTAL SCHOLARSHIP/FEE WAIVERS		-	-		-				0.42%
IUIAL SCHOLARSHIP/FEE WAIVERS	-	-	-	23,868,555	-	-	23,868,555	23,768,555	0.42%
FRINGE BENEFITS									
Teacher Retirement Matching	_	975,341	_		_	_	975,341	975,341	0.00%
State Retirement Matching	_	1,318,252	_		_	_	1,318,252	1,318,252	0.00%
TIAA Matching	_	6,486,000	_		_	_	6,486,000	5,886,000	10.19%
Social Security Matching	_	5,633,335	_		_	_	5,633,335	5,633,335	0.00%
Unemployment Insurance		150,000					150,000	150,000	0.00%
Workmen's Compensation		195,000	_	_	_		195,000	195,000	0.00%
Health Insurance		8,543,242	_	-	-	-	8,543,242	8,645,864	-1.19%
GAP		81,470	_	-	-	-	81,470	81,470	-1.19%
Life Insurance		65,809					65,809	65,809	0.00%
Dental Insurance		460,383					460,383	460,383	0.00%
Long Term Disability	-	400,383	-	-	-	_	82,309	82,309	0.00%
Athletic Events Admission	-	280,000	-	-	-		280,000	280,000	0.00%
Performing Arts Events Admission		30,000		-	_	-	30,000	30,000	0.00%
Faculty & Staff Fee Waivers		1,250,000		-	_	-	1,250,000	1,250,000	0.00%
Campus Recreation & Wellness Admin.	-	1,250,000	-	-	-	-		1,250,000	0.00%
	-		-	-	-		30,000		
Student Health Admin.	-	140,000 527,186	-	-	-	-	140,000 527,186	140,000 387,186	0.00%
Compensated Absences OPEB Benefits	-		-	-	-	-			36.16%
Less Transfer to E & G & Auxiliary	-	200,000 (26,448,327)	-	-	-	-	200,000 (26,448,327)	200,000 (25,810,949)	0.00% 2.47%
TOTAL FRINGE BENEFITS	-	(26,448,327)	-	-	-	-	(26,448,327)	(25,810,949)	0.00%
IVIAL FRINGE DENEFIIS	-	-	-	-	-	-	-	-	0.00%

	Change vious Year 3.49%
SalariesFringes& Extra Help& ServicesEquipmentTransfersTOTALTOTALPreviousTOTAL UNRESTRICTED - EDUCATIONAL & GENERAL EXPENDITURES <td< td=""><td>vious Year</td></td<>	vious Year
TOTAL UNRESTRICTED - EDUCATIONAL Image: constraint of the system of	
& GENERAL EXPENDITURES 73,016,881 23,671,660 3,119,901 44,379,743 168,188 - 144,356,373 139,486,807 E&G TRANSFERS MANDATORY TRANSFERS - - - - 144,356,373 139,486,807 Debt Retirement Funds - - - - 7,302,797 7,302,797 7,313,633 R&R-ADHE IHSB - - - - - 7,302,797 7,313,633 R&R-Windgate Center - - - - 220,375 220,375 TOTAL MANDATORY TRANSFERS - - - - 7,913,168 7,924,004 NON-MANDATORY TRANSFERS - - - - 7,913,168 7,924,004	3.49%
& GENERAL EXPENDITURES 73,016,881 23,671,660 3,119,901 44,379,743 168,188 - 144,356,373 139,486,807 E&G TRANSFERS MANDATORY TRANSFERS - - - - 144,356,373 139,486,807 Debt Retirement Funds - - - - 7,302,797 7,302,797 7,313,633 R&R-ADHE CCCS - - - - 7,302,797 7,313,633 130,388	3.49%
E&G TRANSFERS A - <	3.49%
E&G TRANSFERS A - <	
MANDATORY TRANSFERS Image: constraint of the state of th	
Debt Retirement Funds - - - - 7,302,797 7,302,797 7,31,633 R&R-ADHE CCCS - - - - 130,388 130,388 130,388 R&R-ADHE IHSB - - - - 220,375 220,375 220,375 R&R-Windgate Center - - - - 259,608 259,608 259,608 TOTAL MANDATORY TRANSFERS - - - 7,913,168 7,924,004 7,924,004 NON-MANDATORY TRANSFERS - - - - 7,913,168 7,924,004	
R&R-ADHE CCCS - - - - 130,388 130,388 R&R-ADHE IHSB - - - - 220,375 220,375 R&R-Windgate Center - - - - 259,608 259,608 TOTAL MANDATORY TRANSFERS - - - - 7,913,168 7,924,004 NON-MANDATORY TRANSFERS - - - - 7,913,168 7,924,004	
R&R-ADHE IHSB - - - - 220,375 220,375 R&R-Windgate Center - - - - 259,608 259,608 TOTAL MANDATORY TRANSFERS - - - - 7,913,168 7,924,004 NON-MANDATORY TRANSFERS - - - - 7,913,168 7,924,004	-0.15%
R&R-Windgate Center - - - - 259,608 259,608 259,608 TOTAL MANDATORY TRANSFERS - - - - 7,913,168 7,924,004 NON-MANDATORY TRANSFERS - - - - 7,913,168 7,924,004	0.00%
TOTAL MANDATORY TRANSFERS - - - 7,913,168 7,924,004 NON-MANDATORY TRANSFERS _ _ _ _ _ _	0.00%
NON-MANDATORY TRANSFERS	0.00%
	-0.14%
Athletic Transfer 3,116,746 3,116,746 3,008,217	
	3.61%
Auxiliary Transfers - - - - (823,074) (823,074) (844,908)	-2.58%
Federal Work Study Transfers - - - - (279,720) (279,720)	0.00%
R&R-Campus Reserve - - - - 37,058	0.00%
Unexpended Plant Funds (511,915) (511,915) (464,015)	10.32%
TOTAL NON-MANDATORY TRANSFERS 1,502,037 1,502,037 1,456,632	3.12%
	0.050
TOTAL E&G TRANSFERS 9,415,205 9,415,205 9,380,636	0.37%
TOTAL UNRESTRICTED - EDUCATIONAL	
& GENERAL EXPEN & TRANSFERS 73.016,881 23,671,660 3,119,901 44,379,743 168,188 9,415,205 153,771,578 148,867,443	

UNIVERSITY OF CENTRAL ARKANSAS OPERATING BUDGET COMPARATIVE DETAIL FOR FISCAL YEARS 2025 & 2024

				2024-2025					
	Salaries	Fringes	GA/Student & Extra Help	Supplies & Services	Capital Equipment	Transfers	TOTAL	Oct Rev 2023-2024 TOTAL	% Change Previous Year
EXPENSE DETAIL		-							
AUXILIARY ENTERPRISES									
ATHLETICS									
Administration	534,944	171,182	55,235	835,392	-	-	1,596,753	1,670,674	-4.42%
Sports Information	106,894	34,206	18,000	12,750	5,000	-	176,850	174,118	1.57%
Men's Golf	66,300	21,216	8,000	193,905	-	-	289,421	275,837	4.92%
Football	830,595	265,791	30,000	2,862,321	5,000	-	3,993,707	3,822,316	4.48%
Men's Basketball	408,000	130,560	5,000	913,347	-	-	1,456,907	1,314,652	10.82%
Men's Track & Field/Cross Country	109,854	35,153	8,000	475,587	-	-	628,594	610,338	2.99%
Men's Baseball	171,504	54,881	4,014	551,372	-	-	781,771	742,956	5.22%
Men's Soccer	127,449	40,784	13,000	418,722	-	-	599,955	583,481	2.82%
Strength & Conditioning	61,235	19,595	10,000	19,500	-	-	110,330	94,769	16.42%
Athletic Trainers	152,000	48,640	30,000	39,640	-	-	270,280	201,640	34.04%
Women's Strength Training	56,701	18,144	-	18,400	-	-	93,245	54,093	72.38%
Women's Soccer	108,955	34,866	10,000	422,048	-	-	575,869	541,399	6.37%
Women's Golf	66,300	21,216	8,000	234,520	-	-	330,036	313,214	5.37%
Women's Softball	167,774	53,688	7,000	433,989	-	-	662,451	635,622	4.22%
Women's Volleyball	151,172	48,375	2,000	457,420	-	_	658,967	631,463	4.36%
Women's Basketball	322,120	103,079	17,000	857,469	-	_	1,299,668	1,236,384	5.12%
Women's Track & Field/Cross Country	110,254	35,281	6,000	538,155	-	_	689,690	674,982	2.18%
Women's Tennis	44,497	14,239	5,000	277,178	-	_	340,914	322,286	5.78%
Women's Beach Volleyball	33,150	10,608	-	210,834	-	_	254,592	237,662	7.12%
Cheerleaders	55,150	10,000	12,000	22,000	_	_	34,000	24,000	41.67%
Dance Team			12,000	11,200	_		23,200	18,200	27.47%
STUNT	41,616	13,317	-	118,300	_		173,233	164.556	5.27%
Athletic Facilities	41,010	10,017		70,000	-	_	70,000	70,000	0.00%
Stadium	67,157	21,490	15,000	290,786	_		394,433	395,660	-0.31%
Sky Boxes	07,107	21,450	-	4,500	_		4,500	4,500	0.00%
Athletic Projects	-	-	-	100,000	-	-	100,000	100,000	0.00%
E&G Transfer	-	-	-	100,000	-	(3.116.746)	(3,116,746)	(3,008,217)	3.61%
Federal Work Study Transfers	-	-	-	-	-	(126,000)	(126,000)	(126,000)	0.00%
Auxiliary Transfers-Commissions	-	-	-	-	-	(128,000)	(120,000)	(120,000)	0.00%
Auxiliary Transfer-Admin Charge	-	-	-	-	-	(12,000) (1,694,615)	(12,000) (1,694,615)	(12,000) (1,630,113)	3.96%
Auxiliary Transfer-Admin Charge Auxiliary Transfers-Intra Transfers	-	-	-	-		(1,694,615) (3,091,384)	(1,694,615) (3,091,384)	(1,630,113) (2,182,916)	3.96% 41.62%
Auxiliary Transfers-Intra Transfers	-	-	-	-	-		(3,091,384) 20,008	• • • • •	
	-	-	-	-	-	20,008 54,322	20,008 54,322	20,008 54,322	0.00% 0.00%
Auxiliary Trsf-Athletics Rent to Housing Debt Retirement/Reserve	-	-	-	-	-	54,322 658,814	· · · · ·	,	
	9 590 451	-	-	10 000 005	-		658,814	671,688	-1.92%
TOTAL ATHLETICS	3,738,471	1,196,311	275,249	10,389,335	10,000	(7,307,601)	8,301,765	8,701,574	-4.59%

UNIVERSITY OF CENTRAL ARKANSAS OPERATING BUDGET COMPARATIVE DETAIL FOR FISCAL YEARS 2025 & 2024

				2024-2025					
								Oct Rev	
			GA/Student	Supplies	Capital			2023-2024	% Change
	Salaries	Fringes	& Extra Help	& Services	Equipment	Transfers	TOTAL	TOTAL	Previous Year
HOUSING									
Housing Office	833,874	266,840	95,793	450,557	-	-	1,647,064	1,396,708	17.92%
Conferences-Camps Rental	-	-	6,000	137,200	-	-	143,200	141,000	1.56%
General Housing Maintenance	1,200,649	384,208	-	359,880	-	-	1,944,737	2,103,057	-7.53%
Residence Life	-	-	-	32,000	-	-	32,000	15,000	113.33%
Housing Retention Initiatives	-	-	-	-	-	-	-	51,400	-100.00%
Arkansas Hall	-	-	30,000	74,523	-	-	104,523	195,850	-46.63%
Baridon St Duplexes/Georgetown	-	-	-	45,427	-	-	45,427	44,910	1.15%
Conway Hall	-	-	30,000	127,295	-	-	157,295	149,194	5.43%
State Hall	-	-	40,000	95,139	-	-	135,139	178,410	-24.25%
Carmichael Hall	-	-	-	109,541	-	-	109,541	88,250	24.13%
Hughes Hall	-	-	40,000	105,384	-	-	145,384	178,410	-18.51%
Oak Tree Apts	-	-	-	4,295	-	-	4,295	34,500	-87.55%
Bernard Hall	-	-	40,000	64,683	-	-	104,683	168,937	-38.03%
Baridon Hall	-	-	30,000	182,434	-	-	212,434	208,900	1.69%
New Hall	-	-	33,526	149,891	-	-	183,417	258,076	-28.93%
Farris Hall	-	-	30,000	183,696	-	-	213,696	299,100	-28.55%
Bear Hall	-	-	40,000	338,156	-	-	378,156	310,584	21.76%
321 Western Apts	-	-	-	7,793	-	-	7,793	47,000	-83.42%
Torreyson Place Apts	-	-	18,000	126,261	-	-	144,261	247,000	-41.59%
BearCard Center	79,396	25,407	3,000	220,040	-	-	327,843	317,623	3.22%
College Square	675,835	216,267	65,000	611,025	-		1,568,127	1,523,866	2.90%
Debt Retirement & Transfers	-	-	-	-	-	11,821,394	11,821,394	11,069,096	6.80%
Apartments/Residence Hall Rent Admin Charge	-	-	-	-	-	1,096,264	1,096,264	1,064,894	2.95%
Federal Work Study Transfer	-	-	-	-	-	(60,793)	(60,793)	(60,793)	0.00%
Bear Village	-	-	50,000	531,928	-	-	581,928	539,540	7.86%
Greek Village	-	-	28,000	233,072	-	-	261,072	177,936	46.72%
Greek Village II	-	-	-	160,000	-	-	160,000	110,000	45.45%
Donaghey Hall	-	-	25,500	146,805	-	-	172,305	202,100	-14.74%
Stadium Park	-	-	30,000	229,082	-	-	259,082	212,310	22.03%
Bear Village Storm Shelter	-	-	-	25,000	-	-	25,000	25,000	0.00%
TOTAL HOUSING	2,789,754	892,722	634,819	4,751,107	-	12,856,865	21,925,267	21,297,858	2.95%
FOOD SERVICE									
Contract Food Service	18,783	6,010		9,057,782	-	_	9,082,575	8,624,541	5.31%
Debt Retirement & Transfers	10,700	-	-	3,031,162	-	1,790,969	1,790,969	1,845,068	-2.93%
TOTAL FOOD SERVICE	18,783	6,010	-	9,057,782	-	1,790,969	10,873,544	10,469,609	3.86%
TOTAL FOOD SERVICE	10,783	0,010	-	5,057,782	-	1,750,569	10,073,044	10,409,009	0.00%

UNIVERSITY OF CENTRAL ARKANSAS OPERATING BUDGET COMPARATIVE DETAIL FOR FISCAL YEARS 2025 & 2024

				2024-2025					
								Oct Rev	
	~		GA/Student	Supplies	Capital			2023-2024	% Change
	Salaries	Fringes	& Extra Help	& Services	Equipment	Transfers	TOTAL	TOTAL	Previous Year
RONNIE WILLIAMS STUDENT CENTER									
Student Center	553,924	177,256	138.000	314.074	-	-	1.183.254	1.034.964	14.33%
Debt Retirement & Transfers	-	-	-	-	_	(2,681)	(2.681)	5.032	-153.28%
TOTAL RONNIE WILLIAMS STUDENT CENTER	553,924	177,256	138,000	314,074	-	(2,681)	1,180,573	1,039,996	13.52%
RADIO STATION	44,814	14,341	-	(59,155)	-	-	-	-	0.00%
FARRIS FIELDS	17.001	5 7 4 7	24.000	95 400			00 000	79 749	14.39%
Operating Costs Debt Retirement & Transfers	17,961	5,747	24,000	35,498	-	- 37.609	83,206 37,609	72,742 48,145	-21.88%
TOTAL FARRIS FIELDS	17,961	5,747	24,000	35,498	-	37,609	120,815	120,887	-0.06%
	,	-,	,				,	,	
CAMPUS RECREATION & WELLNESS									
Operating Costs	615,056	196,818	87,500	299,694	-	-	1,199,068	1,162,476	3.15%
Debt Retirement & Transfers	-	-	-	-	-	991,156	991,156	1,022,528	-3.07%
TOTAL CAMPUS RECREATION & WELLNESS	615,056	196,818	87,500	299,694	-	991,156	2,190,224	2,185,004	0.24%
BOOKSTORE	41.066	13.140	_	63,370	-	473.373	590,949	351,310	68.21%
DOORSTORE	41,000	15,140	_	05,570	-	410,010	550,545	551,510	00.2170
STUDENT HEALTH SERVICES									
Operating Costs	769,753	246,321	119,726	195,137	-	-	1,330,937	1,403,816	-5.19%
Debt Retirement & Transfers	-	-	-	-	-	199,586	199,586	116,707	71.01%
TOTAL STUDENT HEALTH SERVICES	769,753	246,321	119,726	195,137	-	199,586	1,530,523	1,520,523	0.66%
POST OFFICE	07 500	20.001	20.045	22.005		(104 110)	15 000	15 000	0.000/
POSTOFFICE	87,502	28,001	20,945	32,665	-	(124,113)	45,000	45,000	0.00%
ACCESS AND SECURITY	-	-	-	180.588	-	388.091	568.679	575.846	-1.24%
				100,000		000,001	000,010	010,010	1.21/0
TOTAL AUXILIARY ENTERPRISES EXPENSE	8,677,084	2,776,667	1,300,239	25,260,095	10,000	9,303,254	47,327,339	46,307,607	2.20%
TOTAL UNRESTRICTED CURRENT FUND	01.000.007	20 440 227	1 100 1 10	00 000 000	150 100	10 510 450	201.000.01-	108 188 050	0.0.101
EXPENDITURES & TRANSFERS	81,693,965	26,448,327	4,420,140	69,639,838	178,188	18,718,459	201,098,917	195,175,050	3.04%

Note: Fringes are 32% of salaries plus a \$306,258 fringe reserve for health insurance



UNIVERSITY OF CENTRAL ARKANSAS[™]

2024-2025

Salaries

PRESIDENT'S OFFICE HOUSTON DAVIS JERENY'G ILLAM ALICIA CROW MICHELLE KEPKE ALICIA CROW MICHELLE KEPKE	PRESIDENT DIRECTOR OF GOVERNMENTAL AFFAIRS & EXTERNAL RELATIONS EXECUTIVE ASSISTANT TO THE PRESIDENT ADMINISTRATIVE & OPERATIONS ASSISTANT CAREER SERVICE CAREER SERVICE		ACCT CODE 620100 620100 620100 620100 620120 620120	DEPT SALARY 377,859 139,337 62,829 38,203 618,228 800 800	TOTAL SALARY
JEREMY GILLAM	CAREER SERVICE		620120	800 2,400	
	NON-CLASSIFIED PART-TIME		620115	15,000	
<u>UCA SPECIAL EVENTS</u> JUSTIN HOADLEY	SPECIAL EVENTS COORDINATOR	Total Total	620100	635,628 52,020 52,020	
LEGAL COUNSEL & FEES WARREN READNOUR ADAM ROSE	GENERAL COUNSEL ASSOCIATE GENERAL COUNSEL/COMPLIANCE OFFICER		620100 620100	155,464 105,915 261,379	
WARREN READNOUR	CAREER SERVICE		620120	1,500	
		Total		262,879	
INTERNAL AUDITOR MATTHEW CRANE SHANECE HILL VACANT	CHIEF AUDITOR LEAD SENIOR INTERNAL AUDITOR SENIOR INTERNAL AUDITOR		620100 620100 620100	117,300 66,300 65,000 248,600	
MATTHEW CRANE	CAREER SERVICE		620120	1,000	
		Total		249,600	
		DIVISION TOTAL		1,200,127	

PRESIDENT

CHIEF OF STAFF	CHIEF OF STAFF		ACCT CODE	DEPT SALARY	TOTAL SALARY
Chief of STAFF	AMY WHITEHEAD	CHIEF OF STAFF	620100	159,181	
	FREDRICKA SHARKEY	DIRECTOR OF MEDIA RELATIONS	620100	87,019	
				246,200	
	FREDRICKA SHARKEY	CAREER SERVICE	620120	800	
	AMY WHITEHEAD	CAREER SERVICE	620120	1,000	
				1,800	
			Fotal	248,000	
	UNIVERSITY POLICE BASE SALARY DOES NOT INCLUDE SHIFT				
	JOHN MERGUIE JAMIE BOOTHE	CHIEF OF POLICE PROGRAM MANAGER	620100 620100	102,000 71,400	
	CHRISTOPHER BENTLEY	PROGRAM MANAGER	620100	81,600	
	CAROL WALTON	EMERGENCY MANAGEMENT COORDINATOR	620100	65,280	
	TYRA PHILLIPS	ACCREDITATION MANAGER/ACCOUNTANT I/ADMIN ASSISTANT TO CHIEF OF POLICE	620100	44,880	
	MICHAEL HOPPER	PUBLIC SAFETY SUPERVISOR	620100	56,100	
	JOHN HILL JAMES ROBINSON	PUBLIC SAFETY SUPERVISOR PUBLIC SAFETY SUPERVISOR	620100 620100	56,100 56,100	
	KEVIN FORD	PUBLIC SAFETY SUPERVISOR PUBLIC SAFETY SUPERVISOR	620100	56,100	
	NICHOLAS TUFU	PUBLIC SAFETY OFFICER	620100	45,900	
	WILLIAM COLVIN	PUBLIC SAFETY SUPERVISOR	620100	54,060	
	VACANT	PUBLIC SAFETY OFFICER	620100	45,900	
	DAVID STONE CORY DIELMANN	PUBLIC SAFETY OFFICER	620100 620100	48,960 43,860	
	NICOLE SUMNER-WHEELER	PUBLIC SAFETY OFFICER PUBLIC SAFETY OFFICER	620100	45,900	
	DURWIN LASKER	PUBLIC SAFETY OFFICER	620100	50,429	
	MICHAEL BOCK	PUBLIC SAFETY OFFICER	620100	43,860	
	RODNEY PURVIS	PUBLIC SAFETY OFFICER	620100	45,900	
	DANIEL RIDGE	PUBLIC SAFETY OFFICER	620100	43,860	
	GENE HODGES LAUREN HARGUS	PUBLIC SAFETY SUPERVISOR PUBLIC SAFETY OFFICER	620100 620100	54,060 45,900	
	THOMAS HUNTER GLOVER	PUBLIC SAFETY OFFICER	620100	43,860	
	JESSICA BUSS	PUBLIC SAFETY OFFICER	620100	43,860	
	STEPHEN POINTER	PUBLIC SAFETY OFFICER	620100	48,960	
	HOLLI REEVES	TELECOMMUNICATIONS SUPERVISOR	620100	46,920	
	ERINN STONE COLBY COCHRAN	TELECOMMUNICATIONS SUPERVISOR TELECOMMUNICATIONS SPECIALIST	620100 620100	42,840 35,700	
	JULIA POINTER	TELECOMMUNICATIONS SPECIALIST TELECOMMUNICATIONS SPECIALIST	620100	35,700	
	ZEB MILLS	TELECOMMUNICATIONS SPECIALIST	620100	35,700	
	JEFFREY GREEN	TELECOMMUNICATIONS SPECIALIST	620100	35,700	
	KATRINA PICKETT	TELECOMMUNICATIONS SPECIALIST	620100	40,800	
	SHELLY RITCHIE	TELECOMMUNICATIONS SPECIALIST/DISPATCHER	620100	35,700	
	MICHAEL SHAW	HE PUBLIC SAFETY COMMANDER II-LIEUTENANT	620100	65,280 1,669,169	
	JAMIE BOOTHE	CAREER SERVICE	620120	1,000	
	CHRISTOPHER BENTLEY	CAREER SERVICE	620120	1,500	
	CAROL WALTON TYRA PHILLIPS	CAREER SERVICE CAREER SERVICE	620120 620120	1,000 800	
	MICHAEL HOPPER	CAREER SERVICE	620120	1,000	
	JOHN HILL	CAREER SERVICE	620120	800	
	KEVIN FORD	CAREER SERVICE	620120	800	
	MICHAEL BOCK	CAREER SERVICE	620120	1,500	
	THOMAS GLOVER JOHN MERGUIE	CAREER SERVICE CAREER SERVICE	620120 620120	1,000 1,500	
	MICHAEL SHAW	CAREER SERVICE	620120	1,000	
				11,900	
		NON-CLASSIFIED SHIFT DIFFERENTIAL	620122	27,940	
		NON-CLASSIFIED CERTIFICATE PAY	620126	7,270	
		NON-CLASSIFIED OVERTIME	620127	32,145	
		·	Fotal	1,748,424	

			ACCT	DEPT TOTAL
CHIEF OF STAFF	HUMAN RESOURCES & RISK MANAGEMENT		CODE	SALARY SALARY
CHIEF OF STAFF	HUMAN RESOURCES & RISK MANAGEMENT BRIDGET FORTNEBERRY	ASSOCIATE VP FOR HUMAN RESOURCES & RISK MANAGEMENT	620100	142,800
	TAYLOR MAY	ASSISTANT VP FOR HUMAN RESOURCES & RISK MANAGEMENT		
			620100	91,800
	MECHELLE CARGILE	PAYROLL DIRECTOR	620100	66,549
	CHARLOTTE STRICKLAND	DIRECTOR OF EMPLOYEE ENGAGEMENT & ENRICHMENT	620100	67,570
	ALEIGHLA WEBB	HR GENERALIST II	620100	45,900
	VACANT	TOTAL REWARDS DIRECTOR	620100	65,000
	DEBRA BAKER	DIRECTOR OF RECRUITMENT & HR OPERATIONS	620100	66,300
	SARAH TUTTLE	APPLICANT TRACKING SYSTEM ADMINISTRATOR	620100	40,800
	LESHA SMITH	HR GENERALIST I	620100	40,800
	RACHEL HALL	PAYROLL & SYSTEMS ANALYST	620100	55,080
	DEBBIE BRIGHAM	FISCAL SUPPORT SPECIALIST	620100	35,700
	LINDSAY CARRUTH	BENEFITS FINANCE ANALYST	620100	40,800
	ZARIA DUNN	HR GENERALIST I	620100	40,800
	PHILOMENA ALLEN	LEAVE SPECIALIST	620100	40,800
	CLEMENTINE GARRETT	EMPLOYEE BENEFITS ANALYST	620100	40.800
	ERICA EVANS	PAYROLL SPECIALIST	620100	45,900
				927,399
	SARAH TUTTLE	CAREER SERVICE	620120	800
	PHILOMENA ALLEN	CAREER SERVICE	620120	800
	CHARLOTTE STRICKLAND	CAREER SERVICE	620120	1,500
				3,100
			Total	930,499

2,926,923

DIVISION TOTAL

EXECUTIVE VICE PRESIDENT & PROVOST			ACCT CODE	DEPT SALARY
MICHAEL HARGIS	EXECUTIVE VICE PRESIDENT/PROVOST/PROFESSOR		620100	235,000
APRIL GUNN	ASSISTANT TO THE EXECUTIVE VICE PRESIDENT AND PROVOST		620100	47,754
SUZANNE MASSEY	ACADEMIC SERVICES COORDINATOR/ ACRE ADMINISTRATOR		620100	47,754
LORI HUDSPETH	MANAGER OF ACADEMIC ADMINISTRATION & BUDGET		620100	74,909
ALYSON MCENTIRE	ASSESSMENT RESEARCH ASSOCIATE		620100	49,419 454,836
APRIL GUNN	CAREER SERVICE		620120	1,500
SUZANNE MASSEY	CAREER SERVICE		620120	800
LORI HUDSPETH	CAREER SERVICE		620120	1,500
ALYSON MCENTIRE	CAREER SERVICE		620120	800
			020120	4,600
		Total		459,436
BUSINESS COLLABORATIONS			(20020	24,000
	CONTINGENCY RESERVE		620930	24,000
		Total		24,000
<u>UCA ONLINE</u>	ONLINE INSTRUCTION		610750	123,960
		Total		123,960
COMMENCEMENT				
	NON-CLASSIFIED PART-TIME		620115	2,295
		Total		2,295
SUMMER TEACHING SALARIES				
	SUMMER I		610402	1,225,417
	SUMMER II		610502	711,644
		Total		1,937,061
ASSOCIATE PROVOST KURT BONIECKI	ASSOCIATE PROVOST FOR ACADEMIC SUCCESS/ASSOCIATE PROFESSOR		620100	145,656
		Total		145,656
ASSESSMENT & GENERAL EDUCATION JACOB HELD	ASSISTANT PROVOST FOR ASSESSMENT & GENERAL EDUCATION/PROFESSOR		620100	113,549
		Total		113,549
CENTER FOR EXCELLENCE IN TEACHING & ACADEM				
AMY HAWKINS	ASSISTANT PROVOST FOR TEACHING & ACADEMIC LEADERSHIP/ASSOCIATE PROFESSOR		620100	106,121
JESSICA UNDERWOOD	INSTRUCTIONAL DESIGNER		620100	57,701
LETICIA DE LA GARZA	INSTRUCTIONAL DESIGNER		620100	57,222
VICKI PARISH	INSTRUCTIONAL DESIGNER		620100	<u>56,032</u> 277,076
JESSICA UNDERWOOD	CAREER SERVICE		620120	800
VICKI PARISH	CAREER SERVICE		620120	800 1,600
		Total		278,676
UNIVERSITY TESTING				
COURTNEY DYCUS	DIRECTOR		620100	62,317
CARRIE JOINER	ASSISTANT DIRECTOR		620100	41,616 103,933
COURTNEY DYCUS	CAREER SERVICE		620120	800

		ACCT CODE	DEPT SALARY
TORREYSON LIBRARY			
BASE SALARY DOES NOT INCLUDE SHIFT	DIRECTOR OF LIDE (BV	(20100	
RODNEY LIPPARD	DIRECTOR OF LIBRARY ARCHIVES	620100	114,44 58,14
PHOENIX SMITHEY		620100 620100	54,22
JOANNA WARREN	ASSISTANT LIBRARIAN/ASSISTANT PROFESSOR	620100	53,06
ELIZABETH DIPRINCE	ASSISTANT LIBRARIAN/LECTURER II		
AMBER WILSON	ASSISTANT LIBRARIAN/ASSOCIATE PROFESSOR	620100	57,67
RENEE LEBEAU-FORD	ASSISTANT LIBRARIAN/ASSISTANT PROFESSOR	620100	60,34
CHRISTINA KARAFIT	ASSISTANT LIBRARIAN/LECTURER II	620100	50,2
JESSICA RIEDMUELLER	ASSISTANT LIBRARIAN/ASSOCIATE PROFESSOR	620100	59,4
VACANT	ASSISTANT LIBRARIAN/LECTURER I	620100	50,00
JONATHAN CALVERY	FISCAL SUPPORT ANALYST	620100	31,0
JACOB HILLMAN	LIBRARY TECHNICIAN-CATALOGING	620100	29,78
VACANT	LIBRARY TECHNICIAN	620100	27,0
VELORIA HUNT	LIBRARY TECHNICIAN	620100	27,5
MORIA JONES	LIBRARY TECHNICIAN	620100	27,5
LEETTA BREWER	LIBRARY TECHNICIAN	620100	31,6
VACANT	LIBRARY TECHNICIAN FOR COMPUTER SUPPORT	620100	27,0
EMILY CARTWRIGHT	LIBRARY TECHNICIAN	620100	27,5
KRISTI ROMINE	LIBRARY TECHNICIAN	620100	28,7
BABERELY WATERS	LIBRARY TECHNICIAN	620100	27,5
VACANT	LIBRARY TECHNICIAN	620100	27,0
VACANT	LIBRARY TECHNICIAN	620100	27,0
CODY ROBINSON	LIBRARY TECHNICIAN	620100	27,5
ANGLEA MUSTAPHA	LIBRARY TECHNICIAN-MUSIC	620100	27,5
DANIELLE KRAUS	LIBRARY SUPERVISOR	620100	31,3
AMBER GUYETTE	LIBRARY SUPERVISOR	620100	33,9
ERIN MORAVEC	LIBRARY SUPERVISOR FOR COMPUTER SUPPORT	620100	33,6
KAREN PRUNEDA	LIBRARY SUPERVISOR	620100	31,3
KELLY RAMSEY	ADMINISTRATIVE SPECIALIST III	620100	27,5
ERIC FULTON	ADMINISTRATIVE SPECIALIST II	620100	27,5
			1,137,9
MORIA JONES	CAREER SERVICE	620120	1,2
LEETTA BREWER	CAREER SERVICE	620120	1,5
BABERELY WATERS	CAREER SERVICE	620120	1,2
KRISTI ROMINE	CAREER SERVICE	620120	8
AMBER GUYETTE	CAREER SERVICE	620120	8
KAREN PRUNEDA	CAREER SERVICE	620120	8
KIREITROILDA	CAREEROERO	020120	6,3
	NON-CLASSIFIED SHIFT DIFFERENTIAL	620122	2,5
		Total	1,146,7
LIBRARY 24/5 PROJECT			
BOBBY MIDDLETON	LIBRARY SUPERVISOR FOR OVERNIGHT SHIFT	620100	31,0
SHELBEA GENTRY	LIBRARY ARCHIVES SUPPORT SPECIALIST	620100	31,6
JENNASIS WHISENANT	LIBRARY TECHNICIAN	620100	28,9
BEYONCE FOSTER	LIBRARY TECHNICIAN	620100	27,5
CHRISTOPHER PAGLIANITE	LIBRARY TECHNICIAN	620100	27,5
			146,7
	NON-CLASSIFIED SHIFT DIFFERENTIAL	620122	11,9
	NON-CLASSIFIED SHIFT DIFFERENTIAL		
	NON-CLASSIFIED SHIFT DIFFERENTIAL	Total	158,7
EXPERIENTIAL & COMMUNITY ENGAGED LEARNING	NON-CLASSIFIED SHIFT DIFFERENTIAL	Total	158,7
<u>EXPERIENTIAL & COMMUNITY ENGAGED LEARNING</u> VACANT	NON-CLASSIFIED SHIFT DIFFERENTIAL	Total 620100	158,7 55,0

CENTER FOR COMMUNITY AND ECONOMI	IC DEVELOPMENT	CODE	SALARY
SHELBY FIEGEL	DIRECTOR OF CCED	620100	68,979
VACANT	CCED ASSISTANT DIRECTOR	620100	46,818
MICHAEL HUDSON	PROJECT COORDINATOR	620100	39,780
			155,577
SHELBY FIEGEL	CAREER SERVICE	620120	800
	NON-CLASSIFIED PART-TIME	620115	255
		Total	156,632
INSTITUTIONAL RESEARCH			
AMBER HALL	DIRECTOR	620100	107,681
KRISTIN HEFFINGTON	SENIOR RESEARCH ASSOCIATE	620100	66,856
MAC HARRIS	RESEARCH ASSOCIATE	620100	62,220
			236,757
AMBER HALL	CAREER SERVICE	620120	1,000
KRISTIN HEFFINGTON	CAREER SERVICE	620120	800 1,800
		Total	238,557
DEAN/BUSINESS			
VACANT	ACADEMIC DEAN/PROFESSOR	620100	200,841
LACI LYONS	ASSOCIATE DEAN/ASSOCIATE PROFESSOR	620100	72,899
BETTY MORROW	PROJECT & COMMUNICATIONS COORDINATOR	620100	42,032
LOUISA MOSELEY	DIRECTOR/PROJECT MANAGER	620100	66,300
COREY THRONEBERRY	SENIOR DIRECTOR OF DEVELOPMENT	620100	36,400
DEANNA ABREGO	ADMINISTRATIVE SPECIALIST III	620100	31,622
KIMBERLY KNIGHT	ADMINISTRATIVE SPECIALIST III	620100	27,581
			477,675
DEANNA ABREGO	CAREER SERVICE	620120	800
LOUISA MOSELEY	CAREER SERVICE	620120	800
		Total	479,275
AACSB SUPPORT			
	NON-CLASSIFIED PART-TIME	620115	19,466
		Total	19,466
ACCOUNTING STEPHANIE WATSON	DEPARTMENT CHAIR/PROFESSOR	620100	78,990
HARRISON DOWNS	ADMINISTRATIVE SPECIALIST III	620100	28,133
		020100	107,123
STEPHANIE WATSON	DEPARTMENT CHAIR/PROFESSOR	610200	78,990
CONNIE MCKNIGHT	ASSOCIATE PROFESSOR	610300	124,396
ANTHONY MCMULLEN	ASSOCIATE PROFESSOR	610300	86,319
KAREN OXNER	ASSOCIATE PROFESSOR	610300	128,527
ASHLEY PHILLIPS	ASSOCIATE PROFESSOR	610300	118,391
ALEX ALFEROV	ASSISTANT PROFESSOR	610300	117,300
RYAN CATING	ASSISTANT PROFESSOR	610300	119,646
JING FANG	ASSISTANT PROFESSOR	610300	119,646
JOSHUA COYNE	ASSISTANT PROFESSOR	610300	119,646
LAURA YOUNG	SENIOR LECTURER	610300	105,527
LUKE FERGUSON	LECTURER I	610300	76,500
	LECTURER I	610300	71,400
SHERELLE LEE	LECTORIA		1,187,298

				ACCT CODE	DEPT SALARY	TOTAL SALARY
EXECUTIVE VP & PROVOST	ECONOMICS JOSEPH MCGARRITY MINTHA MILLS	DEPARTMENT CHAIR/PROFESSOR ADMINISTRATIVE SPECIALIST II		620100 620100	72,227 27,581 99,808	
	MINTHA MILLS	CAREER SERVICE		620120	1,000	
	JOSEPH MCGARRITY	DEPARTMENT CHAIR/PROFESSOR		610200	72,226	
	MIKE CASEY THOMAS SNYDER LING HE WEICI YUAN TAMMY ROGERS JEREMY HORPEDAHL YILING DENG XUECHEN GAO HAIBO YAO HANNAH MUSSO MAVUTO KALULU COLLIN HODGES HUIQIONG DUAN IVAN HUDSON	PROFESSOR PROFESSOR ASSOCIATE PROFESSOR ASSOCIATE PROFESSOR ASSOCIATE PROFESSOR ASSOCIATE PROFESSOR ASSOCIATE PROFESSOR ASSOCIATE PROFESSOR ASSISTANT PROFESSOR ASSISTANT PROFESSOR ASSISTANT PROFESSOR ASSISTANT PROFESSOR ASSISTANT PROFESSOR ASSISTANT PROFESSOR ASSISTANT PROFESSOR ASSISTANT PROFESSOR ASSISTANT PROFESSOR		610300 610300 610300 610300 610300 610300 610300 610300 610300 610300 610300 610300 610300 610300	135,060 102,808 132,230 96,634 123,259 101,257 124,124 120,909 120,044 116,829 91,104 91,104 91,104 110,334	
	JACOB BUNDRICK	LECTURER I	T-4-1	610300	<u>64,309</u> 1,621,109	
	MARKETING/MANAGEMENT		Total		1,794,143	
	TRACY SUFER NICOLETTE KELLY	DEPARTMENT CHAIR/ASSOCIATE PROFESSOR ADMINISTRATIVE SPECIALIST III		620100 620100	72,672 27,581 100,253	
	TRACY SUTER LACI LYONS	DEPARTMENT CHAIR/ASSOCIATE PROFESSOR ASSOCIATE PROFESSOR/ASSOCIATE DEAN		610200 610200	72,671 72,898 145,569	145,795
	ALEXANDER CHEN DOUG VOSS DAVID KIM VACANT JOE CANGELOSI DAVID MCCALMAN BENJAMIN GARNER VACANT RON DUGGINS SUSAN MYERS MING LI BENJAMIN BRITTON JIHOON JHANG CHRIS TUGGLE JAMILA MAXIE STEVEN SCHLACHTER MARSHA CARSON VACANT MICHAEL CROSS	PROFESSOR PROFESSOR PROFESSOR PROFESSOR PROFESSOR ASSOCIATE PROFESSOR ASSOCIATE PROFESSOR ASSOCIATE PROFESSOR ASSOCIATE PROFESSOR ASSOCIATE PROFESSOR ASSISTANT PROFESSOR		610300 610300 610300 610300 610300 610300 610300 610300 610300 610300 610300 610300 610300 610300 610300 610300 610300 610300 610300 610300	105,758 115,695 110,269 105,000 121,268 109,294 107,161 185,561 109,581 115,364 109,679 109,242 107,161 106,121 109,242 107,184 63,980 61,860 54,422 1,913,840	
			Total		2,159,662	
	COMPUTER INFORMATION SYSTEMS & ANALYTICS GEOFFREY HILL CARLA BARBER LAURA THOMAS	DEPARTMENT CHAIR/ASSOCIATE PROFESSOR LECTURER II ADMINISTRATIVE SPECIALIST II		620100 620100 620100	74,710 54,235 27,581 156,526	
	GEOFFREY HILL MARK MCMURTREY CARLA BARBER	DEPARTMENT CHAIR/ASSOCIATE PROFESSOR PROFESSOR/MBA DIRECTOR LECTURER II		610200 610200 610200	74,709 72,889 18,080 165,678	145,777

EXECUTIVE VP & PROVOST	JAMES DOWNEY KAYE MCKINZIE MICHAEL ELLIS SAF BHUIYAN BRIGID APPIAH OTOO SAMIRA NICHOLS KEVIN CASEY JOSEPH THOMAS SUSAN SHAW	PROFESSOR ASSOCIATE PROFESSOR ASSISTANT PROFESSOR ASSISTANT PROFESSOR ASSISTANT PROFESSOR ASSISTANT PROFESSOR ASSISTANT PROFESSOR LECTURER I		ACCT CODE 610300 610300 610300 610300 610300 610300 610300 610300	DEPT SALARY 121,243 106,799 106,323 100,000 102,479 102,479 102,479 103,988 103,967 54,663 901,951	TOTAL SALARY
			Total		1,224,155	
	MASTER BUSINESS ADMINISTRATION MARK MCMURTREY	MBA DIRECTOR/PROFESSOR		620100	72,888	145,777
			Total		72,888	,
	DEAN/EDUCATION VICTORIA GROVES-SCOTT MICHAEL MILLS MOLLIE HENAGER SEMINARIO BARBARA ROBINSON VACANT	ACADEMIC DEAN/PROFESSOR ASSOCIATE DEAN/ASSOCIATE PROFESSOR SENIOR DIRECTOR OF DEVELOPMENT/FOUNDATION RELATIONS ADMINISTRATIVE SPECIALIST III ADMINISTRATIVE SPECIALIST III	Total	620100 620100 620100 620100 620100	166,977 58,159 34,986 30,198 <u>36,414</u> 326,734	116,317 70,000
	BARBARA ROBINSON	CAREER SERVICE		620120	1,500	
			Total		328,234	
	<u>NCATE</u>	NON-CLASSIFIED PART-TIME		620115	6,148	
			Total		6,148	
	DEPARTMENT OF ELEMENTARY, LITERACY AND SPECIAL					
	VACANT ANITA HERRING	DEPARTMENT CHAIR/ASSOCIATE PROFESSOR ADMINISTRATIVE SPECIALIST III		620100 620100	45,000 30,460 75,460	
	ANITA HERRING	CAREER SERVICE		620120	1,500	
	VACANT	DEPARTMENT CHAIR/ASSOCIATE PROFESSOR		610200	45,000	
	JANET FILER	ASSOCIATE PROFESSOR		610300	69,543	
	SHOUDONG FENG KEITH LENZ	ASSOCIATE PROFESSOR ASSOCIATE PROFESSOR		610300 610300	67,789 70,714	
	AMY THOMPSON	ASSOCIATE PROFESSOR		610300	64,986	
	BRANDY WALTHALL	ASSISTANT PROFESSOR		610300	57,120	
	STEFANIE SORBET	ASSISTANT PROFESSOR		610300	60,022	
	SUSAN PERRY DEANNA RICE	ASSISTANT PROFESSOR ASSISTANT PROFESSOR		610300 610300	59,427 59,427	
	SHARI MCGEHEE	CLINICAL INSTRUCTOR I		610300	42,840	
	ASHLEY WILSON	CLINICAL INSTRUCTOR I		610300	42,840	
	CATHERINE MILLER	CLINICAL INSTRUCTOR I		610300	45,101	
	LISA HERRINGTON	SENIOR CLINICAL INSTRUCTOR		610300	57,453	
	AMBER BRANTLEY DONNA CAIN	CLINICAL INSTRUCTOR I SENIOR CLINICAL INSTRUCTOR		610300 610300	53,040 57,982	
	JAMIE DALLAS	CLINICAL INSTRUCTOR/CSC DIRECTOR		610300	47,692	
	TRACIE RUSHING	LECTURER I		610300	45,727	
					901,703	
		NON-CLASSIFIED PART-TIME		620115	2,157	
			Total		1,025,820	
	MASHBURN INSTITUTE	NON-CLASSIFIED SALARIES		620100	20,000	
		NON-CLASSIFIED PART-TIME		620115	4,250	
			Total		24,250	

CHILD STUDY CENTER MEGAN FOTIOO EMILY PENNINGTON REGNIA HITE	DIRECTOR/TEACHER PRESCHOOL TEACHER PRESCHOOL TEACHER		ACCT CODE 620100 620100 620100	DEPT SALARY 47,130 34,333 35,156 116,619	TOTAL SALARY
		Total		116,619	
TEACHING AND LEARNING					
DEBORAH DAILEY	DEPARTMENT CHAIR/ASSOCIATE PROFESSOR		620100	46,162	
SUSAN SUITS	ADMINISTRATIVE SPECIALIST II		620100	27,581 73,743	
				/3,/43	
SUSAN SUITS	CAREER SERVICE		620120	1,000	
DEDODALL DAILEN			(10200	46.162	
DEBORAH DAILEY MICHAEL MILLS	DEPARTMENT CHAIR/ASSOCIATE PROFESSOR ASSOCIATE PROFESSOR/ASSOCIATE DEAN		610200 610200	46,162 58,158	116,317
WICHAEL WILLS			010200	104,320	110,517
JEFFERY WHITTINGHAM	PROFESSOR		610300	77,944	
TAMMY BENSON DONNA WAKE	PROFESSOR PROFESSOR		610300 610300	85,402 73,999	
ALICIA COTABISH	PROFESSOR		610300	89,183	
RACHELLE MILLER	ASSOCIATE PROFESSOR		610300	66,165	
NYKELA JACKSON	ASSOCIATE PROFESSOR		610300	65,735	
JASON TRUMBLE	ASSOCIATE PROFESSOR		610300	65,039	
VACANT	ASSISTANT PROFESSOR		610300	56,000	
JESSICA HERRING	ASSISTANT PROFESSOR		610300	58,262	
CRYSTAL VOEGELE	CLINICAL INSTRUCTOR II		610300	48,462	
MICHELLE BUCHANAN STEVEN WARD	STEM MASTER TEACHER/CLINICAL INSTRUCTOR II SENIOR CLINICAL INSTRUCTOR		610300 610300	58,691 60,412	
NOEL GIERINGER	CLINICAL INSTRUCTOR I		610300	42,840	
OLIVIA BUNDRICK	CLINICAL INSTRUCTOR I		610300	42,840	
TEKYESHA ANDERSON	CLINICAL INSTRUCTOR II		610300	49,731	
SUNNY STYLES-FOSTER	CLINICAL INSTRUCTOR II		610300	53,543	
				994,248	
	NON-CLASSIFIED PART-TIME		620115	3,907	
	NON-CEASSIFIED FART-TIME		020115	5,907	
		Total		1,177,218	
CANDIDATE SERVICES & FIELD EXPERIENCE	BIRGORD				
GARY BUNN CHERIE PEARSON	DIRECTOR ADMINISTRATIVE SPECIALIST III		620100 620100	84,056 28,091	
CHERIE FEARSON	ADMINISTRATIVE SPECIALIST III		020100	112,147	
				112,117	
	NON-CLASSIFIED PART-TIME		620115	10,000	
		m			
		Total		122,147	
TECHNOLOGY LEARNING CENTER					
ASHLEY COX	DIRECTOR		620100	43,350	
MELISSA EARLS	PROJECT/PROGRAM SPECIALIST		620100	39,164	
				82,514	
MELISSA EARLS	CAREER SERVICE		620120	1,000	
MELISSA EARLS	CAREER SERVICE		620120	1,000	
		Total		83,514	
		· · · · •			
LEADERSHIP STUDIES					
LOUIS NADELSON	DEPARTMENT CHAIR/PROFESSOR		620100	50,737	
DARLA ESCAMILLA	ADMINISTRATIVE SPECIALIST II		620100	27,581 78,318	
				/8,318	
LOUIS NADELSON	DEPARTMENT CHAIR/PROFESSOR		610200	50,736	
RHONDA MCCLELLAN	PROFESSOR		610300	105,216	
VALERIE COUTURE	ASSOCIATE PROFESSOR		610300	71,852	
CHARLOTTE PARHAM	ASSOCIATE PROFESSOR		610300	66,246	
ODUNOLA OYENIYI VACANT	ASSISTANT PROFESSOR ASSISTANT PROFESSOR		610300 610300	59,427 42,000	
	HOUSTRAT I ROTEDOR		510500	42,000	

EVAN FAIDLEY ALLISON FREED VACANT THOMAS BRUICK ERIN SHAW VACANT STEPHANIE BEST	ASSISTANT PROFESSOR ASSISTANT PROFESSOR ASSISTANT PROFESSOR ASSISTANT PROFESSOR ASSISTANT PROFESSOR/PROGRAM COORDINATOR ASSISTANT PROFESSOR CLINICAL INSTRUCTOR I		ACCT CODE 610300 610300 610300 610300 610300 610300 610300	DEPT SALARY 57,120 69,065 60,000 60,012 65,795 68,000 42,840 767,573	TOTAL SALARY
	NON-CLASSIFIED PART-TIME		620115	2,684	
		Total		899,311	
DEPARTMENT OF STUDENT TRANSITIONS LESLIE GOMES	DEPARTMENT CHAIR/LECTURER II		620100	36,325	
LATOYAH MOSS	ADMINISTRATIVE SPECIALIST III		620100	28,133	
				64,458	
LESLIE GOMES	DEPARTMENT CHAIR/LECTURER II		610200	36,325	
KEITH PACHLHOFER	SENIOR LECTURER		610300	50,479	
LISA CHRISTMAN	SENIOR LECTURER		610300	51,111	
RON NOVY SHANNON JOHNSON	SENIOR LECTURER SENIOR LECTURER		610300 610300	55,570 49,810	
AMY BALDWIN	SENIOR LECTURER		610300	56,319	
AMANDA MARTIN	SENIOR LECTURER		610300	50,705	
REBECCA BOGOSLAVSKY	LECTURER II		610300	46,552	
ROBERT HABIMANA	LECTURER I		610300	44,299	
DRU SANDERS	LECTURER I		610300	43,945	
				448,790	
		Total		549,573	
DEAN/HEALTH & BEHAVIORAL SCIENCES					
NANCY REESE	ACADEMIC DEAN/PROFESSOR		620100	178,283	
DARSHON REED	ASSOCIATE DEAN/ASSOCIATE PROFESSOR		620100	53,581	107,162
MORGAN DRAYTON	DIRECTOR OF DEVELOPMENT		620100	7,117	59,303
HEATHER HARMON	ADMINISTRATIVE ANALYST		620100	41,616 280,597	
		T ()			
		Total		280,597	
INTERPROFESSIONAL TEACHING CLINIC					
CHAD LAIRAMORE	ASSOCIATE DEAN FOR INTERPROFESSIONAL EDUCATION & COMMUNITY ENGAGEMENT		620100	135,252	
TEILENA KEATHLEY	ITC MANAGER		620100	41,616	
				176,868	
		Total		176,868	
DEPARTMENT OF NUTRITION & FAMILY SCIENCES VACANT	DEPARTMENT CHAIR/PROFESSOR		620100	54,444	
RACHEL BISHOP	ADMINISTRATIVE SPECIALIST II		620100	27,581	
			020100	82,025	
VACANT	DEPARTMENT CHAIR/PROFESSOR		610200	54,444	
VACANT	ASSISTANT PROFESSOR		610200	72,080	
				126,524	
JERRY MAYO	ASSOCIATE PROFESSOR		610300	67,797	
ALICIA LANDRY	ASSOCIATE PROFESSOR		610300	66,941	
KIMBERLEY SARTAIN	ASSISTANT PROFESSOR		610300	58,366	
KATHRYN CARROLL	ASSISTANT PROFESSOR		610300	58,950	
REBEKAH LUONG	CLINICAL INSTRUCTOR I		610300	50,375	
KHANDRA FAULKNER	CLINICAL INSTRUCTOR I		610300	49,877	
CHERYL MASSEY	CLINICAL INSTRUCTOR I		610300	52,020	
LAURA MEEK	CLINICAL INSTRUCTOR I		610300	50,375	
STEPHANIE ALSBROOK	CLINICAL INSTRUCTOR I		610300	48,899	
				503,600	

Total

712,149

EXECUTIVE VP	HEALTH SCIENCES			ACCT CODE	DEPT SALARY	TOTAL SALARY
& PROVOST	DENISE DEMERS LYNDSAY HOCKADAY	DEPARTMENT CHAIR/ASSOCIATE PROFESSOR ADMINISTRATIVE PROGRAM COORDINATOR		620100 620100	52,020 39,015 91,035	
	DENISE DEMERS	DEPARTMENT CHAIR/ASSOCIATE PROFESSOR		610200	52,020	
	JACQUELINE RAINEY BETTY HUBBARD HEATHER HUDSON DUSTON MORRIS VACANT KRISTY JAMERSON STEPHANIE ROSE DEEDRA SMITH TISHA JENKINS CARLA GILBREATH DEDRICK INGRAM	PROFESSOR PROFESSOR PROFESSOR ASSISTANT PROFESSOR ASSISTANT PROFESSOR ASSISTANT PROFESSOR CLINICAL INSTRUCTOR I CLINICAL INSTRUCTOR I CLINICAL INSTRUCTOR I CLINICAL INSTRUCTOR I		610300 610300 610300 610300 610300 610300 610300 610300 610300 610300 610300	92,159 82,828 70,022 70,652 54,000 55,080 55,128 50,529 47,130 53,115 45,900	
			Total		676,543 819,598	
	EXERCISE & SPORT SCIENCE VACANT STACY STARR	DEPARTMENT CHAIR/PROFESSOR OFFICE MANAGER		620100 620100	54,936 33,813 88,749	
	VACANT BRADLEY TEAGUE CHARLES HERVEY DAVID STRICKLAND VACANT JORDYN TROY	DEPARTMENT CHAIR/PROFESSOR AVIATION DIRECTOR/SR ATHLETIC ADVISOR CLINICAL INSTRUCTOR I CLINICAL INSTRUCTOR II/ATHLETIC TRAINER PROGRAM DIRECTOR OF MASTER OF SCIENCE ATHLETIC TRAINING/ ASSISTANT PROFESSOR CLINICAL INSTRUCTOR I		610200 610200 610200 610200 610200 610200	54,936 50,000 74,386 66,644 85,000 <u>60,777</u> 391,743	183,690
	BRADLEY TEAGUE	CAREER SERVICE		620120	272	1,000
	MICHAEL GALLAGHER ADAM BRUENGER HYUNG LEE VACANT BRITTANY TUCKER HAN KIM ELIZABETH ELDRIDGE SESSUM JASON CARRUTH AARON SMITH SEAN ENGLE LAURA HOCKADAY QUINTIN LEE KIMBERLY ESKOLA	ASSOCIATE PROFESSOR ASSOCIATE PROFESSOR ASSOCIATE PROFESSOR ASSISTANT PROFESSOR ASSISTANT PROFESSOR CLINICAL INSTRUCTOR I CLINICAL INSTRUCTOR I CLINICAL INSTRUCTOR I/ATHLETIC TRAINER CLINICAL INSTRUCTOR I/ATHLETIC TRAINER CLINICAL INSTRUCTOR I/ATHLETIC TRAINER CLINICAL INSTRUCTOR/ATHLETIC TRAINER SENIOR CLINICAL INSTRUCTOR		610300 610300 610300 610300 610300 610300 610300 610300 610300 610300 610300 610300 610300	67,811 70,014 64,688 56,000 57,120 58,262 53,653 52,020 55,712 51,506 51,000 51,000 56,181 744,967	
			Total		1,225,731	
	SCHOOL OF NURSING SUSAN GATTO SARAH LUYET WINDY LOWDER TIFFANY HALL CANDICE ASHCRAFT GABRIEL FOERMAN JULIE INGRAM TAYLOR NARDI EMMA JOHNSON VACANT	DEPARTMENT CHAIR/PROFESSOR SIMULATION OPERATIONS SPECIALIST SIMULATION CENTER TECHNICIAN BUDGET/OFFICE MANAGER EDUCATION COUNSELOR EDUCATION COUNSELOR EDUCATION COUNSELOR ADMINISTRATIVE SPECIALIST III ADMISSIONS AND COMPLIANCE SPECIALIST		620100 620100 620100 620100 620100 620100 620100 620100 620100 620100	62,840 52,020 36,414 36,414 37,454 41,096 38,876 27,581 31,500 402,700	
	SUSAN GATTO	DEPARTMENT CHAIR/PROFESSOR		610200	62,839	
	PAMELA ASHCRAFT JULIE MEAUX	PROFESSOR PROFESSOR		610300 610300	79,570 83,880	

E	XECUTIVE VP
8	& PROVOST

KERRY JORDAN STACY HARRIS LAURA HALL LAURA GILLIS MEGAN MOIX VACANT TIFFANY EPPERSON LEIGH SNEAD JESSACA HOPE ERIN GARRETT TRACI ELLIFF DEBORAH DAVIS VICKIE MASON ELIZABETH GARTMAN JANET FLETCHER REBECCA GRAY KELLY QUINN JULIANE CRAFTON LESLIE BLACKWELL KLETA MCKISSEN	ASSOCIATE PROFESSOR ASSOCIATE PROFESSOR ASSOCIATE PROFESSOR ASSISTANT PROFESSOR ASSISTANT PROFESSOR ASSISTANT PROFESSOR ASSISTANT PROFESSOR CLINICAL INSTRUCTOR I/SIMULATION QUALITY MANAGER CLINICAL INSTRUCTOR II CLINICAL INSTRUCTOR I	ACCT CODE 610300	DEPT TOTAL SALARY SALARY 75,562 75,881 74,521 68,061 65,280 66,065 67,626 67,626 67,626 67,626 67,626 67,626 67,626 63,107 66,19 59,160 59,160 557 64,612 59,160 59,160 59,959 59,160 59,959
HEATHER VINES	CLINICAL INSTRUCTOR I	610300	59,160
EMILY WARD MYRA GRANTHAM	CLINICAL INSTRUCTOR I SENIOR CLINICAL INSTRUCTOR	610300 610300	60,557 68,882
MIKA GRANIHAM	SENIOR CLINICAL INSTRUCTOR	010500	1,662,487
		Total	2,128,026
		Total	2,128,020
OCCUPATIONAL THERAPY TINA MANKEY	DEPARTMENT CHAIR/PROFESSOR	620100	59,427
ALEXANDRA NORRIS	EDUCATION COUNSELOR	620100	37,730
MICHELLE BURGIN	PROGAM SUPPORT SPECIALIST	620100	41,616
			138,773
MICHELLE BURGIN	CAREER SERVICE	620120	1,500
TINA MANKEY	DEPARTMENT CHAIR/PROFESSOR	610200	59,427
LORRIE GEORGE-PASCHAL	PROFESSOR	610300	82,768
VACANT	ASSISTANT PROFESSOR	610300	71,000
DEBORAH GANGLUFF	ASSISTANT PROFESSOR	610300	74,285
BRITTANY SAVIERS	ASSISTANT PROFESSOR	610300	69,360
JANUARY SCHULTZ KELLY HARTWICK	ASSISTANT PROFESSOR CLINICAL INSTRUCTOR I	610300 610300	70,722 63,672
CHRISTOPHER RYAN	CLINICAL INSTRUCTOR I	610300	65,795
BRANDY PATE	CLINICAL INSTRUCTOR I	610300	64,733
LYNNE HOLLAWAY	CLINICAL INSTRUCTOR I	610300	64,733
ASHLEY MCCLAIN	CLINICAL INSTRUCTOR I	610300	<u>59,427</u> 686,495
		Total	886,195
PHYSICAL THERAPY			
MARK GARRISON	DEPARTMENT CHAIR/ASSOCIATE PROFESSOR	620100	67,918
MICHAEL HAWKINSON BETH BEEMAN	EDUCATION COUNSELOR ADMINISTRATIVE SPECIALIST III	620100 620100	39,259 27,581
PAMELA SALKELD	ADMINISTRATIVE SPECIALIST II ADMINISTRATIVE SPECIALIST II	620100	32,503
CATHRYN SWARTZWELDER	ADMINISTRATIVE SPECIALIST II	620100	27,581
			194,842
PAMELA SALKELD	CAREER SERVICE	620120	1,500
CATHRYN SWARTZWELDER	CAREER SERVICE	620120	1,000
			2,500
MARK GARRISON	DEPARTMENT CHAIR/ASSOCIATE PROFESSOR	610200	67,918
STACEY STEPHENS	CLINICAL INSTRUCTOR II	610200	65,634
MELISSA BOOTH	SENIOR CLINICAL INSTRUCTOR/DIRECTOR OF CLINICAL EDUCATION	610200	<u>87,108</u> 220,660
JAMES FLETCHER	PROFESSOR	610300	97,223
CHARLOTTE YATES JAMES TAYLOR	PROFESSOR PROFESSOR	610300 610300	94,656
JAVIES TATLOK	rkuressok	610300	93,690

VACANT MARGARET MCGEE LEAH LOWE BRIAN ODOM MELISSA ALLEN LARA DAVIS MARITZA DOMINGUEZ ANNEMIEKE CORBITT VACANT	ASSOCIATE PROFESSOR ASSOCIATE PROFESSOR ASSOCIATE PROFESSOR ASSISTANT PROFESSOR ASSISTANT PROFESSOR ASSISTANT PROFESSOR CLINICAL INSTRUCTOR/ASSISTANT PROFESSOR CLINICAL INSTRUCTOR I CLINICAL INSTRUCTOR I		ACCT CODE 610300 610300 610300 610300 610300 610300 610300 610300 610300	DEPT SALARY 86,000 88,691 87,385 80,651 79,070 78,030 77,998 77,500 1,021,545	TOTAL SALARY
		Total		1,439,547	
PSYCHOLOGY/COUNSELING ART GILLASPY KIMBERLEY NEWMAN MELISSA EUBANKS	DEPARTMENT CHAIR/PROFESSOR ADMINISTRATIVE SPECIALIST III ADMINISTRATIVE SPECIALIST II		620100 620100 620100	60,771 28,696 27,581 117,048	
KIMBERLEY NEWMAN MELISSA EUBANKS	CAREER SERVICE CAREER SERVICE		620120 620120	1,000 800 1,800	
ART GILLASPY DARSHON REED	DEPARTMENT CHAIR/PROFESSOR ASSOCIATE PROFESSOR/ASSOCIATE DEAN		610200 610200	60,771 53,581 114,352	107,162
FEMINA VARGHESE KENITH SOBEL JOAN SIMON SHAWN CHARLTON ELSON BIHM HEATHER MARTENS SEUNGYEON LEE MARC SESTIR VACANT VACANT DAVID MOSHER MOLLIE PRICE-BLACKSHEAR VACANT YESEUL NAM JAMES WAGES ANNA PARK DEANNA RUMBLE CHRISTINA JEFFREY VINCENT MEDINA SHANNON RIEDMUELLER VEDA CHARLTON	PROFESSOR PROFESSOR PROFESSOR PROFESSOR ASSOCIATE PROFESSOR ASSOCIATE PROFESSOR ASSOCIATE PROFESSOR ASSOCIATE PROFESSOR ASSISTANT PROFESSOR CLINICAL INSTRUCTOR II	Total	610300 610300 610300 610300 610300 610300 610300 610300 610300 610300 610300 610300 610300 610300 610300 610300 610300 610300 610300 610300	80,467 80,467 80,467 63,464 64,117 60,000 59,160 57,7836 60,000 57,742 57,222 57,879 58,262 58,366 58,140 48,633 49,130 1,338,373	
VACANT	DEPARTMENT CHAIR/PROFESSOR		620100	58,229	
PATRICIA PUCKETT AMANDA REHM	ADMINISTRATIVE SPECIALIST II ADMINISTRATIVE SPECIALIST II		620100 620100	29,604 27,581 115,414	
VACANT CANDICE ROBINSON	DEPARTMENT CHAIR/PROFESSOR CSD CLINICAL DIRECTOR/CLINICAL INSTRUCTOR II		610200 610200	58,229 90,203 148,432	
BRENT GREGG SUNJUNG THAO TOWINO PARAMBY STEPHANIE WHITE SANDRA KEMPER NATALIE BENAFIELD JENNIFER SIMPSON ANNE OSWALT LAUREN ROGERS	PROFESSOR ASSOCIATE PROFESSOR ASSOCIATE PROFESSOR ASSISTANT PROFESSOR ASSISTANT PROFESSOR CLINICAL INSTRUCTOR I CLINICAL INSTRUCTOR I CLINICAL INSTRUCTOR I		610300 610300 610300 610300 610300 610300 610300 610300 610300	80,273 73,142 70,370 71,788 70,380 71,400 67,626 63,240 63,240	

RICHELLE WEESE	CLINICAL INSTRUCTOR II		ACCT CODE 610300	DEPT SALARY 69,405 700,864	TOTAL SALARY
		Total		964,710	
<u>MILITARY SCIENCE</u> MARILYN UNDERWOOD	ADMINISTRATIVE SPECIALIST III		620100	27,581	
		Total		27,581	
DEAN/NATURAL SCIENCE & MATH STEPHEN ADDISON KARI NAYLOR HEATHER ZIMMERMAN VACANT HEATHER CHAPMAN TRECI BUCHANAN	ACADEMIC DEAN/PROFESSOR ASSOCIATE DEAN/PROFESSOR SENIOR DIRECTOR OF DEVELOPMENT INFORMATION SYSTEMS ANALYST FISCAL SUPPORT ANALYST ADMINISTRATIVE SPECIALIST II		620100 620100 620100 620100 620100 620100	175,244 58,128 35,686 58,000 33,218 27,581 387,857	116,255 72,828
HEATHER CHAPMAN	CAREER SERVICE		620120	800	
	MATH & SCIENCE EDUCATION STIPEND		620115	10,625	
		Total		399,282	
BIOLOGY BRENT HILL KATHERINE SMILEY JABIN MILLER VACANT WILLIAM STEPHAN	DEPARTMENT CHAIR/PROFESSOR ADMINISTRATIVE SPECIALIST III LABORATORY COORDINATOR LABORATORY COORDINATOR ADMINISTRATIVE SPECIALIST III		620100 620100 620100 620100 620100	57,115 32,275 37,730 36,990 27,581 191,691	
KATHERINE SMILEY JABIN MILLER	CAREER SERVICE CAREER SERVICE		620120 620120	1,000 800 1,800	
KARI NAYLOR BRENT HILL GIANETTA ADAMS	ASSOCIATE PROFESSOR/INTERIM ASSOCIATE DEAN DEPARTMENT CHAIR/PROFESSOR ENVIRONMENTAL SCIENCE PROGRAM DIRECTOR		610200 610200 610200	58,127 57,115 93,636 208,878	116,255
WILLIAM CASH STEVEN RUNGE DAVID DUSSOURD (PHASED RETIREMENT) JEFFREY PADBERG STEVEN ADAMS TAMARA HASELKORN ARUIT MUKHERJEE MATTHEW GIFFORD MARY MCDONALD MARK BLAND AMRITA PURI MELINDA FARRIS RICHARD NOYES BENJAMIN ROWLEY OPENMI ADEDOJA MICHAEL YODER HALVOR HALVORSON BENJAMIN WAGGONER ERIN WILEY LAURE WARREN KRISTINE HICKS KRISTA PEPPERS MICHAEL MARTIN ROGER WAINWRIGHT STEVEN KARAFIT DANE HUDSON VACANT	PROFESSOR PROFESSOR PROFESSOR PROFESSOR ASSOCIATE PROFESSOR ASSOCIATE PROFESSOR ASSISTANT PROFESSOR ASSISTANT PROFESSOR ASSISTANT PROFESSOR ASSISTANT PROFESSOR ASSISTANT PROFESSOR SENIOR LECTURER SENIOR LECTURER SENIOR LECTURER SENIOR LECTURER SENIOR LECTURER LECTURER I LECTURER I LECTURER I		610300 610300	$\begin{array}{c} 89,784\\ 135,594\\ 21,903\\ 70,846\\ 74,260\\ 65,083\\ 67,252\\ 65,929\\ 71,331\\ 68,089\\ 69,435\\ 64,786\\ 64,786\\ 64,786\\ 64,786\\ 64,620\\ 62,424\\ 63,672\\ 62,612\\ 62,830\\ 62,166\\ 55,351\\ 64,001\\ 63,510\\ 63,510\\ 63,510\\ 63,510\\ 55,923\\ 49,939\\ 60,000\\ 47,953\end{array}$	

CHEMISTRY & BIOCHEMISTRY KRISTIN DOOLEY JAMIE FREEMAN REBECCA RODRIGUEZ-PALACIO SHERRY PURDY KRISTIN DOOLEY WILLIAM TAYLOR MELISA KELLEY PATRICK DESROCHERS RICHARD TARKKA ROBERT MAULDIN LORI ISOM LEI YANG KENNETH CARTER VICTORIA DUNLAP GREGORY NAUMIEC JUSTIN SINGLETON	DEPARTMENT CHAIR/PROFESSOR CHEMICAL HYGIENE OFFICER/LECTURER LABORATORY COORDINATOR ADMINISTRATIVE SPECIALIST II DEPARTMENT CHAIR/PROFESSOR PROFESSOR PROFESSOR PROFESSOR PROFESSOR PROFESSOR PROFESSOR PROFESSOR PROFESSOR	Total 620100 620100 620100 620100 610200 610300 610300 610300 610300	2,318,563 46,818 61,550 37,454 27,581 173,403 46,818 85,900 74,922
KRISTIN DOOLEY JAMIE FREEMAN REBECCA RODRIGUEZ-PALACIO SHERRY PURDY KRISTIN DOOLEY WILLIAM TAYLOR MELISSA KELLEY PATRICK DESROCHERS RICHARD TARKKA ROBERT MAULDIN LORI ISOM LEI YANG KENNETH CARTER VICTORIA DUNLAP GREGORY NAUMIEC	CHEMICAL HYGIENE OFFICER/LECTURER LABORATORY COORDINATOR ADMINISTRATIVE SPECIALIST II DEPARTMENT CHAIR/PROFESSOR PROFESSOR PROFESSOR PROFESSOR PROFESSOR PROFESSOR PROFESSOR PROFESSOR PROFESSOR	620100 620100 620100 610200 610300 610300 610300	61,550 37,454 27,581 173,403 46,818 85,900
KRISTIN DOOLEY JAMIE FREEMAN REBECCA RODRIGUEZ-PALACIO SHERRY PURDY KRISTIN DOOLEY WILLIAM TAYLOR MELISSA KELLEY PATRICK DESROCHERS RICHARD TARKKA ROBERT MAULDIN LORI ISOM LEI YANG KENNETH CARTER VICTORIA DUNLAP GREGORY NAUMIEC	CHEMICAL HYGIENE OFFICER/LECTURER LABORATORY COORDINATOR ADMINISTRATIVE SPECIALIST II DEPARTMENT CHAIR/PROFESSOR PROFESSOR PROFESSOR PROFESSOR PROFESSOR PROFESSOR PROFESSOR PROFESSOR PROFESSOR	620100 620100 620100 610200 610300 610300 610300	61,550 37,454 27,581 173,403 46,818 85,900
JAMIE FREEMAN REBECCA RODRIGUEZ-PALACIO SHERRY PURDY KRISTIN DOOLEY WILLIAM TAYLOR MELISSA KELLEY PATRICK DESROCHERS RICHARD TARKKA ROBERT MAULDIN LORI ISOM LEI YANG KENNETH CARTER VICTORIA DUNLAP GREGORY NAUMIEC	CHEMICAL HYGIENE OFFICER/LECTURER LABORATORY COORDINATOR ADMINISTRATIVE SPECIALIST II DEPARTMENT CHAIR/PROFESSOR PROFESSOR PROFESSOR PROFESSOR PROFESSOR PROFESSOR PROFESSOR PROFESSOR PROFESSOR	620100 620100 620100 610200 610300 610300 610300	61,550 37,454 27,581 173,403 46,818 85,900
REBECCA RODRIGUEZ-PALACIO SHERRY PURDY KRISTIN DOOLEY WILLIAM TAYLOR MELISSA KELLEY PATRICK DESROCHERS RICHARD TARKKA ROBERT MAULDIN LORI ISOM LEI YANG KENNETH CARTER VICTORIA DUNLAP GREGORY NAUMIEC	LABORATORY COORDINATOR ADMINISTRATIVE SPECIALIST II DEPARTMENT CHAIR/PROFESSOR PROFESSOR PROFESSOR PROFESSOR PROFESSOR PROFESSOR PROFESSOR PROFESSOR	620100 620100 610200 610300 610300 610300	37,454 27,581 173,403 46,818 85,900
SHERRY PURDY KRISTIN DOOLEY WILLIAM TAYLOR MELISSA KELLEY PATRICK DESROCHERS RICHARD TARKKA ROBERT MAULDIN LORI ISOM LEI YANG KENNETH CARTER VICTORIA DUNLAP GREGORY NAUMIEC	ADMINISTRATIVE SPECIALIST II DEPARTMENT CHAIR/PROFESSOR PROFESSOR PROFESSOR PROFESSOR PROFESSOR PROFESSOR PROFESSOR PROFESSOR	620100 610200 610300 610300 610300	27,581 173,403 46,818 85,900
KRISTIN DOOLEY WILLIAM TAYLOR MELISSA KELLEY PATRICK DESROCHERS RICHARD TARKKA ROBERT MAULDIN LORI ISOM LEI YANG KENNETH CARTER VICTORIA DUNLAP GREGORY NAUMIEC	DEPARTMENT CHAIR/PROFESSOR PROFESSOR PROFESSOR PROFESSOR PROFESSOR PROFESSOR PROFESSOR	610200 610300 610300 610300	173,403 46,818 85,900
WILLIAM TAYLOR MELISSA KELLEY PATRICK DESROCHERS RICHARD TARKKA ROBERT MAULDIN LORI ISOM LEI YANG KENNETH CARTER VICTORIA DUNLAP GREGORY NAUMIEC	PROFESSOR PROFESSOR PROFESSOR PROFESSOR PROFESSOR PROFESSOR	610300 610300 610300	85,900
MELISSA KELLEY PATRICK DESROCHERS RICHARD TARKKA ROBERT MAULDIN LORI ISOM LEI YANG KENNETH CARTER VICTORIA DUNLAP GREGORY NAUMIEC	PROFESSOR PROFESSOR PROFESSOR PROFESSOR PROFESSOR	610300 610300	
PATRICK DESROCHERS RICHARD TARKKA ROBERT MAULDIN LORI ISOM LEI YANG KENNETH CARTER VICTORIA DUNLAP GREGORY NAUMIEC	PROFESSOR PROFESSOR PROFESSOR PROFESSOR	610300	74 000
RICHARD TARKKA ROBERT MAULDIN LORI ISOM LEI YANG KENNETH CARTER VICTORIA DUNLAP GREGORY NAUMIEC	PROFESSOR PROFESSOR PROFESSOR		74,222
ROBERT MAULDIN LORI ISOM LEI YANG KENNETH CARTER VICTORIA DUNLAP GREGORY NAUMIEC	PROFESSOR PROFESSOR		82,573
LORI ISOM LEI YANG KENNETH CARTER VICTORIA DUNLAP GREGORY NAUMIEC	PROFESSOR	610300	77,661
LORI ISOM LEI YANG KENNETH CARTER VICTORIA DUNLAP GREGORY NAUMIEC	PROFESSOR	610300	87,036
LEI YANG KENNETH CARTER VICTORIA DUNLAP GREGORY NAUMIEC		610300	78,095
KENNETH CARTER VICTORIA DUNLAP GREGORY NAUMIEC	PROFESSOR	610300	70,064
VICTORIA DUNLAP GREGORY NAUMIEC	ASSOCIATE PROFESSOR	610300	66,114
GREGORY NAUMIEC	ASSOCIATE PROFESSOR	610300	63,846
	ASSOCIATE PROFESSOR	610300	63,608
	ASSISTANT PROFESSOR	610300	60,000
AHMAD QAMAR	ASSISTANT PROFESSOR	610300	63,672
SANOJ RAJ	ASSISTANT PROFESSOR	610300	60,000
MARSHA MASSEY	ASSISTANT PROFESSOR	610300	60,022
FAITH YARBERRY	SENIOR LECTURER	610300	57,720
JULIE EBERLE	LECTURER I	610300	48,815
JULIE EBERLE	LEUTOKEKT	010500	1,099,348
COMPUTER SCIENCE & ENGINEERING MEHEMMED CELEBI DIANA WATKINS	DEPARTMENT CHAIR/PROFESSOR ADMINISTRATIVE SPECIALIST III	620100 620100	69,082 30,198
			99,280
DIANA WATKINS	CAREER SERVICE	620120	1,500
MEHEMMED CELEBI	DEPARTMENT CHAIR/PROFESSOR	610200	69,082
VAMSI PARUCHURI	PROFESSOR	610300	96,767
CHENYI HU	PROFESSOR	610300	126,182
VACANT	ASSISTANT PROFESSOR	610300	82,500
YU SUN	PROFESSOR	610300	101,044
BERNARD CHEN	PROFESSOR	610300	96,767
ENES ERDIN	ASSISTANT PROFESSOR	610300	79,591
MD SHARIF ULLAH	ASSISTANT PROFESSOR	610300	78,030
MAHMOUD ABOUYOUSSEF	ASSISTANT PROFESSOR	610300	80,111
VACANT	ASSISTANT PROFESSOR	610300	82,500
ZACHARY STINE	ASSISTANT PROFESSOR	610300	80,111
MARK SMITH	SENIOR LECTURER	610300	64,982
JONATHAN BAARSCH	LECTURER I	610300	60,180
PATRICIA TALLEY	LECTURER I	610300	53,060
JACOB CORKRAN	LECTURER I/SYSTEMS ADMINISTRATOR	610300	74,460
			1,156,285
		Total	1,326,147
MATHEMATICS	DEPARTMENT CHAIR/ASSOCIATE PROFESSOR	620100	55,000
MATHEMATICS VACANT	ADMINISTRATIVE SPECIALIST II	620100	27,581
VACANT		620100	27,581
VACANT JENNIFER JONES	ADMINISTRATIVE SPECIALIST III		21,001
VACANT JENNIFER JONES	ADMINISTRATIVE SPECIALIST III DEPARTMENT CHAIR CONTINGENCY	620100	27,581 991
MATHEMATICS VACANT JENNIFER JONES CARLEY BOLING		620100	

EXECUTIVE VP & PROVOST	VACANT	DEPARTMENT CHAIR/ASSOCIATE PROFESSOR CONTINGENCY	ACCT CODE 610200 610200	DEPT TOTAL SALARY SALARY 55,000 991 55,991
	DANIEL ARRIGO	PROFESSOR	610300	85,788
	WEIJIU LIU	PROFESSOR	610300	73,631
	JASON MARTIN	ASSOCIATE PROFESSOR	610300	74,862
	FRED HICKLING	ASSOCIATE PROFESSOR	610300	69,501
	LONG LE	ASSOCIATE PROFESSOR	610300	65,413
	JAMES FETTERLY	ASSOCIATE PROFESSOR	610300	67,494
	NESRIN SAHIN	ASSOCIATE PROFESSOR	610300	64,083
	TODD ABEL	ASSOCIATE PROFESSOR/STEM INSTITUTE CO-DIRECTOR	610300	77,858
	YINLIN DONG JANET NAKARMI	ASSOCIATE PROFESSOR ASSISTANT PROFESSOR	610300 610300	63,030 59,019
	SHARIF MAHMOOD	ASSISTANT PROFESSOR	610300	64,309
	YEIL KWON	ASSISTANT PROFESSOR	610300	61,630
	VACANT	ASSISTANT PROFESSOR/STEM INSTITUTE CO-DIRECTOR	610300	60,000
	LOI BOOHER	SENIOR LECTURER	610300	52,154
	GARTH JOHNSON	LECTURER II	610300	45,580
	HALEY HURLEY	LECTURER I	610300	42,448
				1,026,800
			T-4-1	1 104 744
			Total	1,194,744
	PHYSICS & ASTRONOMY			
	CARL FREDERICKSON	DEPARTMENT CHAIR/PROFESSOR	620100	57,169
	ROBIN GARIBAY	ADMINISTRATIVE SPECIALIST III	620100	27,581
	ALLAN ROISEN	INSTRUMENTATION TECHNICIAN	620100	37,730
				122,480
	ALLAN ROISEN	CAREER SERVICE	620120	1,500
	CARL FREDERICKSON	DEPARTMENT CHAIR/PROFESSOR	610200	57,169
				,
	DEBRA BURRIS	PROFESSOR	610300	77,480
	RAHUL MEHTA	PROFESSOR	610300	81,826
	WILLIAM SLATON	PROFESSOR/PHYSICS ENGINEERING COORDINATOR	610300	101,823
	ANDREW MASON	PROFESSOR	610300	71,761
	SCOTT AUSTIN	ASSOCIATE PROFESSOR	610300	68,158
	AZIDA WALKER BALRAJ MENON	ASSOCIATE PROFESSOR ASSOCIATE PROFESSOR	610300 610300	64,852 67,089
	JEREMY LUSK	ASSISTANT PROFESSOR	610300	61,550
	LIN ZHANG	ASSISTANT PROFESSOR	610300	78,030
	VACANT	ASSISTANT PROFESSOR	610300	80,000
	NANCY GETSON	SENIOR LECTURER	610300	61,853
				814,422
			Total	995,571
	RADIATION SAFETY EQUIPMENT			
	KADIATION SAFETT EQUIPMENT	RADIATION SAFETY OFFICER	620115	3,980
			020115	5,000
			Total	3,980
	CEOCD A DUV			
	GEOGRAPHY STEPHEN O'CONNELL	NEDADTA (EVIT CITATE / A COOCTATE ADOLECCOD	(20100	47.161
	AMY ADAMS	DEPARTMENT CHAIR/ASSOCIATE PROFESSOR ADMINISTRATIVE SPECIALIST II	620100 620100	47,161 27,581
		ADMINISTRATIVE OF LETAELOT II	020100	74,742
	STEPHEN O'CONNELL	DEPARTMENT CHAIR/ASSOCIATE PROFESSOR	610200	47,161
	WILLIAM FLATLEY	ASSOCIATE PROFESSOR	610300	64,541
	BROOKS PEARSON	ASSOCIATE PROFESSOR	610300	72,173
	MATTHEW CONNOLLY	ASSOCIATE PROFESSOR	610300	66,321
	LING ZHANG	ASSISTANT PROFESSOR	610300	61,093
	YAQIAN HE	ASSISTANT PROFESSOR	610300	61,019
				325,147
			Total	447,050

AR CODING ACADEMY			ACCT CODE	DEPT SALARY	TOTAL SALARY
MARY WISH KIMBERLY TAYLOR KATILYN SULLIVAN VACANT	DIRECTOR OF AR CODING ACADEMY TECHNICAL PROGRAM COORDINATOR RECRUITMENT PROGRAM COORDINATOR FISCAL SUPPORT & OFFICE MANAGER		620100 620100 620100 620100	95,509 42,840 34,680 <u>33,832</u> 206,861	
		Total		206,861	
DEAN/ARTS, HUMANITIES, & SOCIAL SCIENCES			(20100	1(7(7)	
THOMAS WILLIAMS LESLIE ROSE	ACADEMIC DEAN/PROFESSOR ASSOCIATE DEAN/PROFESSOR		620100 620100	167,671 46,666	93,332
GAYLE SEYMOUR VACANT	ASSOCIATE DEAN/PROFESSOR SENIOR DIRECTOR OF DEVELOPMEMT		620100 620100	58,366 36,400	116,733 73,542
SABLE GREER	ADMINISTRATIVE SPECIALIST III		620100	27,581	/3,342
ELIZABETH TAYLOR-MCMULLEN	ADMINISTRATIVE SUPPORT SUPERVISOR		620100	41,466 378,150	
		Total		378,150	
DEPARTMENT OF ART & DESIGN					
BRYAN MASSEY	DEPARTMENT CHAIR/PROFESSOR		620100	55,713	
VACANT JASON HUSELTON	DIRECTOR BAUM GALLERY/LECTURER I COMPUTER OPERATIONS COORDINATOR		620100 620100	43,244 67,626	
NAKEYA PALMER	HE INST PROGRAM COORDINATOR		620100	36,414	
ROBBY BURTON	HE INST PROGRAM COORDINATOR		620100	38,965	
TRISHA CLARK	ADMINISTRATIVE SPECIALIST III		620100	27,581 269,543	
BRYAN MASSEY	DEPARTMENT CHAIR/PROFESSOR		610200	55,713	
GAYLE SEYMOUR	PROFESSOR/ASSOCIATE DEAN		610200	58,366	116,733
WILLIAM MEADOR	PROFESSOR		610200	87,271 201,350	
ROBBY BURTON	CAREER SERVICE		620120	1,200	
JEFFRY YOUNG	PROFESSOR		610300	92,577	
DONNA PINCKLEY	PROFESSOR		610300	72,792	
JENNIFER ROSPERT SANDRA LUCKETT	ASSOCIATE PROFESSOR ASSOCIATE PROFESSOR		610300 610300	62,099 61,431	
JESSIE HORNBROOK	ASSOCIATE PROFESSOR		610300	61,115	
ELIZABETH SMITH	ASSOCIATE PROFESSOR		610300	65,775	
PETER BELLA RAY OGAR	ASSOCIATE PROFESSOR ASSOCIATE PROFESSOR		610300 610300	57,752 62,575	
HOLLY LAWS	ASSOCIATE PROFESSOR		610300	62,124	
VACANT	ASSISTANT PROFESSOR		610300	56,000	
SAADIA LAWTON LESLIE MACKLIN RICE	ASSISTANT PROFESSOR ASSISTANT PROFESSOR/FOUNDATIONS COORDINATOR		610300 610300	55,080 55,141	
JENNIFER WHITEHEAD	CLINICAL INSTRUCTOR I		610300	59,054	
MICHELLE GOCKE WYRE	CLINICAL INSTRUCTOR		610300	53,060	
VACANT	LECTURER I/DIRECTOR BAUM GALLERY		610300	14,415 890,990	
		Total		1,363,083	
FILM, THEATRE, & CREATIVE WRITING SHAUNA MEADOR	DEPARTMENT CHAIR/ASSOCIATE PROFESSOR		620100	48,815	
MATTHEW ROGERS	PROJECT/PROGRAM SPECIALIST		620100	48,815 37,134	
JOSHUA GIBBY	THEATRE BUSINESS MANAGER		620100	39,344	
KEAGAN STYES AUSTIN ASCHBRENNER	COSTUME SHOP MANAGER/LECTURER I TECHNICAL DIRECTOR/PRODUCTION MANAGER/LECTURER I		620100 620100	22,759 27,571	
AUSTIN ASCHBRENNER DALTON SHANNON	ADMINISTRATIVE SPECIALIST III		620100 620100	27,581	
			(10202	203,204	
SHAUNA MEADOR KEAGAN STYES	DEPARTMENT CHAIR/ASSOCIATE PROFESSOR COSTUME SHOP MANAGER/LECTURER I		610200 610200	48,815 22,759	
AUSTIN ASCHBRENNER	TECHNICAL DIRECTOR/PRODUCTION MANAGER/LECTURER I		610200	27,571	
				99,145	

BRUCE HUTCHINSON STEPHANIE VANDERSLICE CHRISTOPHER FRITZGES JENNIFER CASE SANDRA LONGHORN KEITH CORSON THAIS MILLER LAUREN CARLTON VACANT KATHERINE CLARK KYUSIK GAM MARK THEDEMAN EMILY RAILSBACK CHRIS CHURCHILL SHELLY CONNER CARL OLDS CASEY FLOYD	PROFESSOR ASSOCIATE PROFESSOR ASSOCIATE PROFESSOR ASSOCIATE PROFESSOR ASSOCIATE PROFESSOR ASSISTANT PROFESSOR SENIOR LECTURER LECTURER 1	Total	ACCT CODE 610300 610300 610300 610300 610300 610300 610300 610300 610300 610300 610300 610300 610300 610300 610300	DEPT SALARY 76,186 62,166 63,218 63,244 60,887 56,000 56,100 56,100 56,100 56,100 56,100 56,100 56,100 56,100 56,100 95,141 56,244 53,591 49,860 46,818 999,262 1,301,611	TOTAL SALARY
		Iotal		1,301,611	
<u>CHANNEL 6</u> JOHN WALLS	CHANNEL 6 DIRECTOR		620100	43,000	
JOHN WALLS	CAREER SERVICE		620120	1,000	
		Total		44,000	
				,	
MUSIC STEPHEN PLATE	DEPARTMENT CHAIR/PROFESSOR		620100	58,366	
MELODY HENRIE	FISCAL SUPPORT ANALYST		620100	31,042	
COLE CAVANAH	ADMINISTRATIVE SPECIALIST III		620100	29,131	
			-	118,539	
STEPHEN PLATE	DEPARTMENT CHAIR/PROFESSOR		610200	58,366	
LESLIE ROSE	PROFESSOR/ASSOCIATE DEAN		610200	46,666	93,332
			_	105,032	
ROBERT HOLDEN	PROFESSOR		610300	69,167	
LINDA HSU	PROFESSOR		610300	68,701	
NEIL RUTMAN	PROFESSOR		610300	84,397	
KELLY JOHNSON	PROFESSOR		610300	68,672	
PAUL DICKINSON	PROFESSOR		610300	71,634	
LORRAINE DUSO-KITTS	PROFESSOR		610300	68,672	
STEPHEN FELDMAN	PROFESSOR		610300	68,672	
BLAKE TYSON	PROFESSOR		610300	70,541	
ISRAEL GETZOV	PROFESSOR		610300	68,672	
BRENT SHIRES STEFANIE DICKINSON	ASSOCIATE PROFESSOR ASSOCIATE PROFESSOR		610300 610300	57,874 58,263	
GAIL ROBERTSON	ASSOCIATE PROFESSOR		610300	58,205	
VACANT	ASSOCIATE PROFESSOR		610300	55,745	
MATTHEW TAYLOR	ASSOCIATE PROFESSOR		610300	57,752	
JUSTIN COOK	ASSOCIATE PROFESSOR		610300	57,469	
MICHAEL HANCOCK	ASSOCIATE PROFESSOR		610300	83,232	
BENJAMIN THORBURN	ASSOCIATE PROFESSOR		610300	56,100	
CHRISTA KUEBEL	ASSOCIATE PROFESSOR		610300	57,671	
PAUL MAYHEW	ASSISTANT PROFESSOR		610300	55,141	
NAVE GRAHAM CHARLES AHLHORN	ASSISTANT PROFESSOR ASSISTANT PROFESSOR		610300 610300	56,100 53,060	
LOUIS YOUNG	ASSISTANT PROFESSOR		610300	58,378	
JOANA RUSCHE	ASSISTANT PROFESSOR		610300	55,141	
FRANK EYCHANER	ASSISTANT PROFESSOR/DIRECTOR OF CHORAL ACTIVITIES		610300	57,630	
DEREK STOUGHTON	ASSISTANT PROFESSOR		610300	62,220	
CHRISTINE FRANKLIN	SENIOR LECTURER		610300	50,316	
KAZUO MURAKAMI	LECTURER II		610300	51,720	
GREGORY CHURCH	LECTURER I		610300	46,818	
TERRIE SHIRES	LECTURER I		610300	43,516	
CARRIE MARTENS	LECTURER II		610300	47,030	
				1,010,744	

Total

2,042,515

EXECUTIVE VP	SCHOOL OF COMMUNICATION		AC CO		TOTAL SALARY
& PROVOST	DONNA STEPHENS CHLOE SHORT BRENDA HERRING	DIRECTOR/ASSOCIATE PROFESSOR SOCIAL MEDIA CONTENT MANAGER/ADMINISTRATIVE SPECIALIST II ADMINISTRATIVE ANALYST	620 620 620	100 27,581	_
	BRENDA HERRING	CAREER SERVICE	620	120 1,500	
	DONNA STEPHENS	DIRECTOR/ASSOCIATE PROFESSOR	610	200 50,407	
	NELLE RUNGE JEREMY MCINTYRE KYLE MATTSON CAREY CLARK JENNIFER TALBOT RIVA BROWN CRISTINE BUSSER RICH SHUMATE CHRISTOPHER ROLAND ADRIIAN GARDNER LISA MONGNO SOPHIE DIX LAURA NISWONGER MARY ELLEN KUBIT TAMI PHILLIPS ROBERT MORITZ	PROFESSOR PROFESSOR ASSOCIATE PROFESSOR ASSOCIATE PROFESSOR ASSOCIATE PROFESSOR ASSOCIATE PROFESSOR ASSOCIATE PROFESSOR ASSOCIATE PROFESSOR SENIOR LECTURER SENIOR LECTURER SENIOR LECTURER SENIOR LECTURER SENIOR LECTURER SENIOR LECTURER LECTURER I LECTURER I LECTURER I	610 610 610 610 610 610 610 610 610 610	300 67,837 300 63,244 300 69,113 300 63,244 300 63,244 300 63,244 300 63,244 300 65,120 300 56,100 300 55,683 300 50,007 300 51,226 300 52,007 300 50,702 300 44,880 300 43,516	
	KELI JACOBI JANA PORTER CORAKEITA ALLEN DAVID KEITH KATHERINE BRAY STEVEN LANCE	LECTURER I LECTURER II LECTURER II LECTURER II LECTURER II LECTURER II	610 610 610 610 610 610 610	300 46,818 300 44,880 300 46,652 300 47,853 300 46,196	-
	WINDGATE CENTER JAKOB MILLER	FACILITIES MANAGER	620 Total	100 40,800 40,800	
	REYNOLDS PERFORMANCE HALL AMANDA HORTON WENDY SPARKS AVERY COONTS JOSHUA MILLER STEVEN ODER VACANT ROSALYN WILLIAMS	EXECUTIVE DIRECTOR OF PUBLIC APPEARANCES DIRECTOR OF MARKETING & FINANCE PRODUCTION/TECHNICAL DIRECTOR DIRECTOR OF PATRON SERVICES ASSISTANT TECHNICAL DIRECTOR STAGE/CREW COORDINATOR EVENTS MANAGER	620 620 620 620 620 620 620	100 48,232 100 53,040 100 39,500 100 45,900 100 32,593 336,252	-
	AMANDA HORTON JOSHUA MILLER	CAREER SERVICE CAREER SERVICE	620 620 Total		-
	HISTORY WENDY LUCAS ANGELA ADAMS JUDY HUFF	DEPARTMENT CHAIR/PROFESSOR PROGRAM COORDINATOR ADMINISTRATIVE SPECIALIST III	620 620 620	100 27,050	_
	JUDY HUFF	CAREER SERVICE	620	120 1,500	
	WENDY LUCAS	DEPARTMENT CHAIR/PROFESSOR	610	200 53,930	
	DAVID WELKY MICHAEL KITHINJI	PROFESSOR ASSOCIATE PROFESSOR	610 610		

VACANT MICHAEL ROSENOW DON JONES VAUGHN SCRIBNER DAVID O'HARA ROGER PAULY ZACHARY SMITH JAJUAN MAEFIELD HILLARY ANDERSON CHRIS CRAUN BUCKLEY FOSTER KIMBERLY LITTLE	ASSOCIATE PROFESSOR ASSOCIATE PROFESSOR ASSOCIATE PROFESSOR ASSOCIATE PROFESSOR ASSOCIATE PROFESSOR ASSOCIATE PROFESSOR ASSISTANT PROFESSOR ASSISTANT PROFESSOR ASSISTANT PROFESSOR LECTURER II LECTURER II		ACCT CODE 610300 610300 610300 610300 610300 610300 610300 610300 610300 610300 610300	DEPT SALARY 62,772 65,738 77,645 63,056 66,426 66,729 62,974 56,182 56,807 59,516 54,434 58,591 891,895	TOTAL SALARY
		Total		1,058,504	
SCHOOL OF LANGUAGE AND LITERATURE TY HAWKINS GUO-OU ZHUANG DEANNE MURPHEY	DEPARTMENT CHAIR/ASSOCIATE PROFESSOR DIRECTOR OF THE CENTER FOR CHINESE LANGUAGE AND CULTURE/ASSOCIATE PROFESSOR ADMINISTRATIVE SPECIALIST III		620100 620100 620100	50,388 43,315 27,581 121,284	
TY HAWKINS GUO-OU ZHUANG	DEPARTMENT CHAIR/ASSOCIATE PROFESSOR DIRECTOR OF CONFUCIUS INSTITUTE/ASSOCIATE PROFESSOR		610200 610200	50,388 43,315 93,703	
JOHN PARRACK SONYA FRITZ TRAVIS SORENSON PAIGE REYNOLDS LYNN BURLEY BI-LING CHEN ALEJANDRO GONZALEZ MELISSA SMITH VACANT JENNIFER PARRACK GLENN JELLENIK ARNAUD TCHEUTOU RAMON ESCAMILLA JIA ZHU LORI LEAVELL ALANA REID SUZANNE JOHNSTON DWAYNE COLEMAN KRISTIN OKOLI PETER LANG CRYSTAL HARRIS VACANT COURTNEY BEARD	PROFESSOR PROFESSOR PROFESSOR PROFESSOR PROFESSOR ASSOCIATE PROFESSOR ASSOCIATE PROFESSOR ASSISTANT PROFESSOR ASSISTANT PROFESSOR ASSISTANT PROFESSOR ASSISTANT PROFESSOR		610300 610300	$\begin{array}{c} 73,797\\ 70,777\\ 71,805\\ 72,309\\ 72,519\\ 70,074\\ 61,820\\ 64,873\\ 56,000\\ 67,818\\ 61,904\\ 56,000\\ 63,695\\ 63,879\\ 64,963\\ 61,739\\ 56,000\\ 56,100\\ 56,000\\ 56,000\\ 56,000\\ 50,845\\ \hline 1,462,666\\ \end{array}$	
INTENSIVE ENGLISH		Total	(20100	1,677,653	
MAYRA FLOWERS MAYRA FLOWERS	DIRECTOR OF INTENSIVE ENGLISH PROGRAM/LECTURER II DIRECTOR OF INTENSIVE ENGLISH PROGRAM/LECTURER II		620100 610200	33,686 33,686	
LISA MOMMSEN AMANDA BRUCE	LECTURER II LECTURER II		610300 610300 _	48,727 46,987 95,714	
		Total		163,086	
PHILOSOPHY & RELIGIOUS STUDIES TAINE DUNCAN TIERRA EASTERWOOD	DEPARTMENT CHAIR/ASSOCIATE PROFESSOR ADMINISTRATIVE SPECIALIST II		620100 620100	47,161 27,581 74,742	
TAINE DUNCAN	DEPARTMENT CHAIR/ASSOCIATE PROFESSOR		610200	47,161	

JESSE BUTLER JAMES DEITRICK CLAYTON CROCKETT BENJAMIN RIDER SHARON MASON GARY THIHER PHILLIP SPIVEY	PROFESSOR PROFESSOR PROFESSOR ASSOCIATE PROFESSOR LECTURER I SENIOR LECTURER		ACCT CODE 610300 610300 610300 610300 610300 610300 610300	DEPT SALARY 73,461 74,379 72,994 73,461 61,739 51,983 56,368 464,385	TOTAL SALARY
		Total		586,288	
GOVERNMENT, PUBLIC SERVICE, & INTERNATIONAL STUD					
CLAY ARNOLD	DEPARTMENT CHAIR/PROFESSOR		620100	53,493	
RACHEL GLENN	ADMINISTRATIVE SPECIALIST III		620100	27,581 81,074	
				81,074	
CLAY ARNOLD	DEPARTMENT CHAIR/PROFESSOR		610200	53,493	
			010200	55,175	
KIM HOFFMAN	PROFESSOR		610300	74,977	
MARK MULLENBACH	ASSOCIATE PROFESSOR		610300	67,545	
HEATHER YATES	ASSOCIATE PROFESSOR		610300	62,799	
MARY SULLIVAN	ASSOCIATE PROFESSOR		610300	64,236	
JOSEPH HOWARD	ASSOCIATE PROFESSOR		610300	64,263	
GIZACHEW TIRUNEH	ASSOCIATE PROFESSOR		610300	64,435	
HYO-WON SHIN	ASSISTANT PROFESSOR		610300	56,100	
KISHA HARDWICK	ASSISTANT PROFESSOR		610300	56,807	
BAILEY FAIRBANKS	ASSISTANT PROFESSOR		610300	56,223	
MARK ELROD	LECTURER I		610300	46,089	
				613,474	
		Total		748,041	
SOCIOLOGY, CRIMINOLOGY, & ANTHROPOLOGY					
ED POWERS	DEPARTMENT CHAIR/ASSOCIATE PROFESSOR		620100	50,206	
MARY CRAWFORD	ADMINISTRATIVE SPECIALIST II		620100	27,581	
				77,787	
MARY CRAWFORD	CAREER SERVICE		620120	1,000	
ED POWERS	DEPARTMENT CHAIR/ASSOCIATE PROFESSOR		610200	50,206	
JANET WILSON	PROFESSOR		610300	87,851	
RIFAT AKHTER	PROFESSOR		610300	70,271	
ERIC BOWNE	ASSOCIATE PROFESSOR		610300	61,820	
JOHN TOTH	ASSOCIATE PROFESSOR		610300	77,676	
SHERRY SKAGGS	ASSOCIATE PROFESSOR		610300	63,068	
DUNCAN MCKINNON	ASSOCIATE PROFESSOR		610300	63,332	
MATTHEW MOORE	ASSOCIATE PROFESSOR		610300	62,256	
SUSAN RICH	ASSOCIATE PROFESSOR		610300	64,573	
PATRICK CASEY	ASSISTANT PROFESSOR		610300	56,100	
STACY LOM	ASSISTANT PROFESSOR		610300	58,279	
ROBERT NORVELL	LECTURER I		610300	53,040	
DESMOND JONES	LECTURER I		610300	44,353	
				762,619	
		Total		891,612	
ASSOCIATE VP FOR ENROLLMENT MANAGEMENT					
KEVIN THOMAS	VICE PRESIDENT FOR ENROLLMENT SERVICES AND STUDENT SUCCESS		620100	173,400	
COURTNEY BRYANT	ASSOCIATE VICE PRESIDENT FOR ENROLLMENT MANAGEMENT & DIRECTOR OF UCA COMMITMENT		620100	127,500	
CALLIE FREE	ASSOCIATE DIRECTOR OF UCA COMMITMENT		620100	56,100	
JOSEPH SOMERVELL	ASSISTANT DIRECTOR OF WORK RELATIONS & COMMUNITY ENGAGEMENT		620100	45,900	
SHALIA DELPH	ASSISTANT TO THE AVP/OFFICE MANAGER		620100	38,911	
				441,811	
SHALIA DELPH	CAREER SERVICE		620120	1,200	
COURTNEY BRYANT	CAREER SERVICE		620120	1,000	
				2,200	
		Total		444,011	

			ACCT CODE	DEPT SALARY	TOTAL SALARY
ADMISSIONS & ENROLLMENT SERVICES ASHLEY BERRY	DIRECTOR OF ADMISSIONS		620100	81,600	
SYDNEY WELCH	ADMISSIONS COUNSELOR		620100	37,454	
SYDNEY WELCH SYDNEY JONES	ADMISSIONS COUNSELOR ASSISTANT DIRECTOR OF CAMPUS PREVIEW DAYS		620100	37,434 49,980	
BOOKER WHITE	ADMISSIONS COUNSELOR		620100	36,720	
DYLAN RICHARDSON	ASSISTANT DIRECTOR OF CAMPUS VISITS		620100	45,900	
LINDSEY WITTING	MARKETING CONTENT DESIGNER & STRATEGIST		620100	44,217	
VACANT	ADMISSIONS COUNSELOR		620100	37,454	
CHRISTOPHER ALLEN	ADMISSIONS COUNSELOR		620100	37,454	
CAITLIN STRAW	SENIOR ADMISSIONS COUNSELOR		620100	42,873	
JUSTINA GRUBBS	ASSOCIATE DIRECTOR OF ADMISSIONS & TECHNOLOGY		620100	53,591	
VACANT	ASSOCIATE DIRECTOR OF RECRUITMENT		620100	50,000	63,238
BRYTTANI BARTLETT	ASSOCIATE DIRECTOR OF COMMUNICATIONS & MARKETING		620100	63,240	
EVANGELINE LEICHT	SENIOR ADMISSIONS COUNSELOR		620100	38,015	
JERMESHA JACKSON BRANDY DAVIS	ADMISSIONS ANALYST ADMISSIONS ANALYST		620100 620100	31,954	
LOGAN WOLFE	ADMISSIONS ANALYST ADMISSIONS ANALYST		620100	31,954 32,593	
LAURA MONROE	ADMINISTRATIVE SPECIALIST II		620100	27,691	
ENORYMONICE			020100	742,690	
JUSTINA GRUBBS	CAREER SERVICE		620120	800	
EVANGELINE LEICHT	CAREER SERVICE		620120	1,000	
LAURA MONROE	CAREER SERVICE		620120	1,500 3,300	
		m . 1			
		Total		745,990	
OFFICE OF STUDENT SUCCESS	PIPEORA				
JULIA WINDEN FEY ANDREW RICHARDSON	DIRECTOR ASSOCIATE DIRECTOR		620100 620100	84,275 47,338	
MARVIN WILLIAMS	PROGRAM COORDINATOR FOR STUDENT SUCCESS		620100	47,558	
SHELLY VANGSNES	PROGRAM COORDINATOR		620100	41,616	
MADISON WATKINS	ADMINSTRATIVE SPECIALIST III		620100	28.091	
				248,126	
JULIA WINDEN FEY	CAREER SERVICE		620120	1,500	
MARVIN WILLIAMS	CAREER SERVICE		620120	1,200 2,700	
		Total		250,826	
TUTORING SERVICES JACOB CHRISTIE	ASSISTANT DIRECTOR OF STUDENT SUCCESS - TUTORING SERVICES		620100	47,338	
ANDREW ROSS	EVENING SUPERVISOR		620100	37,454	
ANDREW R035	EVENING SOFEKVISOK		020100	84,792	
	NON-CLASSIFIED PART-TIME		620115	7,395	
		Total		92,187	
ACADEMIC ADVISING CENTER					
LEIGH ANN DENHARTOG	DIRECTOR		620100	76,566	
JENNIFER RUUD	ASSOCIATE DIRECTOR		620100	54,621	
KAYLA THOMAS	EDUCATION COUNSELOR		620100	37,730 37,199	
CHELSEA ADAMS EMILY HALL	EDUCATION COUNSELOR EDUCATION COUNSELOR		620100 620100	37,199	
EMILI HALL EMMA ALLEN	EDUCATION COUNSELOR		620100	37,730	
CLAIRE TOBER	EDUCATION COUNSELOR		620100	37,199	
ANIAYA WORTH	EDUCATION COUNSELOR		620100	40,444	
JEREMY THOMAS	EDUCATION COUNSELOR		620100	37,730	
MICHELLE REINOLD	PROGRAM COORDINATOR		620100	34,941	
LEILA DICKINSON	EDUCATION COUNSELOR		620100	37,745	
PEARLIE WILLIAMS	EDUCATION COUNSELOR		620100	39,847	
JESSICA REMETIC	EDUCATION COUNSELOR		620100	39,847	
CHERYL THEALL CATHERINE LYONS	EDUCATION COUNSELOR		620100	39,847 38,105	
CATHERINE LYONS CHRISTENE PEEL	EDUCATION COUNSELOR EDUCATION COUNSELOR		620100 620100	38,105 37,745	
CHRISTENE FEEL CHRISTINA WOLFE	EDUCATION COUNSELOR		620100	38,108	
VACANT	EDUCATION COUNSELOR		620100	36,450	
BRIAN MALLORY	ACADEMIC ADVISOR		620100	37,199	
LAUREN CRAFTON	ACADEMIC ADVISOR		620100	37,199	

SAVANNAH RUTLEDGE	ACADEMIC ADVISOR		ACCT CODE 620100	DEPT SALARY 37,943 851,394	TOTAL SALARY
LEIGH ANN DENHARTOG	CAREER SERVICE		620120	1,200	
JENNIFER RUUD	CAREER SERVICE		620120	1,000	
ANIAYA WORTH	CAREER SERVICE		620120	800	
MICHELLE REINOLD	CAREER SERVICE		620120	1,500	
CHRISTINA WOLFE	CAREER SERVICE		620120	800	
LEILA DICKINSON	CAREER SERVICE		620120	800	
PEARLIE WILLIAMS	CAREER SERVICE		620120	1,000	
JESSICA REMETIC	CAREER SERVICE		620120	1,000	
CHERYL THEALL	CAREER SERVICE		620120	800	
CHRISTENE PEEL	CAREER SERVICE		620120	1,000	
				9,900	
	NON-CLASSIFIED PART-TIME		620115	54,051	
		Total		915,345	
ATHLETIC ACADEMIC ADVISING			<	< 1 10 a	
SCOTT BREZEE	DIRECTOR OF ATHLETIC ACADEMIC ADVISING		620100	64,405	
ANDREW FAULKNER	ATHLETIC ACADEMIC ADVISOR		620100	42,973	
JENNIFER WOFFORD	STUDENT ATHLETE DEVELOPMENT SPECIALIST		620100	37,745	
GEOFFREY THIERS	ATHLETIC ACADEMIC ADVISOR		620100	38,735	
				183,858	
SCOTT BREZEE	CAREER SERVICE		620120	1,000	
ANDREW FAULKNER	CAREER SERVICE		620120	1,000	
GEOFFREY THIERS	CAREER SERVICE		620120	800	
				2,800	
		Total		186,658	
REGISTRAR'S OFFICE					
VICKY SUMMERS	REGISTRAR		620100	82,774	
AMANDA PALADINO	SENIOR ASSOCIATE REGISTRAR		620100	57,681	
GEORGE ABLES	SENIOR ASSOCIATE REGISTRAR		620100	55,080	
JAMES GERDES	ASSOCIATE REGISTRAR OF ARTICULATION & EVALUATION		620100	48,556	
VACANT	ARTICULATION/EVALUATION COORDINATOR		620100	40,800	
LINDSAY MURRAY	RECORDS & REGISTRATION COORDINATOR		620100	41,616	
VACANT	GRADUATION PROJECT COORDINATOR		620100	41,616	
JOANNA TREVINO-HOADLEY	PROJECT/PROGRAM SPECIALIST-CONCURRENT ENROLLMENT		620100	41,480	
LISA CANADY	PROGRAM COORDINATOR		620100	38,807	
KASEY LICHT	ASSISTANT REGISTRAR		620100	36,622	
VACANT			620100		
	ASSISTANT REGISTRAR			29,836	
VACANT CONNIE BALLARD	ASSISTANT REGISTRAR ASSISTANT REGISTRAR		620100 620100	40,800 36,622	
ROBERT HALL	PROJECT COORDINATOR FOR CURRICULUM & TECHNOLOGY		620100	48,899	
VACANT	ADMINISTRATIVE SPECIALIST III		620100	27,040 668,229	
VICKY SUMMERS	CAREER SERVICE		620120	800	
LISA CANADY	CAREER SERVICE		620120	1,000	
				1,800	
		Total		670,029	
VETERAN SERVICES					
GREGORY PELTS	DIRECTOR		620100	46,818	
		Total		46,818	
ONLINE, TRANSFER, & RETURNING STUDENT SERVICES					
BRIAN CORBIN	DIRECTOR OF TRANSFER SERVICES		620100	75,765	
VACANT	ASSISTANT DIRECTOR OF TRANSFER RECRUITMENT		620100	42,656	
JULIANNA MENDENHALL	ASSISTANT DIRECTOR OF TRANSFER ADVISING		620100	39,181	
VACANT	ASSISTANT DIRECTOR OF TRANSPER ADVISING ASSISTANT DIRECTOR OF NEW STUDENT ONBOARDING		620100	42,656	
MALCOLM SMITH	ASSISTANT DIRECTOR OF NEW STUDENT ONBOARDING ASSISTANT DIRECTOR OF UCA ONLINE		620100	42,665	
MISTY MORAN	PROGRAM COORDINATOR		620100	42,005	
WIGTT WORAN	I ROURAW COORDINATUR		020100	283,743	
				203,743	

BRIAN CORBIN MALCOLM SMITH MISTY MORAN	CAREER SERVICE CAREER SERVICE CAREER SERVICE		ACCT CODE 620120 620120 620120	DEPT SALARY 1,200 800 1,200 3,200	TOTAL SALARY
		Total		286,943	
STUDENT FINANCIAL AID					
KIMBERLY STUBBS HEATHER LEDBETTER SARAH HEADLEY VACANT TRAVIS KUNKLE LESLIE KNOX BAILEY VAUGHAN COURTNEY GOODE	DIRECTOR ASSOCIATE DIRECTOR OF FINANCIAL AID ASSISTANT DIRECTOR OF FINANCIAL AID ASSISTANT DIRECTOR OF FINANCIAL AID ASSISTANT DIRECTOR OF FINANCIAL AID ASSISTANT DIRECTOR OF FINANCIAL AID FINANCIAL AID COUNSELOR SCHOLARSHIP COORDINATOR		620100 620100 620100 620100 620100 620100 620100 620100	93,636 62,424 48,232 50,636 46,818 51,649 37,465 37,465	
BRANDON PATTERSON AMBER BRADY KATRINA STOCKMAN LYNETTA MORRIS CHRISTY DADE	FINANCIAL AID COUNSELOR FINANCIAL AID COUNSELOR FINANCIAL AID COUNSELOR - CUSTOMER SERVICE FINANCIAL AID COORDINATOR HE INST PROGRAM COORDINATOR		620100 620100 620100 620100 620100	37,465 37,465 37,465 38,760 38,965	
JASMINE DRIVER SETH COGGIN JAMALYAH HAMPTON ALEX LIEBHABER TIFFANY THORNTON KRISTIN JETTS	FINANCIAL AID COUNSELOR FINANCIAL AID COUNSELOR FINANCIAL AID COUNSELOR FINANCIAL AID COUNSELOR FINANCIAL AID COUNSELOR FINANCIAL AID SPECIALIST		620100 620100 620100 620100 620100 620100	37,465 37,465 37,465 37,465 37,465 37,465 34,509 840,279	
KRISTIN JETTS LYNETTA MORRIS LESLIE KNOX CHRISTY DADE	CAREER SERVICE CAREER SERVICE CAREER SERVICE CAREER SERVICE		620120 620120 620120 620120 	800 800 1,200 1,000 3,800	
		Total		844,079	
HONORS COLLEGE PATRICIA SMITH JOHN BLEW LEAH HORTON LANITA ADDISON	DEAN/ASSOCIATE PROFESSOR ASSOCIATE DIRECTOR ASSOCIATE DEAN/ASSISTANT PROFESSOR ADMINISTRATIVE SPECIALIST II		620100 620100 620100 620100	65,896 44,880 39,795 27,581 178,152	
LANITA ADDISON PATRICIA SMITH LEAH HORTON	CAREER SERVICE DEAN/ASSOCIATE PROFESSOR ASSOCIATE DEAN/ASSISTANT PROFESSOR		620120 610200 610200	1,200 65,896 39,795 105,691	
DONNA BOWMAN ADAM FRANK ELLEN HOSTETTER DOUGLAS CORBITT CYNTHIA LEA	PROFESSOR PROFESSOR ASSOCIATE PROFESSOR LECTURER I LECTURER I		610300 610300 610300 610300 610300	80,726 80,725 63,470 49,265 43,951 318,137	
		Total		603,180	
LEARNING COMMUNITIES LESLEY GRAYBEAL SHIRLEY MORRIS	DIRECTOR OF LEARNING COMMUNITIES/INSTRUCTOR ADMINISTRATIVE SPECIALIST II		620100 620100	63,240 27,581 90,821	
	NON-CLASSIFIED PART TIME		620115	31,500	
		Total		122,321	
DEAN/GRADUATE SCHOOL VACANT RAE MILLER	GRADUATE DEAN/DIRECTOR OF SPONSORED PROGRAMS COMPUTER SUPPORT SPECIALIST		620100 620100	65,000 39,265	130,000

JENNIFER BELL VACANT TAYLOR HORTON VACANT	PROGRAM COORDINATOR STUDENT APPLICATIONS SPECIALIST STUDENT APPLICATIONS SPECIALIST ADMINISTRATIVE SPECIALIST III	ACCT CODE 620100 620100 620100 620100		TOT. SALA
RAE MILLER	CAREER SERVICE	620120	800	
		Total	229,884	
RESEARCH ADMINISTRATION				
VACANT LESLIE GEORGE	GRADUATE DEAN/DIRECTOR OF SPONSORED PROGRAMS PROGRAM COORDINATOR	620100 620100	65,000 35,822 100,822	130,
LESLIE GEORGE	CAREER SERVICE	620120	1,000	
		Total	101,822	
OFFICE OF RESEARCH & SPONSORED PROC	GRAMS			
KIMBERLY ASHLEY-PAULEY	DIRECTOR OF RESEARCH & SPONSORED PROGRAMS	620100	81,600	
DEBORAH DONALD	GRANT ADMINISTRATOR	620100	45,900	
BRIAN LEBLANC JENNIFER DEERING	GRANT ADMINISTRATOR PROPOSAL DEVELOPMENT SPECIALIST	620100 620100	45,900	
JEINNIFER DEEKING	rkorosal bevelorment srectalist	020100	47,286 220,686	
DEBORAH DONALD	CAREER SERVICE	620120	1,000	
KIMBERLY ASHLEY-PAULEY	CAREER SERVICE	620120	1,200 2,200	
		Total	222,886	
		(20100	45.000	
	RESEARCH COMPLIANCE OFFICER	620100	45,900	
	RESEARCH COMPLIANCE OFFICER	620100 Total	45,900 45,900	
LASI MCGHEE				
LASI MCGHEE OUTREACH AND COMMUNITY ENGAGEME				
LASI MCGHEE QUTREACH AND COMMUNITY ENGAGEME SHANEIL EALY KRISTY CARTER	<u>NT- ADMINISTRATION</u> ASSOCIATE VP FOR OUTREACH AND COMMUNITY ENGAGEMENT DIRECTOR OF MARKETING	Total 620100 620100	45,900 117,900 87,233	
LASI MCGHEE OUTREACH AND COMMUNITY ENGAGEME SHANEL EALY KRISTY CARTER BILLE HILL	<u>NT- ADMINISTRATION</u> ASSOCIATE VP FOR OUTREACH AND COMMUNITY ENGAGEMENT DIRECTOR OF MARKETING DIRECTOR OF FINANCE, FACILITIES & SYSTEMS	Total 620100 620100 620100 620100	45,900 117,900 87,233 85,745	
ASI MCGHEE OUTREACH AND COMMUNITY ENGAGEME SHANEIL EALY KRISTY CARTER BILLIE HILL GLEB POLOVTSEV	INT- ADMINISTRATION ASSOCIATE VP FOR OUTREACH AND COMMUNITY ENGAGEMENT DIRECTOR OF MARKETING DIRECTOR OF FINANCE, FACILITIES & SYSTEMS TECHNOLOGY COORDINATOR	Total 620100 620100 620100 620100	45,900 117,900 87,233 85,745 46,779	
LASI MCGHEE <u>OUTREACH AND COMMUNITY ENGAGEME</u> SHANEIL EALY KRISTY CARTER BILLE HILL GLEB POLOVTSEV ALEXIS MCCLAIN SIMS	<u>NT- ADMINISTRATION</u> ASSOCIATE VP FOR OUTREACH AND COMMUNITY ENGAGEMENT DIRECTOR OF MARKETING DIRECTOR OF FINANCE, FACILITIES & SYSTEMS	Total 620100 620100 620100 620100	45,900 117,900 87,233 85,745 46,779 38,081	
LASI MCGHEE OUTREACH AND COMMUNITY ENGAGEME SHANEIL EALY KRISTY CARTER BILLE HILL GLEB POLOVTSEV ALEXIS MCCLAIN SIMS	NT- ADMINISTRATION ASSOCIATE VP FOR OUTREACH AND COMMUNITY ENGAGEMENT DIRECTOR OF MARKETING DIRECTOR OF FINANCE, FACILITIES & SYSTEMS TECHNOLOGY COORDINATOR MARKETING SPECIALIST	Total 620100 620100 620100 620100 620100	45,900 117,900 87,233 85,745 46,779	
OUTREACH AND COMMUNITY ENGAGEME SHANEL EALY KRISTY CARTER BILLIE HILL GLEB POLOVTSEV ALEXIS MCCLAIN SIMS TRACIE SPIVEY SHANEIL EALY	NT- ADMINISTRATION ASSOCIATE VP FOR OUTREACH AND COMMUNITY ENGAGEMENT DIRECTOR OF MARKETING DIRECTOR OF FINANCE, FACILITIES & SYSTEMS TECHNOLOGY COORDINATOR MARKETING SPECIALIST OFFICE MANAGER CAREER SERVICE	Total 620100 620100 620100 620100 620100 620100 620100 620100	45,900 117,900 87,233 85,745 46,779 38,081 33,912 409,650 1,200	
ASI MCGHEE OUTREACH AND COMMUNITY ENGAGEME SHANEL EALY KRISTY CARTER BILLE HILL GLEB POLOVTSEV ALEXIS MCCLAIN SIMS TRACIE SPIVEY SHANEIL EALY GLEB POLOVTSEV	INT- ADMINISTRATION ASSOCIATE VP FOR OUTREACH AND COMMUNITY ENGAGEMENT DIRECTOR OF FINANCE, FACILITIES & SYSTEMS TECHNOLOGY COORDINATOR MARKETING SPECIALIST OFFICE MANAGER CAREER SERVICE CAREER SERVICE	Total 620100 620100 620100 620100 620100 620100 620100 620120 620120	45,900 117,900 87,233 85,745 46,779 38,081 <u>33,912</u> 409,650 1,200 1,000	
LASI MCGHEE OUTREACH AND COMMUNITY ENGAGEME SHANEIL EALY KRISTY CARTER BILLE HILL GLEB POLOVTSEV ALEXIS MCCLAIN SIMS TRACIE SPIVEY SHANEIL EALY GLEB POLOVTSEV KRISTY CARTER	NT- ADMINISTRATION ASSOCIATE VP FOR OUTREACH AND COMMUNITY ENGAGEMENT DIRECTOR OF MARKETING DIRECTOR OF FINANCE, FACILITIES & SYSTEMS TECHNOLOGY COORDINATOR MARKETING SPECIALIST OFFICE MANAGER CAREER SERVICE CAREER SERVICE CAREER SERVICE	Total 620100 620100 620100 620100 620100 620100 620120 620120 620120 620120	45,900 117,900 87,233 85,745 46,779 38,081 <u>33,912</u> 409,650 1,200 1,000 1,000	
ASI MCGHEE OUTREACH AND COMMUNITY ENGAGEME SHANEL EALY KRISTY CARTER BILLIE HILL GLEB POLOVTSEV ALEXIS MCCLAIN SIMS TRACIE SPIVEY SHANEIL EALY GLEB POLOVTSEV KRISTY CARTER BILLE HILL	INT- ADMINISTRATION ASSOCIATE VP FOR OUTREACH AND COMMUNITY ENGAGEMENT DIRECTOR OF FINANCE, FACILITIES & SYSTEMS TECHNOLOGY COORDINATOR MARKETING SPECIALIST OFFICE MANAGER CAREER SERVICE CAREER SERVICE	Total 620100 620100 620100 620100 620100 620100 620100 620120 620120	45,900 117,900 87,233 85,745 46,779 38,081 <u>33,912</u> 409,650 1,200 1,000	
OUTREACH AND COMMUNITY ENGAGEME SHANEL EALY KRISTY CARTER BILLIE HILL GLEB POLOVTSEV ALEXIS MCCLAIN SIMS TRACIE SPIVEY SHANEIL EALY GLEB POLOVTSEV KRISTY CARTER BILLIE HILL	NT- ADMINISTRATION ASSOCIATE VP FOR OUTREACH AND COMMUNITY ENGAGEMENT DIRECTOR OF FINANCE, FACILITIES & SYSTEMS TECHNOLOGY COORDINATOR MARKETING SPECIALIST OFFICE MANAGER CAREER SERVICE CAREER SERVICE CAREER SERVICE CAREER SERVICE	Total 620100 620100 620100 620100 620100 620100 620120 620120 620120 620120 620120	45,900 117,900 87,233 85,745 46,779 38,081 33,912 409,650 1,200 1,000 1,000 1,500	
ASI MCGHEE OUTREACH AND COMMUNITY ENGAGEME SHANEL EALY KRISTY CARTER BILLIE HILL GLEB POLOVTSEV ALEXIS MCCLAIN SIMS TRACIE SPIVEY SHANEIL EALY GLEB POLOVTSEV KRISTY CARTER BILLE HILL	NT- ADMINISTRATION ASSOCIATE VP FOR OUTREACH AND COMMUNITY ENGAGEMENT DIRECTOR OF FINANCE, FACILITIES & SYSTEMS TECHNOLOGY COORDINATOR MARKETING SPECIALIST OFFICE MANAGER CAREER SERVICE CAREER SERVICE CAREER SERVICE CAREER SERVICE	Total 620100 620100 620100 620100 620100 620100 620120 620120 620120 620120 620120	45,900 117,900 87,233 85,745 46,779 38,081 <u>33,912</u> 409,650 1,200 1,000 1,000 1,000 800	
ASI MCGHEE OUTREACH AND COMMUNITY ENGAGEME SHANEIL EALY KRISTY CARTER BILLIE HILL GLEB POLOVTSEV ALEXIS MCCLAIN SIMS TRACIE SPIVEY SHANEIL EALY GLEB POLOVTSEV KRISTY CARTER BILLIE HILL TRACIE SPIVEY AVIATION ACADEMY	NT- ADMINISTRATION ASSOCIATE VP FOR OUTREACH AND COMMUNITY ENGAGEMENT DIRECTOR OF FINANCE, FACILITIES & SYSTEMS TECHNOLOGY COORDINATOR MARKETING SPECIALIST OFFICE MANAGER CAREER SERVICE CAREER SERVICE CAREER SERVICE CAREER SERVICE CAREER SERVICE CAREER SERVICE CAREER SERVICE	Total 620100 620100 620100 620100 620100 620100 620100 620120 </td <td>45,900 117,900 87,233 85,745 46,779 38,081 33,912 409,650 1,200 1,000 1,000 1,500 <u>800</u> 5,500 415,150</td> <td></td>	45,900 117,900 87,233 85,745 46,779 38,081 33,912 409,650 1,200 1,000 1,000 1,500 <u>800</u> 5,500 415,150	
ASI MCGHEE OUTREACH AND COMMUNITY ENGAGEME SHANELL EALY KRISTY CARTER BILLIE HILL GLEB POLOVTSEV ALEXIS MCCLAIN SIMS TRACIE SPIVEY SHANEIL EALY GLEB POLOVTSEV KRISTY CARTER BILLIE HILL TRACIE SPIVEY AVIATION ACADEMY	NT- ADMINISTRATION ASSOCIATE VP FOR OUTREACH AND COMMUNITY ENGAGEMENT DIRECTOR OF FINANCE, FACILITIES & SYSTEMS TECHNOLOGY COORDINATOR MARKETING SPECIALIST OFFICE MANAGER CAREER SERVICE CAREER SERVICE CAREER SERVICE CAREER SERVICE	Total 620100 620100 620100 620100 620100 620100 620120 620120 620120 620120 620120	45,900 117,900 87,233 85,745 46,779 38,081 33,912 409,650 1,200 1,000 1,000 1,500 <u>800</u> 5,500 415,150	183
RESEARCH COMPLIANCE LASI MCGHEE OUTREACH AND COMMUNITY ENGAGEME SHANELI EALY KRISTY CARTER BILLIE HILL GLEB POLOVTSEV ALEXIS MCCLAIN SIMS TRACIE SPIVEY SHANELI EALY GLEB POLOVTSEV KRISTY CARTER BILLIE HILL TRACIE SPIVEY AVIATION ACADEMY BRADLEY TEAGUE BRADLEY TEAGUE	NT- ADMINISTRATION ASSOCIATE VP FOR OUTREACH AND COMMUNITY ENGAGEMENT DIRECTOR OF FINANCE, FACILITIES & SYSTEMS TECHNOLOGY COORDINATOR MARKETING SPECIALIST OFFICE MANAGER CAREER SERVICE CAREER SERVICE CAREER SERVICE CAREER SERVICE CAREER SERVICE CAREER SERVICE CAREER SERVICE	Total 620100 620100 620100 620100 620100 620100 620100 620120 </td <td>45,900 117,900 87,233 85,745 46,779 38,081 33,912 409,650 1,200 1,000 1,000 1,500 <u>800</u> 5,500 415,150</td> <td>183</td>	45,900 117,900 87,233 85,745 46,779 38,081 33,912 409,650 1,200 1,000 1,000 1,500 <u>800</u> 5,500 415,150	183

		ACCT CODE	DEPT SALARY
OUTREACH AND COMMUNITY ENGAGEMEN	VT- CAMPS AND	CODE	SALARI
CONFERENCES			
MELANIE STRAW	DIRECTOR OF CONFERENCE SERVICES	620100	50,119
CYNTHIA BALLARD	LEAD EVENT COORDINATOR	620100	32,918
TAYLOR SONE	CAMP/EVENT COORDINATOR	620100	32,607
RILEY BALLENTINE	EVENT COORDINATOR	620100	27,581
			143,225
MELANIE STRAW	CAREER SERVICE	620120	1,000
		Total	144,225
OUTREACH AND COMMUNITY ENGAGEMEN	AT- NON-CREDIT		
REUEL SHEPHERD	DIRECTOR OF PROGRAMS & SERVICES/WORKFORCE COORDINATOR	620100	50,250
ALLI BONNEMA	COORDINATOR FOR PROGRAMS & SERVICES	620100	27,581
PAULA MYERS	COORDINATOR OF NON-CREDIT PROGRAMS	620100	27,900
			105,731
PAULA MYERS	CAREER SERVICE	620120	800
	NON-CLASSIFIED PART-TIME	620115	955
		Total	107,486
CENTER FOR GLOBAL LEARNING & ENGAG	FMFNT		
PHILLIP BAILEY	ASSOCIATE VP FOR GLOBAL LEARNING & ENGAGEMENT	620100	128.082
ASHLEY PETTINGILL	DIRECTOR	620100	69,870
ALEXANDRA NIEVES	EDUCATION ABROAD DIRECTOR	620100	52,020
PAMELA WOODARD GEORGE	INTERNATIONAL STUDENT & SCHOLAR SERVICES PROJECT MANAGER	620100	46,920
HAYDYN HUNDALL	EDUCATION ABROAD ADVISOR	620100	36,720
JINGJING LI	INTERNATIONAL RECRUITMENT SPECIALIST	620100	45,900
MATTHEW SMITH	INTERNATIONAL ADMISSIONS COUNSELOR/RECRUITER	620100	40,274
MICHELLE WYNN	PROGAM COORDINATOR	620100	33,660
SARAH HABTERMARIAM	INTERNATIONAL STUDENT & SCHOLAR SERVICES COORDINATOR	620100	39,780
		020100	493,226
ASHLEY PETTINGILL	CAREER SERVICE	620120	1,200
PAMELA WOODARD GEORGE	CAREER SERVICE	620120	1,000
MATTHEW SMITH	CAREER SERVICE	620120	800
MICHELLE WYNN	CAREER SERVICE	620120	800
		020120	3,800
		Total	497,026

VP FINANCE & ADMINISTRATION		ACCT CODE	DEPT SALARY	TOTAL SALARY
TERRI CANINO	VP FINANCE & ADMINISTRATION	620100	202,878	
TERRI CANINO	CAREER SERVICE	620120	1,500	
		Total	204,378	
ASSOCIATE VP FINANCE & ADMINISTRATION				
ALLEN STANLEY	ASSOCIATE VP FOR FINANCE	620100	147,900	
MICHAEL SMITH	FINANCE TECHNICAL SUPPORT SPECIALIST	620100	69,668	
MELISSA PEARSON	CONSTRUCTION COORDINATOR	620100	<u>51,000</u> 268,568	
MICHAEL SMITH	CAREER SERVICE	620120	1,500	
MELISSA PEARSON	CAREER SERVICE	620120	800 2,300	
		Total	270,868	
PHYSICAL PLANT ADMINISTRATION		(2010)	104.040	120.050
KEVIN CARTER NELSON LANDERS	ASSOCIATE VP FOR FACILITIES ASSISTANT DIRECTOR OF FACILITIES	620100 620100	104,040 85,833	130,050
GEORGE ANDERSON	DIRECTOR OF ENERGY MANAGEMENT SERVICES	620100	85,833	
DANIELLE BARRON	DIRECTOR OF PLANNING, DESIGN & CONSTRUCTION	620100	85,833	
JON DAVIS	GROUNDS & MANAGER	620100	56,100	
BRENDA GRAFF	TIMEKEEPING SUPERVISOR	620100	41,616	
BRANDI LYNCH	FISCAL SUPPORT ANALYST	620100	41,616	
DANNY KENDRICK DARRELL WALSH	CONSTRUCTION COORDINATOR SENIOR ASSISTANT ATHLETIC DIRECTOR	620100 620100	46,818 38,266	76,533
IRACEY HUDSON	ADMINISTRATIVE SPECIALIST III	620100	30,198	/0,333
DONNA MURPHY	ADMINISTRATIVE SPECIALIST III	620100	41,616	
JENNY CHAMBLISS	ADMINISTRATIVE SPECIALIST II	620100	29,495	
JONATHAN WHITWORTH	ADMINISTRATIVE SPECIALIST III	620100	27,581 714,845	
KEVIN CARTER	CAREER SERVICE	620120	640	800
NELSON LANDERS	CAREER SERVICE	620120	1,000	800
JON DAVIS	CAREER SERVICE	620120	800	
BRENDA GRAFF	CAREER SERVICE	620120	1,500	
BRANDI LYNCH	CAREER SERVICE	620120	1,200	
DANNY KENDRICK	CAREER SERVICE	620120	800	
DARRELL WALSH	CAREER SERVICE	620120	750	1,500
DONNA MURPHY	CAREER SERVICE	620120	1,500 8,190	
		Total	723,035	
<u>ENVIRONMENTAL HEALTH & SAFETY</u> THOMAS KAUFMAN	FIRE EXTINGUISHER INSPECTOR/MAINTENANCE ASSISTANT	620100	27,581	
THOMAS KAUFMAN	CAREER SERVICE	620100	1,200	
THOMAS KAUFMAN	CAREER SERVICE	620120	28,781	
BUILDING MAINTENANCE		1 otai	28,/81	
TERRY PHILLIPS	DATABASE ADMINISTRATOR	620100	52,020	
LESLIE GROOMS	CAMPUS UTILITIES MANAGER	620100	49,419	
TRAVIS HENSLEY	EHS AND ACCESS CONTROL MANAGER	620100	52,020	
CORY CLINE	HVAC CONTROLS COORDINATOR ENERGY	620100	56,100	
LANDON MORRIS	LOCK SMITH	620100	41,616	
DAVID MATTHEWS JOSHUA WHITLEY	HVAC SHOP SUPERVISOR SKILLED TRADES FOREMAN	620100 620100	54,101 54,101	
MARK MIZE	CONSTRUCTION/MAINTENANCE COORDINATOR	620100	47,157	
JEREMY LANDRETH	CONSTRUCTION/MAINTENANCE COORDINATION	620100	46,818	
JOHN KEPKE	CARPENTRY SHOP SUPERVISOR	620100	41,616	
JAMES LEWIS	PLUMBING FOREMAN	620100	54,101	
JEREMY DAVIS	SKILLED TRADES SUPERVISOR	620100	46,818	
MICHAEL THOMPSON	LOCK SHOP SUPERVISOR	620100	46,818	
VACANT	HVAC CONTROLS SPECIALIST	620100	51,000	

VP FINANCE & ADMINISTRATION

VP FINANCE & ADMINISTRATION	VACANT ROBBIE HEFFINGTON MICHAEL JOHNSON JOHNNY ZAPPA ABIGAIL GOLDEN RICKY COMBS RYAN FRASER JAMES SPICKARD TIM INGRAM CHRIS FARRIS MICKEY MCCHRISTIAN VACANT CARL CHRISTOPHER VACANT DANIEL DAY ADRIAN ROCKFORD NEAL MAHATHAY JOE ACKERSON GARY CROSS JOSH FREEMAN	HVAC SPECIALIST HVAC SPECIALIST HVAC SPECIALIST HVAC SPECIALIST SKILLED TRADESMAN/LOCKSMITH SKILLED TRADESMAN SKILLED TRADESMAN PAINT SHOP FOREMAN SKILLED TRADESMAN SKILLED TRADESMAN SKILLED TRADESMAN FACILITIES CARPENTER SKILLED TRADESMAN SKILLED TRADESMAN SKILLED TRADESMAN SKILLED TRADESMAN SKILLED TRADESMAN SKILLED TRADESMAN SKILLED TRADESMAN SKILLED TRADESMAN LOCKSMITH CONTROLS ELECTRICIAN	ACCT CODE 620100	DEPT TOTAL SALARY 11,250 45,000 46,818 46,818 46,818 33,293 33,293 33,293 23,409 46,818 36,414 41,616 46,818 35,700 34,272 36,414 31,000 29,651 27,581 28,560 11,475 45,900 10,200 40,800 45,900 10,200
	LESLIE GROOMS RICKY COMBS TRAVIS HENSLEY MARK MIZE JEREMY LANDRETH JAMES LEWIS MICHAEL THOMPSON CORY CLINE RYAN FRASER TIM INGRAM JOHNATHAN ATKINSON JEREMY DAVIS JOE ACKERSON GARY CROSS	CAREER SERVICE CAREER SERVICE	620120 620120 620120 620120 620120 620120 620120 620120 620120 620120 620120 620120 620120 620120 620120 620120	1,351,005 1,500 1,000 800 1,000 1,200 1,3,600 1,3,600 1,3,600 1,3,605 1,3,605 1,3,605 1,3,605 1,3,605 1,3,605 1,3,605 1,3,605 1,3,605 1,3,605 1,3,605 1,3,605 1,3,605 1,3,605 1,3,605 1,3,605 1,3,605 1,3,605 1,3,605 1,3,655 1,3,555 1
	CUSTODIAL CARE		10(3)	1,304,005
	BASE SALARY DOES NOT INCLUDE SHIFT LORI FORTE MARY FRISBY JENNIFER DAY ALICE BARNES LINA O'CONNELL JESSICA ZIMMEREBNER VACANT GARY SIEG GLEN HAMILTON JUANA RODRIGUEZ JOSEFINA LUCERO JASON STEELE SHANTEL CARTER CYNTHIA PUNINGTON VACANT ASHLEY STOKES THOMAS MCDANIEL TAVIAN CRANFORD BOBBY BRADFORD JENNIFER OLSON DANIELLE BATES RUSSELL BARBER CYNTHIA RAMOS JACOB KAUFMAN VACANT VACANT VACANT VACANT VACANT	SKILLED TRADES HELPER HOUSEKEEPING SUPERVISOR MAINTENANCE SUPERVISOR COORDINATOR OF HOUSEKEEPING INSTITUTIONAL SERVICES SUPERVISOR INSTITUTIONAL SERVICES SUPERVISOR MAINTENANCE ASSISTANT INSTITUTIONAL SERVICES ASSISTANT	620100 62010000000000	$\begin{array}{cccc} 27,581 \\ 22,950 \\ 35,700 \\ 35,700 \\ 32,114 \\ 27,581 \\ 27$

VP FINANCE & ADMINISTRATION	CHRISTIAN SINGLEY CHAMENA SIEG WALTER SULLIVAN VACANT LISA TAYLOR SARAH HENSLEY LISA BARKER ELIZABETH RYAN VACANT DOUGLAS PUTTOCK STACIE RENTERIA DALTON TUCKER TONYA KAUFMAN DONNA HERRING GEORGE JENKINS JOSHUA PERRY	INSTITUTIONAL SERVICES ASSISTANT INSTITUTIONAL SERVICES ASSISTANT	ACCT CODE 620100 620100 620100 620100 620100 620100 620100 620100 620100 620100 620100 620100 620100 620100 620100 620100 620100	DEPT TOTAL SALARY SALARY 27,581 SALARY 27,581 27,581
	LORI FORTE MARY FRISBY ALICE BARNES LINA O'CONNELL JESSICA ZIMMEREBNER JENNIFER DAY GARY SIEG GLEN HAMILTON JUANA RODRIGUEZ JOSEFINA LUCERO JASON STEELE CYNTHIA PENNINGTON THOMAS MCDANIEL JENNIFER OLSON RUSSELL BARBER CHAMENA SIEG WALTER SULLIVAN LISA TAYLOR LISA BARKER DOUGLAS PUTTOCK TONYA KAUFMAN DONNA HERRING GEORGE JENKINS JOSHUA PERRY	CAREER SERVICE CAREER SERVICE	620120 620120	$\begin{array}{ccccc} 1,500 & & 1,500 \\ 600 & 1,200 \\ 1,000 & & & & & & \\ 800 & & & & & & \\ 800 & & & & & & & \\ 800 & & & & & & & \\ 800 & & & & & & & \\ 800 & & & & & & & \\ 1,200 & & & & & & & \\ 1,200 & & & & & & & \\ 800 & & & & & & & \\ 1,500 & & & & & & & \\ 1,500 & & & & & & & \\ 1,500 & & & & & & & \\ 1,200 & & & & & & & \\ 800 & & & & & & & \\ 1,200 & & & & & & & \\ 800 & & & & & & & \\ 1,200 & & & & & & & \\ 800 & & & & & & & \\ 1,200 & & & & & & \\ 800 & & & & & & \\ 800 & & & & & & \\ 800 & & & & & & \\ \hline \hline \end{array}$
		SHIFT DIFFERENTIAL	620122 Total	32,420 1,295,337
	GROUNDS MAINTENANCE JACOB SNUGGS VACANT PAMELA DOUGHERTY THOMAS MELROSE KAY MCFALL VACANT JERROD KIMBRELL JESS SCHNELL WARREN GRAY JEFFERY DAWES KEITH WAGONER LUKE HALL VACANT KYLE BOWKER VACANT KYLE BOWKER VACANT TYLER SCALISE JACCOB MORRIS KAMREN HELMSTETLER JAMES LARSON ROBERT CONNER FLOYD REID	ATHLETIC FIELDS & FACILITIES MANAGER SKILLED TRADES HELPER GROUNDS SUPERVISOR LANDSCAPE SPECIALIST LANDSCAPE SPECIALIST HEAVY EQUIPMENT OPERATOR GROUNDS EQUIPMENT OPERATOR MAINTENANCE ASSISTANT MAINTENANCE ASSISTANT	620100 62010000000000	$\begin{array}{c} 45,574\\ 27,040\\ 31,032\\ 45,900\\ 29,078\\ 28,970\\ 34,680\\ 31,012\\ 27,790\\ 27,790\\ 27,790\\ 30,801\\ 30,600\\ 27,245\\ 27,245\\ 30,404\\ 27,040\\ 27,581\\ 30,569\\ 27,581\\ 30,569\\ 27,581\\ 30,569\\ 27,581\\ 30,569\\ 27,581\\ \end{array}$

			ACCI	DEPT TOTAL
			CODI	
VP FINANCE &	AUSTIN RIMMER	MAINTENANCE ASSISTANT	62010	
ADMINISTRATION	DYLAN HULL	MAINTENANCE ASSISTANT	62010	
	DILLON DOEBLER	MAINTENANCE ASSISTANT	62010	
				771,830
	1.000 mmic.00			
	JACOB SNUGGS	CAREER SERVICE CAREER SERVICE	62012	
	THOMAS MELROSE JERROD KIMBRELL	CAREER SERVICE CAREER SERVICE	620120 620120	
	PAMELA DOUGHERTY	CAREER SERVICE CAREER SERVICE	620120	
	KAY MCFALL	CAREER SERVICE	620120	
	LUKE HALL	CAREER SERVICE	620120	
	JAMES LARSON	CAREER SERVICE	620120	
				6,900
			T ()	770 720
			Total	778,730
	MOTOR POOL			
	MICHAEL MURPHY	MOTOR POOL SUPERVISOR	62010	52,020
	KYLE RAYBOULD	SKILLED TRADESMAN	62010	
	FONDA RATLIFF	EQUIPMENT MECHANIC	62010	
				121,074
	MICHAEL MURPHY	CAREER SERVICE	620120	
	FONDA RATLIFF	CAREER SERVICE	62012	
				2,700
			Total	123,774
				,
	MOVING			
	CALE EMMETT	MOVING & EVENTS MANAGER	62010	
	VACANT	MAINTENANCE COORDINATOR	62010	
	JOSEPH ROMIG	MAINTENANCE SPECIALIST	62010	
	DEVIN HOOPER GREENFIELD	MAINTENANCE & MOVING SPEACIALIST	62010	
				148,294
			Total	148,294
			Total	146,294
	<u>PBX</u>			
	JAIME GEISLER	ADMINISTRATIVE SPECIALIST II	62010	27,581
			Total	27,581
	SHUTTLE BUS ONTEE ROBINSON	TRANSPORTATION MANAGER	62010	51,000
	SYLVIA WARD	INSTITUTIONAL BUS DRIVER	62010	
	VACANT	SHUTTLE BUS DRIVER	62010	
	CHRISTOPHER SEEFELD	SHUTTLE BUS DRIVER	62010	
	NICK SARTAIN	SHUTTLE BUS DRIVER	62010	
	VACANT	SHUTTLE BUS DRIVER	62010	
	VACANT	INSTITUTIONAL BUS DRIVER	62010	
	PHIL WILSON	INSTITUTIONAL BUS DRIVER	62010	
	VACANT	INSTITUTIONAL BUS DRIVER	62010	45,900
				344,924
	PHIL WILSON	CAREER SERVICE	620120	
	ONTEE ROBINSON	CAREER SERVICE	620120	2,300
				2,500
			Total	347,224
				-
	WAREHOUSE			
	JASON DAVIS	CAMPUS MAINTENANCE SUPERVISOR	62010	
	SUMMER HENSLEY	INVENTORY CONTROL MANAGER	62010	
	DAVID GRAHAM	WAREHOUSE SPECIALIST	62010	
	GARY BROYLES	WAREHOUSE WORKER	62010	
				134,453
	JASON DAVIS	CAREER SERVICE	620120	800
	JABON DAVID	C. MELK DEKVICE	020124	
			T-4-1	125 252

Total 135,253

VP FINANCE & Administration	BUDGET OFFICE LINDA LENTZ KASSIDY RANKIN ALYSSA LITTON VACANT	DIRECTOR BUDGET PROGRAM COORDINATOR BUDGET PROGRAM COORDINATOR BUDGET PROGRAM COORDINATOR		ACCT CODE 620100 620100 620100 620100	DEPT SALARY 98,838 45,900 45,900 45,900	TOTAL SALARY
	LINDA LENTZ	CAREER SERVICE		620120	236,538 1,200	
			Total		237,738	
	CONTINGENCY RESERVE	CONTINGENCY RESERVE		610300	248,682	
		CONTINGENCY RESERVE		620100	256,639	
		CONTINGENCY RESERVE		620150	166,667	
			Total		671,988	
	CONTINGENCY RESERVE	CONTINGENCY RESERVE		610300	11,207	
		CONTINGENCY RESERVE		620100	9,577	
		CONTINGENCY RESERVE		620150	284,776	
			Total		305,560	
	CONTINGENCY RESERVE	CONTINUENCY REPORT		(20100	14.200	
		CONTINGENCY RESERVE	Total	620100	14,360 14,360	
	GRANTS & CONTRACTS ACCOUNTING ELIZABETH WHITE KATHRYN SAUNDERS JESSICA MORGAN RAECHEL ELLIFF	DIRECTOR FOR POST-AWARD POST AWARD GRANT ADMINISTRATOR POST AWARD GRANT ADMINISTRATOR POST AWARD GRANT ADMINISTRATOR		620100 620100 620100 620100	61,200 45,900 45,900 45,900 198,900	
	ELIZABETH WHITE KATHRYN SAUNDERS	CAREER SERVICE CAREER SERVICE		620120 620120	800 800 1,600	
			Total		200,500	
	COMPLIANCE OFFICE FOR FINANCE & ADMINISTRATION JENNIFER NEWTON ASHLEY BENNETT	DIRECTOR OF COMPLIANCE FOR FINANCE & ADMINISTRATION COMPLIANCE COORDINATOR		620100 620100	72,828 31,472 104,300	57,221
	JENNIFER NEWTON	CAREER SERVICE		620120	800	
			Total		105,100	
	FINANCIAL ACCOUNTING SHAKARIE MURPHY TAMMY COOK DEMETRICE WOODS CHRISTINA STANFORD ADRIAN JUAREZ CASTELLANOS JONATHAN WYNN DIANA VAN ALLEN VACANT CRYSTAL KNIGHTS KIMBERLY GREENE JORDAN ESTELL	CONTROLLER ASSOCIATE CONTROLLER PROJECT/PROGRAM COORDINATOR PROJECT COORDINATOR FISCAL SUPPORT ANALYST FISCAL SUPPORT ANALYST FISCAL SUPPORT ANALYST FISCAL SUPPORT ANALYST FISCAL SUPPORT ANALYST ACCOUNTANT I ACCOUNTANT I		620100 620100 620100 620100 620100 620100 620100 620100 620100 620100	98,838 83,232 52,020 51,000 34,333 16,830 34,333 33,000 34,333 45,900 45,900 529,719	33,660

SHAKARIE MURPHY	CAREER SERVICE		ACCT CODE 620120	DEPT SALARY 1,500	TOTAL SALARY
		Total		531,219	
INVENTORY JONATHAN WYNN CONSTANCE WHITE	FISCAL SUPPORT ANALYST INVENTORY CONTROL COORDINATOR		620100 620100	8,415 23,305 31,720	33,660 41,616
CONSTANCE WHITE	CAREER SERVICE		620120	448	800
		Total		32,168	
PROCUREMENT & TRAVEL SERVICES CASSANDRA MCCUIEN-SMITH MEGHAN COWAN PAM GIBLET ALEXANDER BROWN TAYLER LOVELACE THALE AUCLAIR DARYL BABB AUDRA EMERSON DENISE FOWLER	DIRECTOR ASSISTANT DIRECTOR CONSTRUCTION & CONTRACT MANAGER TRAVEL & CARD SERVICES SUPERVISOR TRAVEL FISCAL SUPPORT ANALYST TRAVEL FISCAL SUPPORT ANALYST BUYER BUYER ADMINISTRATIVE SPECIALIST III		620100 620100 620100 620100 620100 620100 620100 620100 620100	98,838 62,424 60,343 46,818 17,167 33,660 41,616 41,616 <u>33,293</u> 435,775	33,660
CASSANDRA MCCUIEN-SMITH DENISE FOWLER MEGHAN COWAN PAM GIBLET	CAREER SERVICE CAREER SERVICE CAREER SERVICE CAREER SERVICE		620120 620120 620120 620120	1,500 1,200 800 800 4,300	
		Total		440,075	
STUDENT ACCOUNTS SANDRA OTT ALEX WILLIAMS LINDI DOYLE EUGENIA HADDICK CARIE MOSLEY AUDREKA PETEN LANIE THORNTON CHERISH BONO	DIRECTOR ASSISTANT DIRECTOR OF STUDENT ACCOUNTS THIRD PARTY COORDINATOR FISCAL SUPPORT ANALYST FISCAL SUPPORT ANALYST/HEAD CASHIER PROJECT SPECIALIST-HOUSING/STUDENT ACCOUNTS CASHIER CASHIER		620100 620100 620100 620100 620100 620100 620100 620100	79,383 48,899 34,333 37,909 34,333 26,077 27,581 27,581 316,096	52,153
SANDRA OTT EUGENIA HADDICK AUDREKA PETEN	CAREER SERVICE CAREER SERVICE CAREER SERVICE		620120 620120 620120	1,000 1,000 <u>400</u> 2,400	800
		Total		318,496	
BOOKSTORE ASHLEY BENNETT	PROJECT ADMINISTRATOR		620100	12,874	57,221
	CONTINGENCY RESERVE		620150	28,192	
		Total		41,066	
GENERAL HOUSING MAINTENANCE KEVIN CARTER LEWIS COLLINS PHILLIP GEORGE MARY FRISBY ALICE BARNES MARK CLEMENTS VACANT WILLIAM THOMPSON RONALD MCFARLAND VACANT	ASSOCIATE VP FOR FACILITIES ASSISTANT DIRECTOR FOR HOUSING FACILITIES ASSOCIATE DIRECTOR HOUSING AND MAINTENANCE CUSTODIAL SERVICES MANAGER CUSTODIAL SUPERVISOR SKILLED TRADESMAN/LOCKSMITH HVAC SPECIALIST SKILLED TRADESMAN SKILLED TRADESMAN SKILLED TRADESMAN SKILLED TRADESMAN		620100 620100 620100 620100 620100 620100 620100 620100 620100 620100	26,010 49,939 61,200 22,950 41,616 33,750 31,212 36,601 29,836	130,050 45,900 35,700 45,000

VP FINANCE & ADMINISTRATION

				ACCT	DEPT	TOTAL
				CODE	SALARY	SALARY
VP FINANCE &	HEATHER LAPINE	SKILLED TRADESMAN		620100	30,484	
ADMINISTRATION	STANLEY WIEDOWER	SKILLED TRADESMAN		620100	34,134	
	JOE ACKERSON	SKILLED TRADESMAN		620100	34,425	45,900
	ROBERT FULMER	SKILLED TRADESMAN/LOCKSMITH		620100	41,616	
	GARY CROSS	SKILLED TRADESMAN		620100	30,600	40,800
	RYAN FRASER	SKILLED TRADESMAN		620100	23,409	46,818
	JOSEPH WILEY	SKILLED TRADESMEN PLUMBER		620100	45,900	
	ELISEO BARRIOS	SKILLED TRADES FOREMAN		620100	46,818	
	DON MOHR	SKILLED TRADES HELPER		620100	27,581	
	DON MOHR	SKILLED TRADES SUPERVISOR HVAC		620100	47,858	
	ZACHARY MCKENNEY	INSTITUTIONAL SERVICES ASSISTANT		620100	27,581	
	MARIA VELASCO	INSTITUTIONAL SERVICES ASSISTANT		620100	27,581	
	DANIEL RYAN	INSTITUTIONAL SERVICES ASSISTANT		620100	27,581	
	ANDREA WITCHER	INSTITUTIONAL SERVICES ASSISTANT		620100	27,581	
	JOHN WITCHER	INSTITUTIONAL SERVICES ASSISTANT		620100	27,581	
	TAMMY STARR	INSTITUTIONAL SERVICES ASSISTANT		620100	27,581	
	NICOLAS HOLLOWELL	INSTITUTIONAL SERVICES ASSISTANT		620100	27,581	
	BERTHA ACOSTA OROZCO MISTY DOUGHERTY	INSTITUTIONAL SERVICES ASSISTANT		620100 620100	27,581 27,581	
	MISTY DOUGHERTY STANLEY TALLEY	INSTITUTIONAL SERVICES ASSISTANT INSTITUTIONAL SERVICES ASSISTANT		620100	27,581	
	AMANDA ACKERSON	INSTITUTIONAL SERVICES ASSISTANT INSTITUTIONAL SERVICES ASSISTANT		620100	27,581	
	LISA MOSES	INSTITUTIONAL SERVICES ASSISTANT INSTITUTIONAL SERVICES ASSISTANT			27,581	
	NICHOLAS ROGERS	INSTITUTIONAL SERVICES ASSISTANT INSTITUTIONAL SERVICES ASSISTANT		620100 620100	27,581	
	ANGELA STRAIN	INSTITUTIONAL SERVICES ASSISTANT INSTITUTIONAL SERVICES ASSISTANT		620100	28,030	
	JODY BROCK	INSTITUTIONAL SERVICES ASSISTANT INSTITUTIONAL SERVICES SUPERVISOR		620100	27,581	
	TWILA RUSSELL	ADMINISTRATIVE SPECIALIST III		620100	28,131	
	JON BLACK	INVENTORY CONTROL MANAGER		620100	28,151	
	JON BEACK	INVENTORT CONTROL MANAGER		020100	1,184,239	
					1,104,233	
	KEVIN CARTER	CAREER SERVICE		620120	160	800
	MARK CLEMENTS	CAREER SERVICE		620120	1,200	800
	PHILLIP GEORGE	CAREER SERVICE		620120	800	
	MARY FRISBY	CAREER SERVICE		620120	750	1,500
	ALICE BARNES	CAREER SERVICE		620120	600	1,200
	JOE ACKERSON	CAREER SERVICE		620120	600	800
	ROBERT FULMER	CAREER SERVICE		620120	1,500	000
	GARY CROSS	CAREER SERVICE		620120	600	800
	ELISEO BARRIOS	CAREER SERVICE		620120	800	
	LEWIS COLLINS	CAREER SERVICE		620120	1,200	
	RYAN FRASER	CAREER SERVICE		620120	600	1,200
	NATHAN SWAFFAR	CAREER SERVICE		620120	1,000	-,
	MARIA VELASCO	CAREER SERVICE		620120	800	
	BERTHA ACOSTA OROZCO	CAREER SERVICE		620120	800	
	STANLEY TALLEY	CAREER SERVICE		620120	1,000	
	ANGELA STRAIN	CAREER SERVICE		620120	1,200	
	JODY BROCK	CAREER SERVICE		620120	1,000	
	TWILA RUSSELL	CAREER SERVICE		620120	1,000	
	JON BLACK	CAREER SERVICE		620120	800	
					16,410	
			Total		1,200,649	
	FOOD SERVICE CAFETERIA					
	ASHLEY BENNETT	PROJECT ADMINISTRATOR		620100	12,875	57,221
	FOOD SERVICE CAFETERIA	FISCAL SUPPORT ANALYST		620100	1,683	33,660
	CONSTANCE WHITE	INVENTORY CONTROL COORDINATOR		620100	3,745	41,616
					18,303	
	CONSTANCE WHITE	CAREER SERVICE		620120	72	800
		CONTINGENCY RESERVE		(20150	100	
		CONTINGENCY RESERVE		620150	408	
			Total		18,783	
			rotai		18,/83	
	COLLEGE SQUARE RETIREMENT CENTER					
	JAMI RICHARDSON	EXECUTIVE DIRECTOR		620100	98,838	
	KEVIN STOWE	ASSISTANT DIRECTOR		620100	58,366	
	CHANNING TAYLOR	ADMINISTRATIVE SPECIALIST III		620100	36,067	
	TONYA KEITH	DIRECTOR OF ACTIVITIES		620100	36,414	
	TERESA LEE	COORDINATOR OF HOUSEKEEPING		620100	31,616	
	DELORES WOODY	RESIDENTIAL CARE ASSISTANT		620100	27,581	
					27,501	

VP FINANCE & ADMINISTRATION	JENNIFER STAGGS VACANT LUZ NEWMAN VACANT DARRYL ENNIS	RESIDENTIAL CARE ASSISTANT RESIDENTIAL CARE ASSISTANT RESIDENTIAL CARE ASSISTANT SKILLED TRADES HELPER SKILLED TRADES SUPERVISOR	ACCT CODE 620100 620100 620100 620100 620100	DEPT TOTAL SALARY SALARY 27,581 27,040 27,581 27,040 27,581 27,040 421,223 441,405
	KEVIN STOWE JAMI RICHARDSON TONYA KEITH DELORES WOODY LUZ NEWMAN DARRYL ENNIS	CAREER SERVICE CAREER SERVICE CAREER SERVICE CAREER SERVICE CAREER SERVICE CAREER SERVICE	620120 620120 620120 620120 620120 620120	1,200 1,200 1,200 800 1,000 <u>1,000</u> 6,400
		CONTINGENCY RESERVE	620150 Total	228,030 675,835
			DIVISION TOTAL	10,241,397

DIVISION OF STUDENT AFFAIRS		ACCT CODE	DEPT SALARY	TOTAL SALARY
ROBIN WILLIAMSON JOHN FINCHER WENDY HOLBROOK TRACY MCGARRITY	VP FOR STUDENT AFFAIRS ASSISTANT VP OF DIVISION STRATEGY & ASSESSMENT ASSISTANT VP FOR ENGAGEMENT, LEADERSHIP & SERVICE OFFICE MANAGER	620100 620100 620100 620100		93,840
JOHN FINCHER WENDY HOLBROOK TRACY MCGARRITY	CAREER SERVICE CAREER SERVICE CAREER SERVICE	620120 620120 620120	1,500	1,000
		Total	363,805	
INSTITUTIONAL DIVERSITY AND INCLUSION ANGELA WEBSTER ELIZABETH GAYFIELD	ASSOCIATE VP FOR INSTITUTIONAL DIVERSITY/ASSOCIATE PROFESSOR OFFICE MANAGER	620100 620100		
ANGELA WEBSTER	CAREER SERVICE	620120	1,000	
		Total	150,080	
CAREER SERVICES KATHERINE RICE CLAYBORN SHERITA KERN DENICHA KEMP CELINE EVANS-KENNARD TERESA MURPHY	EXECUTIVE DIRECTOR ASSOCIATE DIRECTOR OF CAREER SERVICES ASSISTANT DIRECTOR OF CAREER SERVICES ASSISTANT DIRECTOR OF CAREER SERVICES HE INST PROGRAM COORDINATOR	620100 620100 620100 620100 620100	56,182 43,697 40,326	
DENICHA KEMP KATHERINE RICE CLAYBORN TERESA MURPHY	CAREER SERVICE CAREER SERVICE CAREER SERVICE	620120 620120 620120 620120	1,500 800	
		Total	3,100 263,930	
COUNSELING CENTER				
SUSAN SOBEL JAMES GUINEE KIRSTEN DAVIS REESA RAMSAHAI ALEXANDRI DAWSON TINA LIVINGSTON DAYLAN MOORE SUSANNAH MANNEY TERESA BURTON TAMMY BALLARD	DIRECTOR DIRECTOR OF DEVELOPMENTAL SKILLS STAFF COUNSELOR STAFF PSYCHOLOGIST STAFF COUNSELOR STAFF COUNSELOR STAFF COUNSELOR STAFF COUNSELOR ADMINISTRATIVE SPECIALIST III ADMINISTRATIVE SPECIALIST III	620100 620100 620100 620100 620100 620100 620100 620100 620100 620100	55,331 34,853 54,908 46,410 49,178 48,450 49,378 27,581	94,311
SUSAN SOBEL JAMES GUINEE REESA RAMSAHAI TINA LIVINGSTON	CAREER SERVICE CAREER SERVICE CAREER SERVICE CAREER SERVICE	620120 620120 620120 620120	1,500 1,200	800
		Total	482,770	
INTERNSHIPS & COOPERATIVE EDUCATION KAREN SHAW KENDRA MARBLEY	ASSOCIATE DIRECTOR OF INTERNSHIPS & COOPERATIVE EDUCATION ADMINISTRATIVE SPECIALIST III	620100 620100		
		Total	83,763	
<u>DEAN OF STUDENTS</u> KELLY OWENS VENETA FRICKS	DEAN OF STUDENTS ASSOCIATE DEAN OF STUDENTS	620100 620100	91,800 62,424 154,224	

Т	KELLY OWENS	CAREER SERVICE		ACCT CODE 620120	DEPT SALARY 1,200	TOTAL SALARY
			Total		155,424	
	OFFICE OF ACCESSIBILITY RESOURCES & SERVICES DORIS PIERCE ROBYN SMITH JOHN ORTIGO LATOSHA MITCHELL JACQUELINE EASLEY	DIRECTOR ASSOCIATE DIRECTOR ASSISTIVE TECHNOLOGY SPECIALIST ACCOMMODATIONS COORDINATOR ADMINISTRATIVE ASSISTANT		620100 620100 620100 620100 620100	56,807 45,632 39,215 34,223 27,581 203,458	
	DORIS PIERCE LATOSHA MITCHELL	CAREER SERVICE CAREER SERVICE		620120 620120	1,200 1,200 2,400	
			Total		205,858	
	OARS TRANSPORTATION WILLIAM BAKER	TRANSPORTATION/FOOD PANTRY COORDINATOR		620100	42,330	
	WILLIAM BAKER	CAREER SERVICE		620120	1,000	
			Total		43,330	
	STUDENT SUPPORT & RESOURCE CENTER CASSANDRA WARD ANJANETTE KERR	ASSISTANT DIRECTOR ADMINISTRATIVE SPECIALIST III		620100 620100	41,616 28,895 70,511	
	CASSANDRA WARD	CAREER SERVICE		620120	1,000	
			Total		71,511	
	BEAR EXPERIENCE ALEXANDRIA SMITH-TODD	ASSISTANT DIRECTOR FOR STUDENT AFFAIRS		620100	44,737	
	CENTER FOR LEADERSHIP DEVELOPMENT TYLER JONES	ASSISTANT DIRECTOR OF STUDENT LIFE	Total	620100	44,737 45,900	
			Total		45,900	
	DIVERSITY AND COMMUNITY ANGELA JACKSON MARIA NEGRETE PADRON TRAVIS JOHNSON	ASSOCIATE DEAN/DIRECTOR ASSOCIATE DIRECTOR OF DIVERSITY & COMMUNITY ASSOCIATE DIRECTOR OF DIVERSITY & COMMUNITY		620100 620100 620100	63,672 50,980 45,900 160,552	
	ANGELA JACKSON	CAREER SERVICE		620120	1,200	
	STUDENT LIFE JACOB TERNES JACLYN AUSTIN LUCEE LUGO KYLEE BEETCH	ASSOCIATE DEAN OF STUDENTS/DIRECTOR ASSISTANT DEAN OF STUDENTS/ASSOCIATE DIRECTOR OF STUDENT LIFE ASSOCIATE DIRECTOR OF STUDENT LIFE ADMINISTRATIVE SPECIALIST III	Total	620100 620100 620100 620100	161,752 65,280 50,980 52,020 28,895 197,175	
			Total		197,175	
	CAMPUS RECREATION & WELLNESS RICHARD HAMMOND JOHN FINCHER LOGAN WILE ARIAN STORY ARACELIS SERVEDIO EVAN JOHNSTON MILLIE GOINS	DIRECTOR ASSISTANT VP OF DIVISION STRATEGY & ASSESSMENT ASSISTANT DIRECTOR OF INTRAMURALS & CLUB SPORTS PROGRAM COORDINATOR-FITNESS CENTER SR. ASSOCIATE DIRECTOR ASSISTANT DIRECTOR OF AQUATICS/RISK MANAGEMENT ASSISTANT DIRECTOR OF STUDENT WELLNESS & PROGRAMS		620100 620100 620100 620100 620100 620100 620100	87,663 48,947 31,899 47,983 58,950 38,495 40,576	93,840 39,382

ROBERT STINE ANTHONY FILLIPPINO JACKIE FULMER TERRY COLEMAN LAMARR GROOMS EDMOND WALSH ROBERT GOOD SHERRY COOK	ASSISTANT DIRECTOR OF COPA/CHALLENGE COURSE ASSOCIATE DIRECTOR-PROGRAMS/COPA PROJECT COORDINATOR/ASSISTANT DIRECTOR-INTRAMURALS & RECREATION INSTITUTIONAL SERVICES SUPERVISOR INSTITUTIONAL SERVICES ASSISTANT INSTITUTIONAL SERVICES ASSISTANT INSTITUTIONAL SERVICES ASSISTANT OFFICE MANAGER		ACCT CODE 620100 620100 620100 620100 620100 620100 620100 620100	DEPT SALARY 26,942 47,325 27,581 27,581 27,581 27,581 27,581 27,581 28,299 604,598	TOTAL SALARY 44,903 35,374
JOHN FINCHER LOGAN WILE	CAREER SERVICE CAREER SERVICE		620120 620120	520 648	1,000 800
ARIAN STORY	CAREER SERVICE		620120	1,000	800
ARACELIS SERVEDIO	CAREER SERVICE		620120	1,200	
ANTHONY FILLIPPINO JACKIE FULMER	CAREER SERVICE CAREER SERVICE		620120 620120	800 1,500	
EDMOND WALSH	CAREER SERVICE		620120	800	
SHERRY COOK	CAREER SERVICE		620120	800	1,000
	SHIFT DIFFERENTIAL		620122	7,268 3,190	
	Shifi Differential		620122	3,190	
		Total		615,056	
J.D. FARRIS FIELDS ROBERT STINE	ASSISTANT DIRECTOR OF COPA/CHALLENGE COURSE		620100	17,961	44,903
		Total		17,961	
INTRAMURALS					
LOGAN WILE	ASSISTANT DIRECTOR OF INTRAMURALS & CLUB SPORTS		620100	7,483	39,382
SHERRY COOK	OFFICE MANAGER		620100	7,075	35,374
LOGAN WILE SHERRY COOK	CAREER SERVICE CAREER SERVICE		620120 620120	152 200	800 1,000
SHERKI COOK	CAREER SERVICE		020120	352	1,000
		Total		14,910	
RONNIE WILLIAMS STUDENT CENTER					
COLIN STANTON KENDRA REGEHR	EXECUTIVE DIRECTOR ASSOCIATE DIRECTOR OF THE STUDENT CENTER/DIRECTOR OF STUDENT ACTIVITIES		620100 620100	84,897 74,285	
TIFFANY TURNER	ASSOCIATE DIRECTOR OF THE STUDENT CENTER/DIRECTOR OF STUDENT ACTIVITIES ASSISTANT DIRECTOR OF OPERATIONS/SGA ADVISOR		620100	48,379	
MARILYN SHURLEY	DIRECTOR OF FIRST YEAR EXPERIENCE		620100	55,141	
GARTH CLAYBORN JARED WOOD	ASSISTANT DIRECTOR OF FIRST YEAR EXPERIENCE ASSISTANT DIRECTOR OF TECHNOLOGY & PROMOTIONS		620100 620100	46,818 58,366	
LISA PFRENGER	ASSISTANT DIRECTOR FOR SCHEDULING AND CLIENT RELATIONS		620100	45,900	
ROBERT WASHINGTON	INSTITUTIONAL SERVICES ASSISTANT		620100	27,581	
CHARLOTTE HUCKABAY DIANE O'BRIEN	INSTITUTIONAL SERVICES ASSISTANT INSTITUTIONAL SERVICES ASSISTANT		620100 620100	27,581 27,581	
MARTRICE GRAYSON	INSTITUTIONAL SERVICES ASSISTANT		620100	27,581	
CARLA GRANT	ADMINISTRATIVE SPECIALIST III		620100	21,414 545,524	32,944
COLIN STANTON	CAREER SERVICE		620120	800	
KENDRA REGEHR	CAREER SERVICE CAREER SERVICE		620120 620120	800 1,500	
MARILYN SHURLEY	CAREER SERVICE		620120	1000	
GARTH CLAYBORN JARED WOOD	CAREER SERVICE CAREER SERVICE		620120 620120	800 800	
CHARLOTTE HUCKABAY	CAREER SERVICE		620120	1,000	
CARLA GRANT	CAREER SERVICE		620120	975	1,500
			(20122	6,875	
	SHIFT DIFFERENTIAL		620122	1,000	
	CONTINGENCY RESERVE	Total	620150	525 553,924	
		Total		555,924	

			ACCT CODE	DEPT SALARY	TOTAL SALARY
FIRST YEAR EXPERIENCE CARLA GRANT	ADMINISTRATIVE SPECIALIST III		620100	11,530	32,944
CARLA GRANT	CAREER SERVICE		620120	525	1,500
		Total		12,055	
STUDENT HEALTH SERVICES			<		
VACANT SUSAN SOBEL	ADVANCED PRACTICE NURSE DIRECTOR-COUNSELING CENTER		620100 620100	84,000 9,431	94,311
SANDRA CHILDRESS	PROJECT/PROGRAM DIRECTOR		620100	88,556	,,,,,,,,,,,,,,,,,,,,,,,,,,,,,,,,,,,,,,,
STEPHANIE HINSLEY	OPERATIONS MANAGER		620100	59,674	
DAWN KASPER	OFFICE LEAD		620100	31,212	
VIRGINIA HENSLEY-SEAMON	ADVANCED PRACTICE NURSE		620100	91,371	
AMBER HARRELL	ADVANCED PRACTICE NURSE		620100	76,653	
KAYCEE HESS	ADVANCED PRACTICE NURSE		620100	85,680	
SUSAN BURGESS CINDY FREEMAN	HEALTH SERVICES SPECIALIST II LICENSED PRACTICAL NURSE		620100 620100	27,581 40,194	
VERONICA MAKEPEACE	LICENSED PRACTICAL NURSE		620100	40,159	
SANDRA KEMP	LICENSED PRACTICAL NURSE		620100	41,465	
VACANT	X-RAY/LABORATORY TECHNICIAN		620100	50,000	
CHRISTINA BERGMANN	MEDICAL TECHNOLOGIST		620100	31,565	
				757,541	
SUSAN SOBEL	CAREER SERVICE		620120	80	800
SANDRA CHILDRESS	CAREER SERVICE		620120	1,000	
STEPHANIE HINSLEY	CAREER SERVICE		620120	800	
VIRGINIA HENSLEY-SEAMON	CAREER SERVICE		620120	800	
AMBER HARRELL CINDY FREEMAN	CAREER SERVICE CAREER SERVICE		620120 620120	800 800	
VERONICA MAKEPEACE	CAREER SERVICE		620120	800	
SANDRA KEMP	CAREER SERVICE		620120	1,200	
CHRISTINA BERGMANN	CAREER SERVICE		620120	1,000	
				7,280	
	NON-CLASSIFIED PART-TIME		620115	2,597	
	CONTINGENCY RESERVE		620150	2,335	
		Total		769,753	
POST OFFICE					
JAMES HAYES	FACILITY MANAGER I		620100	29,540	
STEPHEN HILL	MAIL SERVICES ASSISTANT		620100	27,581	
RICHARD SUITS	MAIL SERVICES COORDINATOR		620100	27,581 84,702	
STEPHEN HILL	CAREER SERVICE		620120	800	
RICHARD SUITS JAMES HAYES	CAREER SERVICE CAREER SERVICE		620120	800	
JAMES HAYES	CAREER SERVICE		620120	1,200 2,800	
		Total		87,502	
		i otdi		07,002	
RADIO STATION STEVEN OWENS	DIRECTOR OF BROADCAST SERVICES		620100	43,814	
STEVEN OWENS	CAREER SERVICE		620120	1,000	
		Total		44,814	
HOUSING OFFICE					
STEPHANIE MCBRAYER	ASSOCIATE VP FOR STUDENT AFFAIRS		620100	132,651	
ABIGAIL MCGUIRE	ASSOCIATE DIRECTOR FOR HOUSING OPERATIONS		620100	40,800	
CRAIG SEAGER	DIRECTOR FOR RESIDENCE LIFE		620100	76,469	75 5/7
HEATHER ROMINE RICKY HARRIS	DIRECTOR OF BEARCARD & HOUSING OPERATIONS ASSOCIATE DIRECTOR FOR RESIDENCE LIFE		620100 620100	26,449 49,939	75,567
NECHELE MCCLINTON	ASSOCIATE DIRECTOR FOR RESIDENCE LIFE ASSOCIATE DIRECTOR FOR RESIDENCE LIFE		620100	49,939	
MYRON KUYKENDALL	ASSOCIATE DIRECTOR FOR RESIDENCE LIFE		620100	49,939	
AUDREKA PETEN	PROJECT SPECIALIST-HOUSING/STUDENT ACCOUNTS		620100	26,076	52,153
KHRISTION PACE	HOUSING/BEARCARD SYSTEM ANALYST		620100	51,000	

CARLA RAINS SHARON BROWN KENDRA ERICKSON FAITH EARL JULIANNE MERGUIE MELANIE BIGGS REGINA SANDERS MICHAEL GIRDLER JONATHAN WYNN CONVERTINGE MUNTE	FISCAL SUPPORT ANALYST RESIDENCE LIFE COORDINATOR RESIDENCE LIFE COORDINATOR RESIDENCE LIFE COORDINATOR RESIDENCE LIFE COORDINATOR HOUSING ASSIGNMENT COORDINATOR HOUSING ASSIGNMENT COORDINATOR BEARCARD SYSTEM ADMINISTRATOR FISCAL SUPPORT ANALYST		ACCT CODE 620100 620100 620100 620100 620100 620100 620100 620100 620100 620100	DEPT SALARY 37,768 36,934 36,934 36,210 36,934 34,223 34,170 51,000 6,732	TOTAL SALARY
CONSTANCE WHITE	INVENTORY CONTROL COORDINATOR		620100	14,566	41,616
				828,733	
STEPHANIE MCBRAYER HEATHER ROMINE AUDREKA PETEN CARLA RAINS CRAIG SEAGER CONSTANCE WHITE	CAREER SERVICE CAREER SERVICE CAREER SERVICE CAREER SERVICE CAREER SERVICE CAREER SERVICE CAREER SERVICE		620120 620120 620120 620120 620120 620120 620120	1,200 350 400 800 1,000 <u>280</u> 4,030 1,111	1,000 800 800
		Total		833,874	
		i otai		055,074	
BEARCARD SYSTEM HEATHER ROMINE DESTINY GEORGE	DIRECTOR OF BEARCARD & HOUSING OPERATIONS ADMINISTRATIVE SPECIALIST III		620100 620100	49,118 29,628 78,746	75,567
HEATHER ROMINE	CAREER SERVICE		620120	650	1,000
		Total		79,396	
	DIVISI	ON TOTAL		5,299,280	

VP FOR INSTITUTIONAL ADVANCEMENT		ACCT CODE	SALARY	SAI
MARY LACKIE	VP FOR INSTITUTIONAL ADVANCEMENT	620100	185,711	
MARY LACKIE	CAREER SERVICE	620120	1,200	
		Total	186,911	
OFFICE FOR INSTITUTIONAL ADVANCEMENT				
JOAN SHOFNER	ASSOCIATE VP OF CAMPAIGN & DEVELOPMENT	620100	106,121	
GREG WEBER	ASSISTANT VP OF LEGACY PLANNING	620100	88,670	
CYNTHIA ALLISON	EXECUTIVE DIRECTOR OF ADVANCEMENT SERVICES	620100	72,828	
BRADLEY TEAGUE	DIRECTOR OF AVIATION/SR ATHLETIC ADVISOR	620100	60,000	18
JENNIFER BOYETT	DIRECTOR OF CAMPAIGN COMMUNICATIONS	620100	52,020	
VACANT	ASSISTANT ATHLETIC DIRECTOR FOR DEVELOPMENT DIRECTOR OF DEVELOPMENT	620100	76,099 22,220	41
RACHEL HABERMAN		620100		47
MOLLIE HENAGER HEATHER ZIMMERMAN	SENIOR DIRECTOR OF DEVELOPMENT/FOUNDATION RELATIONS SENIOR DIRECTOR OF DEVELOPMENT	620100	36,414 37,142	7
COREY THRONEBERRY	SENIOR DIRECTOR OF DEVELOPMENT SENIOR DIRECTOR OF DEVELOPMENT	620100 620100	37,142	74
EMMA ROBERTS	ASSISTANT DIRECTOR OF ADVANCEMENT SERVICES	620100	42,448	14
VACANT	SENIOR DIRECTOR OF ADVANCEMENT SERVICES	620100	42,448	73
BETH ADAIR	EXECUTIVE ASSISTANT TO THE VP/DIRECTOR OF DONOR RELATIONS	620100	55,438	12
MORGAN DRAYTON	DIRECTOR OF DEVELOPMENT	620100	52,186	59
HALEY FOWLER	SENIOR DIRECTOR OF ANNUAL GIVING	620100	74,285	25
PHILIP WHITING	ATHLETIC DIRECTOR	620100	43,750	17
NATHAN BROWN	HEAD COACH FOOTBALL	620100	39,270	22
FELISSA SCOTT	PROSPECT MANAGEMENT & RESEARCH COORDINATOR	620100	41,388	22
MELISSA WAX	BUILDING ADMINISTRATOR	620100	35,100	
	BOLDING ADMINISTRATOR	020100	1,010,406	
JENNIFER BOYETT	CAREER SERVICE	620120	1,200	
JOAN SHOFNER	CAREER SERVICE	620120	800	
PHILIP WHITING	CAREER SERVICE	620120	200	:
BETH ADAIR	CAREER SERVICE	620120	800	
HALEY FOWLER	CAREER SERVICE	620120	1,000	
BRADLEY TEAGUE	CAREER SERVICE	620120	327	1
NATHAN BROWN	CAREER SERVICE	620120	140	-
			4,467	
		Total	1,014,873	
OFFICE OF LEGACY PLANNING				
OFFICE OF LEGACY PLANNING VACANT	DIRECTOR OF PLANNED GIVING	Total 620100	1,014,873 71,400	
	DIRECTOR OF PLANNED GIVING			
VACANT OFFICE OF ALUMNI RELATIONS		620100 Total	71,400 71,400	
VACANT OFFICE OF ALUMNI RELATIONS ALISON TAYLOR	EXECUTIVE DIRECTOR OF ALUMNI RELATIONS	620100 Total 620100	71,400 71,400 77,310	
VACANT OFFICE OF ALUMNI RELATIONS		620100 Total	71,400 71,400	
VACANT OFFICE OF ALUMNI RELATIONS ALISON TAYLOR	EXECUTIVE DIRECTOR OF ALUMNI RELATIONS	620100 Total 620100	71,400 71,400 77,310 46,818	
VACANT OFFICE OF ALUMNI RELATIONS ALISON TAYLOR RACHEL ROSS	EXECUTIVE DIRECTOR OF ALUMNI RELATIONS DIRECTOR OF ALUMNI ENGAGEMENT	620100 Total 620100 620100	71,400 71,400 <u>77,310</u> <u>46,818</u> 124,128	
VACANT OFFICE OF ALUMNI RELATIONS ALISON TAYLOR ALISON TAYLOR UNIVERSITY MARKETING & COMMUNICATIONS	EXECUTIVE DIRECTOR OF ALUMNI RELATIONS DIRECTOR OF ALUMNI ENGAGEMENT CAREER SERVICE	620100 Total 620100 620100 620120 Total	71,400 71,400 <u>46,818</u> 124,128 1,000 125,128	
VACANT OFFICE OF ALUMNI RELATIONS ALISON TAYLOR RACHEL ROSS ALISON TAYLOR UNIVERSITY MARKETING & COMMUNICATIONS MARK HEFFINGTON	EXECUTIVE DIRECTOR OF ALUMNI RELATIONS DIRECTOR OF ALUMNI ENGAGEMENT CAREER SERVICE EXECUTIVE DIRECTOR OF MARKETING & COMMUNICATIONS	620100 Total 620100 620100 620120 Total 620100	71,400 71,400 77,310 46,818 124,128 1,000 125,128 77,785	
VACANT OFFICE OF ALUMNI RELATIONS ALISON TAYLOR ALISON TAYLOR ALISON TAYLOR UNIVERSITY MARKETING & COMMUNICATIONS MARK HEFINGTON VACANT	EXECUTIVE DIRECTOR OF ALUMNI RELATIONS DIRECTOR OF ALUMNI ENGAGEMENT CAREER SERVICE EXECUTIVE DIRECTOR OF MARKETING & COMMUNICATIONS DIRECTOR OF BRANDING & CREATIVE SERVICES	620100 Total 620100 620100 620120 Total 620100 620100	71,400 71,400 77,310 <u>46,818</u> 124,128 1,000 125,128 77,785 61,384	
VACANT OFFICE OF ALUMNI RELATIONS ALISON TAYLOR RACHEL ROSS ALISON TAYLOR UNIVERSITY MARKETING & COMMUNICATIONS MARK HEFFINGTON VACANT VACANT	EXECUTIVE DIRECTOR OF ALUMNI RELATIONS DIRECTOR OF ALUMNI ENGAGEMENT CAREER SERVICE EXECUTIVE DIRECTOR OF MARKETING & COMMUNICATIONS DIRECTOR OF BRANDING & CREATIVE SERVICES DIRECTOR OF COMMUNICATIONS	620100 Total 620100 620100 620120 Total 620100 620100 620100	71,400 71,400 <u>46,818</u> 124,128 1,000 125,128 77,785 61,384 58,000	
VACANT OFFICE OF ALUMNI RELATIONS ALISON TAYLOR RACHEL ROSS ALISON TAYLOR UNIVERSITY MARKETING & COMMUNICATIONS MARK HEFFINGTON VACANT VACANT VACANT RILEY MATHENY	EXECUTIVE DIRECTOR OF ALUMNI RELATIONS DIRECTOR OF ALUMNI ENGAGEMENT CAREER SERVICE EXECUTIVE DIRECTOR OF MARKETING & COMMUNICATIONS DIRECTOR OF BRANDING & CREATIVE SERVICES DIRECTOR OF COMMUNICATIONS GRAPHIC DESIGNER	620100 Total 620100 620100 620120 Total 620100 620100 620100 620100 620100 620100	71,400 71,400 77,310 46,818 124,128 1,000 125,128 77,785 61,384 58,000 41,616	
VACANT OFFICE OF ALUMNI RELATIONS ALISON TAYLOR ALISON TAYLOR ALISON TAYLOR UNIVERSITY MARKETING & COMMUNICATIONS MARK HEFFINGTON VACANT VACANT RILEY MATHENY ENICA RUBLE	EXECUTIVE DIRECTOR OF ALUMNI RELATIONS DIRECTOR OF ALUMNI ENGAGEMENT CAREER SERVICE EXECUTIVE DIRECTOR OF MARKETING & COMMUNICATIONS DIRECTOR OF BRANDING & CREATIVE SERVICES DIRECTOR OF COMMUNICATIONS GRAPHIC DESIGNER OPERATIONS & FINANCE MANAGER	620100 Total 620100 620100 620120 Total 620100 620100 620100 620100 620100 620100 620100 620100	71,400 71,400 77,310 46,818 124,128 1,000 125,128 77,785 61,384 58,000 41,616 48,815	
VACANT OFFICE OF ALUMNI RELATIONS ALISON TAYLOR RACHEL ROSS ALISON TAYLOR UNIVERSITY MARKETING & COMMUNICATIONS MARK HEFFINGTON VACANT VACANT VACANT RILEY MATHENY ERICA RUBLE ALYSSA SPARKS	EXECUTIVE DIRECTOR OF ALUMNI RELATIONS DIRECTOR OF ALUMNI ENGAGEMENT CAREER SERVICE EXECUTIVE DIRECTOR OF MARKETING & COMMUNICATIONS DIRECTOR OF BRANDING & CREATIVE SERVICES DIRECTOR OF COMMUNICATIONS GRAPHIC DESIGNER OPERATIONS & FINANCE MANAGER DIGITAL MEDIA SPECIALIST	620100 Total 620100 620100 620120 Total 620100 620100 620100 620100 620100 620100 620100 620100 620100	71,400 71,400 77,310 46,818 124,128 1,000 125,128 77,785 61,384 58,000 41,616 48,815 45,900	
VACANT OFFICE OF ALUMNI RELATIONS ALISON TAYLOR RACHEL ROSS ALISON TAYLOR UNIVERSITY MARKETING & COMMUNICATIONS MARK HEFFINGTON VACANT VACANT RILEY MATHENY ERICA RUBLE ALYSSA SPARKS KASON WATT	EXECUTIVE DIRECTOR OF ALUMNI RELATIONS DIRECTOR OF ALUMNI ENGAGEMENT CAREER SERVICE EXECUTIVE DIRECTOR OF MARKETING & COMMUNICATIONS DIRECTOR OF BRANDING & CREATIVE SERVICES DIRECTOR OF COMMUNICATIONS GRAPHIC DESIGNER OPERATIONS & FINANCE MANAGER DIGITAL MEDIA SPECIALIST FRONT END WEBB DEVELOPER	620100 Total 620100 620100 620100 620100 620100 620100 620100 620100 620100 620100 620100 620100 620100 620100	71,400 71,400 77,310 46,818 124,128 1,000 125,128 77,785 61,384 58,000 41,616 48,815 45,900 51,000	
VACANT OFFICE OF ALUMNI RELATIONS ALISON TAYLOR ALISON TAYLOR UNIVERSITY MARKETING & COMMUNICATIONS MARK HEFFINGTON VACANT VACANT RILEY MATHENY ERICA RUBLE ALYSSA SPARKS KASON WATT SETH FOLEY	EXECUTIVE DIRECTOR OF ALUMNI RELATIONS DIRECTOR OF ALUMNI ENGAGEMENT CAREER SERVICE EXECUTIVE DIRECTOR OF MARKETING & COMMUNICATIONS DIRECTOR OF BRANDING & CREATIVE SERVICES DIRECTOR OF COMMUNICATIONS GRAPHIC DESIGNER OPERATIONS & FINANCE MANAGER DIGITAL MEDIA SPECIALIST FRONT END WEBB DEVELOPER PHOTOGRAPHER	620100 Total 620100 620100 620120 Total 6201000 620100 620100 620100 620100 620100 620100 620100 620100	71,400 71,400 77,310 46,818 124,128 1,000 125,128 77,785 61,384 58,000 41,616 48,815 45,900 51,000 45,025	
VACANT OFFICE OF ALUMNI RELATIONS ALISON TAYLOR RACHEL ROSS ALISON TAYLOR UNIVERSITY MARKETING & COMMUNICATIONS MARK HEFFINGTON VACANT VACANT RILEY MATHENY ERICA RUBLE ALYSSA SPARKS KASON WATT SETH FOLEY JOSEPH CRAIN	EXECUTIVE DIRECTOR OF ALUMNI RELATIONS DIRECTOR OF ALUMNI ENGAGEMENT CAREER SERVICE EXECUTIVE DIRECTOR OF MARKETING & COMMUNICATIONS DIRECTOR OF BRANDING & CREATIVE SERVICES DIRECTOR OF COMMUNICATIONS GRAPHIC DESIGNER OPERATIONS & FINANCE MANAGER DIGITAL MEDIA SPECIALIST FRONT END WEBB DEVELOPER PHOTOGRAPHER MEDIA PRODUCER/VIDEOGRAPHER	620100 Total 620100 620120 Total 620100 620000 620000 620000 620000 620000 620000 620000 620000	71,400 71,400 77,310 46,818 124,128 1,000 125,128 77,785 61,384 58,000 41,616 48,815 45,900 51,000 45,025 40,856	
OFFICE OF ALUMNI RELATIONS ALISON TAYLOR RACHEL ROSS ALISON TAYLOR UNIVERSITY MARKETING & COMMUNICATIONS MARK HEFFINGTON VACANT VACANT RILEY MATHENY ERICA RUBLE ALYSSA SPARKS KASON WATT SETH FOLEY JOSEPH CRAIN JENNIFER MCCUNE	EXECUTIVE DIRECTOR OF ALUMNI RELATIONS DIRECTOR OF ALUMNI ENGAGEMENT CAREER SERVICE EXECUTIVE DIRECTOR OF MARKETING & COMMUNICATIONS DIRECTOR OF BRANDING & CREATIVE SERVICES DIRECTOR OF COMMUNICATIONS GRAPHIC DESIGNER OPERATIONS & FINANCE MANAGER DIGITAL MEDIA SPECIALIST FRONT END WEBB DEVELOPER PHOTOGRAPHER MEDIA PRODUCER/VIDEOGRAPHER WEDIA PRODUCER/VIDEOGRAPHER WETER/EDITOR	620100 Total 620100 62010	71,400 $71,400$ $77,310$ $46,818$ $124,128$ $1,000$ $125,128$ $77,785$ $61,384$ $58,000$ $41,616$ $48,815$ $45,900$ $51,000$ $45,025$ $40,856$ $36,414$	
VACANT OFFICE OF ALUMNI RELATIONS ALISON TAYLOR ALISON TAYLOR UNIVERSITY MARKETING & COMMUNICATIONS MARK HEFFINGTON VACANT VACANT RILEY MATHENY ERICA RUBLE ALYSSA SPARKS KASON WATT SETH FOLEY JOSEPH CRAIN JENNIFER MCCUNE CHASE BECVAR	EXECUTIVE DIRECTOR OF ALUMNI RELATIONS DIRECTOR OF ALUMNI ENGAGEMENT CAREER SERVICE EXECUTIVE DIRECTOR OF MARKETING & COMMUNICATIONS DIRECTOR OF BRANDING & CREATIVE SERVICES DIRECTOR OF COMMUNICATIONS GRAPHIC DESIGNER OPERATIONS & FINANCE MANAGER DIGITAL MEDIA SPECIALIST FRONT END WEBB DEVELOPER PHOTOGRAPHER MEDIA PRODUCER/VIDEOGRAPHER WRITER/EDITOR DIRECTOR OF CREATIVE SERVICES FOR ATHLETICS	620100 Total 620100	71,400 $71,400$ $77,310$ $46,818$ $124,128$ $1,000$ $125,128$ $77,785$ $61,384$ $58,000$ $41,616$ $48,815$ $45,900$ $51,000$ $45,025$ $40,856$ $36,414$ $15,406$	
OFFICE OF ALUMNI RELATIONS ALISON TAYLOR RACHEL ROSS ALISON TAYLOR UNIVERSITY MARKETING & COMMUNICATIONS MARK HEFFINGTON VACANT VACANT RILEY MATHENY ERICA RUBLE ALYSSA SPARKS KASON WATT SETH FOLEY JOSEPH CRAIN JENNIFER MCCUNE	EXECUTIVE DIRECTOR OF ALUMNI RELATIONS DIRECTOR OF ALUMNI ENGAGEMENT CAREER SERVICE EXECUTIVE DIRECTOR OF MARKETING & COMMUNICATIONS DIRECTOR OF BRANDING & CREATIVE SERVICES DIRECTOR OF COMMUNICATIONS GRAPHIC DESIGNER OPERATIONS & FINANCE MANAGER DIGITAL MEDIA SPECIALIST FRONT END WEBB DEVELOPER PHOTOGRAPHER MEDIA PRODUCER/VIDEOGRAPHER WEDIA PRODUCER/VIDEOGRAPHER WETER/EDITOR	620100 Total 620100	71,400 $71,400$ $77,310$ $46,818$ $124,128$ $1,000$ $125,128$ $77,785$ $61,384$ $58,000$ $41,616$ $48,815$ $45,900$ $51,000$ $45,025$ $40,856$ $36,414$	43 37 59

VP INSTITUTIONAL ADVANCEMENT

			ACCT	DEPT	TOTAL
			CODE	SALARY	SALARY
VP INSTITUTIONAL	VACANT	CAREER SERVICE	620120	1,000	
ADVANCEMENT	MARK HEFFINGTON	CAREER SERVICE	620120	1,200	
	ERICA RUBLE	CAREER SERVICE	620120	800	
	STEVEN EAST	CAREER SERVICE	620120	170	1,500
	JENNIFER MCCUNE	CAREER SERVICE	620120	1,000	
				4,170	
			Total	468,024	

DIVISION TOTAL

1,866,336

VP INFORMATION
TECHNOLOGY

VP INFORMATION TECHNOLOGY		ACCT CODE	DEPT SALARY	TOTAL SALARY
BASE SALARY DOES NOT INCLUDE SHIFT				
TREVOR SEIFERT	VP/CHIEF INFORMATION OFFICER	620100	185,711	
TERRY BREWER	DIRECTOR OF COMPUTER SERVICES	620100	99,306	
KEVIN CARMICAL WAYNE LUNSFORD	DIRECTOR OF INFORMATION SECURITY DIRECTOR OF NETWORKING	620100 620100	77,052 75,204	
TIM ROACH	DIRECTOR OF NETWORKING DIRECTOR OF PROGRAM MANAGEMENT	620100	82,192	
TONYA MCKINNEY	PROJECT/PROGRAM SPECIALIST	620100	66,809	
JASON COLE	DIRECTOR OF DATA CENTER & APPLICATIONS	620100	85,296	
SCOTT WEAVER	SYSTEM ADMINISTRATOR - DIRECTORY SERVICES	620100	61,253	
CORDELL DIELMANN	MANAGER OF USER SUPPORT	620100	71,190	
MICHAEL WIDENER	SYSTEMS ADMINISTRATOR - DIRECTORY SERVICES	620100	55,174	
ERIC JENKINSON JAYLON DARDEN	APPLICATIONS ADMINISTRATOR SYSTEM ADMINISTRATOR	620100 620100	63,710 51,000	
SUSAN HALL	SYSTEM ADMINISTRATOR SYSTEMS ANALYST	620100	59,018	
JONATHAN RAUCH	NETWORK SUPPORT ANALYST	620100	51,000	
TEDRICK JOHNSON	NETWORK SUPPORT ANALYST	620100	58,648	
MATTHEW MARTENS	INFORMATION SECURITY ANALYST	620100	52,020	
KENNETH HOYT	FIELD TECHNICIAN	620100	41,707	
JENNIFER BREWER	INSTRUCTIONAL TECHNOLOGIST	620100	48,232	
AMY WATKINS	INFORMATION TECHNOLOGY FIELD TECHNICIAN	620100	37,767	
LEE STEVENS	ERP SYSTEM ADMINISTRATOR	620100	84,313	
TINA WELLS JEREMY BULLOCK	DATABASE ADMINISTRATOR SENIOR SOFTWARE SUPPORT SPECIALIST	620100 620100	60,631 58,588	
O'NEAL PAYNE	LEAD WIRELESS NETWORK ENGINEER	620100	57,613	
ALLEN HANEY	WIRELESS NETWORK ENGINEER	620100	50,772	
KERMIT BAKER	SYSTEMS ADMINISTRATOR I	620100	54,996	
RICKY GREEN	LEAD NETWORK ENGINEER	620100	69,340	
MICHAEL WARHURST	NETWORK ENGINEER	620100	51,395	
DOUG TISTLE	SOFTWARE SUPPORT ANALYST	620100	56,050	
CHRISTOPHER LAXTON	SOFTWARE SUPPORT ANALYST	620100	52,040	
PAIGE DUTTON	DIRECTORY SERVICES ADMINISTRATOR	620100	49,500	
MICHAEL DEERE	ESPN DIRECTOR	620100	43,489	
JOHN REMPE YANNICE KONYAOLE	FIELD TECHNICIAN HELP DESK TECHNICIAN	620100 620100	39,015 33,726	
ANITA MAHATHAY	HELP DESK TECHNICIAN HELP DESK TECHNICIAN	620100	33,726	
DYLAN SPEARMAN	HELP DESK TECHNICIAN	620100	33,726	
TOBY PATRICK	COMPUTER SUPPORT TECHNICIAN	620100	34,453	
ROBERT BLAND	COMPUTER SUPPORT TECHNICIAN	620100	36,621	
ZAKARIAH THOMPSON	COMPUTER HELP DESK TECHNICIAN	620100	33,726	
JEFFREY BYRD	HELP DESK TECHNICIAN	620100	33,726	
JAMIE ROSE	IT FIELD TECH FOR COLLEGE OF ARTS, HUMANITIES, AND SOCIAL SCIENCES (CAHSS)	620100	37,767	
JOCELYN WHITE JEFFREY GUNNELL	SOFTWARE SUPPORT SPECIALIST SOFTWARE SUPPORT ANALYST	620100 620100	38,857 51,000	
KELLY WHITE	ADMINISTRATIVE SPECIALIST III	620100	27,581	
KEELI WHITE	ADMINISTRATIVE SECONDSE III	020100	2,444,940	
			_,,	
TERRY BREWER	CAREER SERVICE	620120	1,500	
KEVIN CARMICAL	CAREER SERVICE	620120	1,200	
WAYNE LUNSFORD	CAREER SERVICE	620120	1,500	
TONYA MCKINNEY	CAREER SERVICE	620120	1,200	
JASON COLE	CAREER SERVICE	620120	1,200	
SCOTT WEAVER	CAREER SERVICE CAREER SERVICE	620120	800 1,000	
CORDELL DIELMANN SUSAN HALL	CAREER SERVICE	620120 620120	1,000	
TEDRICK JOHNSON	CAREER SERVICE	620120	1,200	
KENNETH HOYT	CAREER SERVICE	620120	800	
LEE STEVENS	CAREER SERVICE	620120	1,500	
TINA WELLS	CAREER SERVICE	620120	800	
JEREMY BULLOCK	CAREER SERVICE	620120	1,200	
O'NEAL PAYNE	CAREER SERVICE	620120	1,000	
MICHAEL WARHURST	CAREER SERVICE	620120	1,500	
DOUG TISTLE TOBY PATRICK	CAREER SERVICE CAREER SERVICE	620120 620120	1,000 1,000	
ROBERT BLAND	CAREER SERVICE CAREER SERVICE	620120	1,000	
JOCELYN WHITE	CAREER SERVICE	620120	1,200	
		020120	21,800	
	NON-CLASSIFIED SHIFT DIFFERENTIAL	620122	2,500	

VP INFORMATION TECHNOLOGY		CONTINGENCY RESERVE	ACCT CODE 620150	DEPT TOTAL SALARY SALARY 32,898
			Total	2,502,138
	AUDIO VISUAL MATTHEW TANNER	CLASSROOM TECHNOLOGY COORDINATOR	620100	42,860
	MATTHEW TANNER	CAREER SERVICE	620120	1,000
			Total	43,860
			DIVISION TOTAL	2,545,998

				ACCT CODE	DEPT SALARY	TOTAL SALARY
ATHLETIC DIRECTOR	ATHLETICS ADMINISTRATION PHILIP WHITING RACHEL HABERMAN TAYLER LOVELACE GARRETT RIMMER VACANT ASHLEY RIBA ZACHARY BRADY KRISTEN OITKER FELICIA LEONARD	ATHLETIC DIRECTOR DIRECTOR OF DEVELOPMENT TRAVEL FISCAL SUPPORT ANALYST ATHLETICS TICKET MANAGER ASSISTANT COMPLIANCE COORDINATOR FISCAL SUPPORT SPECIALIST DIRECTOR OF EQUIPMENT OPERATIONS DIRECTOR OF MARKETING & PROMOTIONS ADMINISTRATIVE SPECIALIST III		620100 620100 620100 620100 620100 620100 620100 620100 620100	131,250 25,639 16,493 37,350 62,235 40,800 37,122 43,697 30,460 425,046	175,000 47,859 33,660
	PHILIP WHITING VACANT FELICIA LEONARD	CAREER SERVICE CAREER SERVICE CAREER SERVICE		620120 620120 620120	600 1,500 1,200 3,300	800
		CONTINGENCY RESERVE		620150	15,598	
		TEAM PHYSICIAN		620115	6,000	
		CONTINGENCY RESERVE		620130	85,000	
			Total		534,944	
	ATHLETIC TRAINERS BLAKE HOCKADAY SARAH EVANS JONATHAN HULL	ATHLETIC TRAINER ATHLETIC TRAINER ATHLETIC TRAINER		620100 620100 620100	51,000 50,000 51,000 152,000	
			Total		152,000	
	WOMENS STRENGTH TRAINING ELIAS ROELFSEMA VACANT	ASSISTANT STRENGTH AND CONDITIONING COACH ASSISTANT STRENGTH AND CONDITIONING COACH		620100 620100	27,581 29,120 56,701	
			Total		56,701	
	<u>STUNT</u> ALYSSA GOODPASTER	HEAD COACH STUNT		620100	41,616	
			Total		41,616	
	SPORTS INFORMATION STEVEN EAST CHASE BECVAR RYAN THIELE	ASSISTANT DIRECTOR FOR MEDIA RELATIONS DIRECTOR OF CREATIVE SERVICES FOR ATHLETICS ASSISTANT SPORTS INFORMATION DIRECTOR		620100 620100 620100	52,581 28,083 24,900 105,564	59,293 43,489 37,626
	STEVEN EAST	CAREER SERVICE		620120	1,330	1,500
			Total		106,894	
	<u>STADIUM</u> DARRELL WALSH GUNNAR BOYKIN	SR ASSISTANT ATHLETIC DIR/OPERATIONS ASSISTANT COACH FOOTBALL		620100 620100	38,267 27,120 65,387	76,533 54,239
	DARRELL WALSH	CAREER SERVICE		620120	750	1,500
		ELECTRICIAN		620115	1,020	
			Total		67,157	

				ACCT CODE	DEPT SALARY	TOTAL SALARY
ATHLETIC DIRECTOR	<u>STRENGTH & CONDITIONING</u> ALEX FOTIOO	HEAD COACH		620100	50,435	
	ALEX FOTIOO	CAREER SERVICE		620120	800	
		NON-CLASSIFIED RESERVE		620150	10,000	
			Total		61,235	
	FOOTBALL NATHAN BROWN JAMAR JOHNSON CHRISTOPHER GUNNELL TONY DAVIS KEITH SCOTT GREGORY STEWART KENNETH COLLUMS WALKER ASHBURN KRISTEN TRAMMELL ALSTON NOVAK GUNNAR BOYKIN STEPHANIE CRAIN	HEAD COACH FOOTBALL ASSISTANT COACH FOOTBALL		620100 620100 620100 620100 620100 620100 620100 620100 620100 620100 620100	185,130 48,899 32,773 53,591 60,343 83,232 96,463 31,212 33,168 36,414 27,119 29,604 717,948	224,400 54,239
	NATHAN BROWN KENNETH COLLUMS STEPHANIE CRAIN	CAREER SERVICE CAREER SERVICE CAREER SERVICE		620120 620120 620120	660 800 <u>1,200</u> 2,660	800
		NON-CLASSIFIED PART-TIME		620115	867	
		NON-CLASSIFIED RESERVES		620150	109,120	
			Total		830,595	
	BASKETBALL - MEN JOHN SHULMAN MAX SHULMAN EZRA PINZUR BROCK WIDDERS	HEAD COACH BASKETBALL ASSOCIATE HEAD COACH BASKETBALL ASSISTANT COACH BASKETBALL ASSISTANT COACH BASKETBALL		620100 620100 620100 620100	204,000 51,000 51,000 53,060 359,060	
		NON-CLASSIFIED CONTINGENCY RESERVE		620150	48,940	
	<u>BASEBALL - MEN</u> NICK HARLAN DAKOTA DAVENPORT CURTIS KELLOGG	HEAD COACH BASEBALL ASSISTANT COACH BASEBALL ASSISTANT COACH BASEBALL	Total	620100 620100 620100	408,000 92,143 50,980 27,581 170,704	
	NICK HARLAN	CAREER SERVICE		620120	800	
	TRACK & FIELD/CROSS COUNTRY - MEN		Total		171,504	
	JOSEY WEAVER DEREK JACOBUS MICHAEL MCGRUDER RYAN DAVIS	HEAD COACH MENS & WOMENS TRACK & FIELD/CROSS COUNTRY ASSISTANT COACH MENS & WOMENS TRACK & FIELD/CROSS COUNTRY ASSISTANT COACH MENS & WOMENS TRACK & FIELD/CROSS COUNTRY ASSISTANT COACH MENS & WOMENS TRACK & FIELD/CROSS COUNTRY		620100 620100 620100 620100	41,616 21,848 24,970 <u>21,420</u> 109,854	83,232 43,696 49,940 42,840
			Total		109,854	
	<u>GOLF - MEN</u> JAY REES	HEAD COACH GOLF		620100	66,300	
			Total		66,300	

ATHLETIC DIRECTOR	SOCCER - MEN			ACCT CODE	DEPT SALARY	TOTAL SALARY
ATHLETIC DIRECTOR	SOCCER - MEN FRANK KOHLENSTEIN KYLE SEGEBART MICHAEL ROBERTSON	HEAD COACH SOCCER ASSISTANT COACH SOCCER ASSISTANT COACH SOCCER		620100 620100 620100	59,303 36,934 31,212	
			Total		127,449 127,449	
	BASKETBALL - WOMEN					
	ANTHONY KEMPER HAILEY ESTES	HEAD COACH WOMENS BASKETBALL ASSISTANT COACH WOMENS BASKETBALL		620100 620100	156,060 33,293	
	TANAEYA BOCLAIR	ASSISTANT COACH WOMENS BASKETBALL		620100	52,020	
	KAITLYN PACHOLKE	ASSISTANT COACH WOMENS BASKETBALL/RECRUITING COORDINATOR		620100	70,747 312,120	
		NON-CLASSIFIED RESERVES		620150	10,000	
			Total		322,120	
	SOFTBALL - WOMEN JENNIFER PARSONS	HEAD COACH SOFTBALL		620100	76,500	
	KAYLA LUCAS	ASSISTANT COACH SOFTBALL		620100	54,060	
	KADY SELF	ASSISTANT COACH SOFTBALL		620100	<u>36,414</u> 166,974	
	JENNIFER PARSONS	CAREER SERVICE		620120	800	
			Total		167,774	
	TRACK & FIELD/CROSS COUNTRY - WOMEN JOSEY WEAVER	HEAD COACH MENS & WOMENS TRACK & FIELD/CROSS COUNTRY		620100	41,616	83,232
	DEREK JACOBUS MICHAEL MCGRUDER	ASSISTANT COACH MENS & WOMENS TRACK & FIELD/CROSS COUNTRY ASSISTANT COACH MENS & WOMENS TRACK & FIELD/CROSS COUNTRY		620100 620100	21,848 24,970	43,696
	RYAN DAVIS	ASSISTANT COACH MENS & WOMEN'S INACK & FIELD/CROSS COUNTRY ASSISTANT COACH MENS & WOMEN'S TRACK & FIELD/CROSS COUNTRY		620100	21,420 109,854	49,940 42,840
		NON-CLASSIFIED PART TIME		620115	400	
			Total		110,254	
	<u>GOLF - WOMEN</u> SUMMAR ROACHELL	HEAD COACH WOMENS GOLF		620100	66,300	
	SUMIMAR ROACHELL		Total	020100	66,300	
	SOCCER - WOMEN		Iotai		00,500	
	JEREMY BISHOP	HEAD COACH WOMENS SOCCER		620100	61,235	
	DEREK NICHOLS	ASSISTANT COACH WOMENS SOCCER/INSTRUCTOR		620100	45,920 107,155	
	JEREMY BISHOP DEREK NICHOLS	CAREER SERVICE CAREER SERVICE		620120 620120	1,000 800	
					1,800	
			Total		108,955	
	<u>TENNIS-WOMEN</u> CASEY WHARTON	HEAD COACH WOMENS TENNIS/INSTRUCTOR		620100	43,697	
	CASEY WHARTON	CAREER SERVICE		620120	800	
			Total		44,497	

VOLLEVRALL WOMEN			ACCT CODE	DEPT SALARY	TOTAL SALARY
JOHN NEWBERRY	HEAD COACH VOLLEYBALL		620100	63.672	
BRIANNA MCCOMBS	ASSISTANT COACH VOLLEYBALL		620100	40,800	
ARYN MOURA	ASSISTANT COACH VOLLEYBALL		620100	45,900	
				150,372	
JOHN NEWBERRY	CAREER SERVICE		620120	800	
		Total		151,172	
DEACH VOLLEVDALL					
	HEAD COACH BEACH VOLLEYBALL		620100	33 150	
			020100	55,150	
		Total		33,150	
		DIVISION TOTAL		3,738,471	
	BRIANNA MCCOMBS ARYN MOURA	JOHN NEWBERRY HEAD COACH VOLLEYBALL BRIANNA MCCOMBS ASSISTANT COACH VOLLEYBALL ARYN MOURA ASSISTANT COACH VOLLEYBALL JOHN NEWBERRY CAREER SERVICE	JOHN NEWBERRY HEAD COACH VOLLEYBALL BRIANNA MCCOMBS ASSISTANT COACH VOLLEYBALL ARYN MOURA ASSISTANT COACH VOLLEYBALL JOHN NEWBERRY CAREER SERVICE BEACH VOLLEYBALL Total	VOLLEYBALL - WORFN FCODE JOHN NEWBERRY HEAD COACH VOLLEYBALL 620100 BRIANNA MCCOMBS ASSISTANT COACH VOLLEYBALL 620100 JOHN NEWBERRY CAREER SERVICE FCODE JOHN NEWBERRY CAREER SERVICE FCODE BEACH VOLLEYBALL HEAD COACH BEACH VOLLEYBALL 620100 BEACH VOLLEYBALL FCODE FCODE BEACH VOLLEYBALL HEAD COACH BEACH VOLLEYBALL FCODE FEACH VOLLEYBALL FCODE FCODE BEACH VOLLEYBALL FCODE FCODE FEACH VOLLEYBALL FCODE FCODE	VOLLEYBALL - WONEN JOHN NEWBERRY BRIANNA MCCOMBS ARYN MOURAHEAD COACH VOLLEYBALL ASSISTANT COACH VOLLEYBALL ASSISTANT COACH VOLLEYBALL ASSISTANT COACH VOLLEYBALLCODE 620100SALARY 620100JOHN NEWBERRYCAREER SERVICE62012040,800JOHN NEWBERRYCAREER SERVICE620120800BEACH VOLLEYBALL ERIN MARTINHEAD COACH BEACH VOLLEYBALL62010031,100JOHN NEWBERRYHEAD COACH BEACH VOLLEYBALL62010033,150BEACH VOLLEYBALL ERIN MARTIN164033,150

SALARY INDEX

TITLE	PAGE
AACSB SUPPORT	30
ACADEMIC ADVISING CENTER	46
ACCOUNTING	30
ADMISSIONS & ENROLLMENT SERVICES	46
AR CODING ACADEMY	41
ASSESSMENT & GENERAL EDUCATION	28
ASSOCIATE PROVOST	28
ASSOCIATE VP FOR ENROLLMENT MANAGEMENT	45
ASSOCIATE VP FINANCE & ADMINISTRATION	51
ATHLETIC ACADEMIC ADVISING	47
ATHLETIC TRAINERS	68
ATHLETICS ADMINISTRATION	68
AUDIO VISUAL	67
AVIATION ACADEMCY	49
BASEBALL-MEN	69
BASKETBALL-MEN	69
BASKETBALL-WOMEN	70
BEACH VOLLEYBALL	71
BEAR EXPERIENCE	60
BEARCARD SYSTEM	63
BIOLOGY	38
BOOKSTORE	56
BUDGET OFFICE	55
BUILDING MAINTENANCE	51
BUSINESS COLLABORATIONS	28
CAMPUS RECREATION & WELLNESS	60
CANDIDATE SERVICES & FIELD EXPERIENCE	33
CAREER SERVICES	59
CENTER FOR COMMUNITY AND ECONOMIC DEVELOPMENT	30
CENTER FOR EXCELLENCE IN TEACHING & ACADEMIC LEADERSHIP	28

CENTER FOR GLOBAL LEARNING & ENGAGEMENT	50
CENTER FOR LEADERSHIP DEVELOPMENT	60
CHANNEL 6	42
CHEMISTRY & BIOCHEMISTRY	39
CHIEF OF STAFF	26
CHILD STUDY CENTER	33
COLLEGE SQUARE RETIREMENT CENTER	57
COMMENCEMENT	28
COMPLIANCE OFFICE FOR FINANCE & ADMINISTRATION	55
COMPUTER INFORMATION SYSTEMS & ANALYTICS	31
COMPUTER SCIENCE & ENGINEERING	39
CONTINGENCY RESERVE	55
COUNSELING CENTER	59
CUSTODIAL CARE	52
DEAN OF STUDENTS	59
DEAN/ARTS, HUMANITIES, & SOCIAL SCIENCES	41
DEAN/BUSINESS	30
DEAN/EDUCATION	32
DEAN/GRADUATE SCHOOL	48
DEAN/HEALTH & BEHAVIORAL SCIENCES	34
DEAN/NATURAL SCIENCE & MATH	38
DEPARTMENT OF ART & DESIGN	41
DEPARTMENT OF COMMUNICATION SCIENCE & DISORDERS	37
DEPARTMENT OF ELEMENTARY, LITERACY AND SPECIAL EDUCATION	32
DEPARTMENT OF NUTRITION & FAMILY SCIENCES	34
DEPARTMENT OF STUDENT TRANSITIONS	34
DIVERSITY AND COMMUNITY	60
DIVISION OF STUDENT AFFAIRS	59
ECONOMICS	31
ENVIRONMENTAL HEALTH & SAFETY	51
EXECUTIVE VICE PRESIDENT & PROVOST	28
EXERCISE & SPORT SCIENCE	35
EXPERIENTAL & COMMUNITY ENGAGED LEARNING	29

FILM, THEATRE, & CREATIVE WRITING	41
FINANCIAL ACCOUNTING	55
FIRST YEAR EXPERIENCE	62
FOOD SERVICE CAFETERIA	57
FOOTBALL	69
GENERAL HOUSING MAINTENANCE	56
GEOGRAPHY	40
GOLF-MEN	69
GOLF-WOMEN	70
GOVERNMENT, PUBLIC SERVICE, & INTERNATIONAL STUDIES	45
GRANTS & CONTRACTS ACCOUNTING	55
GROUNDS MAINTENANCE	53
HEALTH SCIENCES	35
HISTORY	43
HONORS COLLEGE	48
HOUSING OFFICE	62
HUMAN RESOURCES & RISK MANAGEMENT	27
INTITUTIONAL DIVERSITY AND INCLUSION	59
INSTITUTIONAL RESEARCH	30
INTENSIVE ENGLISH	44
INTERNAL AUDITOR	25
INTERNSHIPS & COOPERATIVE EDUCATION	59
INTERPROFESSIONAL TEACHING CLINIC	34
INTRAMURALS	61
INVENTORY	56
J.D. FARRIS FIELDS	61
LEADERSHIP STUDIES	33
LEARNING COMMUNITIES	48
LEGAL COUNSEL & FEES	25
LIBRARY 24/5 PROJECT	29
MARKETING/MANAGEMENT	31
MASHBURN INSTITUTE	32
MASTER BUSINESS ADMINISTRATION	32

MATHEMATICS	39
MILITARY SCIENCE	38
MOTOR POOL	56
MOVING	54
MUSIC	42
NCATE	32
OARS TRANSPORTATION	60
OCCUPATIONAL THERAPY	36
OFFICE FOR INSTITUTIONAL ADVANCEMENT	64
OFFICE OF ACCESSIBILITY RESOURCES & SERVICES	60
OFFICE OF ALUMNI RELATIONS	64
OFFICE OF LEGACY PLANNING	64
OFFICE OF RESEARCH & SPONSORED PROGRAMS	49
OFFICE OF STUDENT SUCCESS	46
ONLINE, TRANSFER, & RETURNING STUDENT SERVICES	47
OUTREACH AND COMMUNITY ENGAGEMENT-ADMINISTRATION	49
OUTREACH AND COMMUNITY ENGAGEMENT-CAMPS AND CONFERENCES	50
OUTREACH AND COMMUNITY ENGAGEMENT-NON-CREDIT	50
PBX	54
PHILOSOPHY & RELIGIOUS STUDIES	44
PHYSICAL PLANT ADMINISTRATION	51
PHYSICAL THERAPY	36
PHYSICS & ASTRONOMY	40
POST OFFICE	62
PRESIDENT'S OFFICE	25
PROCUREMENT & TRAVEL SERVICES	56
PSYCHOLOGY/COUNSELING	37
RADIATION SAFETY EQUIPMENT	40
RADIO STATION	62
REGISTRAR'S OFFICE	47
RESEARCH ADMINISTRATION	49
RESEARCH COMPLIANCE	49
REYNOLDS PERFORMANCE HALL	43

RONNIE WILLIAMS STUDENT CENTER	61
SCHOOL OF COMMUNICATION	43
SCHOOL OF LANGUAGE AND LITERATURE	44
SCHOOL OF NURSING	35
SHUTTLE BUS	54
SOCCER-MEN	70
SOCCER-WOMEN	70
SOCIOLOGY, CRIMINOLOGY, & ANTHROPOLOGY	45
SOFTBALL-WOMEN	70
SPORTS INFORMATION	68
STADIUM	68
STRENGTH & CONDITIONING	69
STUDENT ACCOUNTS	56
STUDENT FINANCIAL AID	48
STUDENT HEALTH SERVICES	62
STUDENT LIFE	60
STUDENT SUPPORT & RESOURCE CENTER	60
STUNT	68
SUMMER TEACHING SALARIES	28
TEACHING AND LEARNING	33
TECHNOLOGY LEARNING CENTER	33
TENNIS-WOMEN	70
TORREYSON LIBRARY	29
TRACK & FIELD/CROSS COUNTRY-MEN	69
TRACK & FIELD/CROSS COUNTRY-WOMEN	70
TUTORING SERVICES	46
UCA ONLINE	28
UCA SPECIAL EVENTS	25
UNIVERSITY MARKETING & COMMUNICATIONS	64
UNIVERSITY POLICE	26
UNIVERSITY TESTING	28
VETERAN SERVICES	47
VOLLEYBALL-WOMEN	71

VP FINANCE & ADMINISTRATION	51
VP FOR INSTITUTIONAL ADVANCEMENT	64
VP INFORMATION TECHNOLOGY	66
WAREHOUSE	54
WINDGATE CENTER	43
WOMENS STRENGTH TRAINING	68



201 Donaghey Avenue • Conway, Arkansas 72035 • uca.edu