## University of Central Arkansas™



**Operating Budget 2016-2017** 

#### On the cover: Greek Village Phase I

In the fall of 2015, almost a century after its first fraternity was founded, University of Central Arkansas opened the doors of Greek Village. Phase I includes five two-story sorority houses and a community building to house four National Pan-Hellenic Council (NPHC) chapters. The complex is located on the corner of College and Donaghey, between Donaghey and Western Avenues. The project was funded with a \$13.8 million bond.

Each residence is approximately 10,400 sf which includes a 1,500 sf chapter room. Each building houses 32 students, and includes a large gathering space, full kitchen, study room, formal parlor, and laundry room, in addition to the chapter room.

The 4,500 sf NPHC building accommodates four women's chapters, each with their own 750 sf chapter room. The building also has a kitchenette, restrooms, lobby area and a spacious patio.

With red brick Colonial Georgian architecture consistent with the rest of campus, the new location will create an attractive gateway to the northeast corner of campus.







### Letter to the Board of Trustees

Student Tuition & Fees	SF1-SF7
Operating Budget, FY 2016-2017	1-24
Salaries	25-88
Index to Salaries	i-1– i-6



June 1, 2016

#### Members of the Board of Trustees:

The administration presents the University of Central Arkansas Operating Budget for fiscal year 2017 (July 1, 2016-June 30, 2017).

This operating budget has been prepared based on the following:

- (a) Approval of a **4.25%** increase in undergraduate mandatory student tuition and fees, which includes a \$1 increase in the Athletic Fee, for the next academic year as set forth in the schedule of tuition and fees presented pursuant to Board Policy 630;
- (b) Undergraduate enrollment (on a full-time equivalent basis) remains flat based on FY 15;
- (c) State Appropriations grew by \$233,353 due to an increase in the Education Excellence Trust Fund (EETF) allocation. The Revenue Stabilization Act (RSA) funding includes \$531,147 which was moved from category "B1" to "A", but currently remains in a budgeted contingency;
- (d) Increase in room rates of 4% and board rates of 5%;
- (e) Reallocated E&G funds of \$602,349; and
- (f) Budgeted contingencies were left whole to guard against enrollment shortfall and to address unexpected opportunities or challenges.

The budget totals \$182,536,464 and is an increase of \$5,105,862 or 2.88% from the current revised base budget.

The departmental expense budgets are generally held to the same levels as the prior fiscal year (FY16) with a few strategic exceptions and reallocations to fund an additional 1% on the proposed 2% COLA for faculty and non-classified employees. A salary reserve has been added should the Governor allow a COLA for classified employees.

One of the primary objectives in preparing the operating budget is to address priorities identified by the strategic budgeting process while continuing the effort to retain adequate reserves.

Based upon the priorities established by the Strategic Budget Advisory Committee (SBAC) and working with the University's Strategic Plan, the following items have been partially funded:

- Cost-of-Living Adjustment of 2% for faculty and non-classified employees. A reserve has been established for classified employees should the Governor allow for this increase. (SBAC priority 1);
- Replenishment of reserves (SBAC priority 5); and
- Four (4) Tier I faculty positions (SBAC priority 8)

#### Major Components of Sources

- A. The Educational & General ("E&G") Tuition and Fee budget comprises 43.51% of the total budgeted revenue and is based on stable enrollment. The total increase in undergraduate Tuition and Fees is 4.25% or \$335.40 per year. While adjusting graduate fully online program tuition to make it more comparable to the regular graduate online rate is included in the change in the schedule of fees, this revenue is not calculated in the base budget due to the unknown impact of the change.
- B. The State Appropriation budget represents 31.83% of the total budgeted revenue and is comprised of Revenue Stabilization Act (RSA) of \$53,114,705 and Educational Excellence Trust Fund (EETF) receipts of \$4,983,575. The RSA funding of \$531,147 previously placed in B1 has been released to A for FY17. This currently remains in a budgeted contingency reserve.
- C. The major revenue sources in the auxiliary operation of the University are from Housing and Food Services. The proposed rates for room and board increased by 4.00% and 5.00% respectively. The combined annual financial impact to the student for Room and Board is \$266.

#### **Major Components of Uses**

- A. Salaries and benefits together make up 57.48% of the operating budget for E&G and Auxiliary, which is consistent with industry standards. This budget includes a cost of living adjustment of 2% for faculty and non-classified employees. A reserve has been established to provide classified employees with a 2% COLA should it be allowed by the Governor. The budget also includes \$250,000 for increases related to faculty promotions and advancement and \$343,233 to fund four faculty positions.
- B. Maintenance and Operation (M&O) makes up 17.39% of the operating budget and includes increases in professional development of \$250,000, technology maintenance contracts of \$400,000, Aramark contract, replenishment of reserves, and other smaller adjustments.

- C. Scholarships and waivers constitute 13.38% of the budget. This percentage is not the same number as required under Arkansas law (referred to as the 20% rule). The budgeted scholarships helps ensure the University remains competitive in scholarship offerings, while still meeting the requirements of state law on institutional scholarship expenditures.
- D. Debt service comprises 6.67% of the University's operating budget and increased by \$790,079 relating to Donaghey Hall, Conway Corporation Center for Sciences, and various other debt service adjustments.

Respectfully Submitted

Diane D. Newton

Vice President for Finance and Administration

Viane Newton



# CENTRAL ARKANSAS

2016-2017

**Student Tuition & Fees** 

### UNIVERSITY OF CENTRAL ARKANSAS

#### **BOARD POLICY 630 Fee Schedule**

#### 2016-2017

201		2010-	2017	
UNDERGRADUATE FALL/SPRING		Per Hour	15 Hrs.	
<b>General Registration</b>			207.43	3,111.45
Athletic			18.00	270.00
Student Center			4.25	63.75
Facilities Fee			12.50	187.50
HPER/Rec			9.12	136.80
Fine/Performing Arts			2.00	30.00
Cooperative Education	n		0.50	7.50
Technology			7.50	112.50
Library			3.00	45.00
Writing/Retention			0.35	5.25
SAB			1.59	23.85
Activity Fee	Sem			15.50
Publicaton	Sem			6.00
Radio Station	Sem			5.00
Access and Security	Sem			27.00
Health Service	Sem			65.00
Total Per Hour and Pe	er Sem		266.24	4,112.10
Out-of-State (Note 1)			207.43	3,111.45
			4=0.6=	<b></b>
Out-of-State Total			473.67	7,223.55

UNDERGRADUATE SUMMER		Per Hour	15 Hrs.	
Per Hour Fees				
General Registration		207.43	3,111.45	
Athletic		18.00	270.00	
Student Ctr/Recreation		4.25	63.75	
Facilities Fee		12.50	187.50	
HPER		9.12	136.80	
Fine/Performing Arts		2.00	30.00	
Cooperative Education		0.50	7.50	
Technology		7.50	112.50	
Library		3.00	45.00	
Writing/Retention		0.35	5.25	
SAB (Student Activity Board)		1.59	23.85	
Total Per Hour		266.24	3,993.60	
		Full Term		
Per Semester/Term Fees	May	& 10-Week	Summer 1	Summe
Access & Security (Note 2)	15.00	15.00	15.00	15.
Health Services (Note 3)	32.50	65.00	32.50	32.
Student Activity	3.50	3.50	3.50	3.

#### 2016-2017

51.00 83.50 51.00 51.00

ONLINE UG FALL/SPRING	Per Hour	15 Hrs.
Online Registration	207.43	3,111.45
Online Fee	83.81	1,257.15
Access and Security Sem		27.00
Health Service Sem		65.00
Total Per Hour and Per Sem	291.24	4,460.60

Total Per Semester/Term Fees

2	^	4	7
Z	u	ш	. /

ONLINE UG SUMMER		Per Hour	15 Hrs.	
Per Hour Fees				
Online Registration		207.43	3,111.45	
Online Fee		83.81	1,257.15	
Total Per Hour		291.24	4,368.60	
Des Community of Transport	<b>D.</b> 0 -	Full Term	6	6
Per Semester/Term Fees	May	& 10-Week		_
Access & Security (Note 2)	15.00	15.00	15.00	15.00
Health Services (Note 3)	32.50	65.00	32.50	32.50
Total Per Semester/Term Fees	47.50	80.00	47.50	47.50

#### 2016-2017

		2016-2	2017
GRADUATE FALL/S	PRING	Per Hour	12 Hrs.
<b>General Registration</b>		255.23	3,062.76
Athletic		18.00	216.00
Student Center		4.25	51.00
Facilities Fee		12.50	150.00
HPER/Rec		9.12	109.44
Fine/Performing Arts		2.00	24.00
Technology		7.50	90.00
Library		3.00	36.00
Writing/Retention		0.35	4.20
SAB		1.59	19.08
Activity Fee	Sem		15.50
Publicaton	Sem		6.00
Radio Station	Sem		5.00
Access and Security	Sem		27.00
Health Service	Sem		65.00
Total Per Hour and Pe	er Sem	313.54	3,880.98
Out-of-State (Note 1)		255.23	3,062.76
Out-of-State Total		568.77	6,943.74

2	^	4	_
Z	U	1	. /

GRADUATE SUMMER	Per Hour	12 Hrs.
Per Hour Fees		
General Registration	255.23	3,062.76
Athletic	18.00	216.00
Student Ctr/Recreation	4.25	51.00
Facilities Fee	12.50	150.00
HPER	9.12	109.44
Fine/Performing Arts	2.00	24.00
Technology	7.50	90.00
Library	3.00	36.00
Writing/Retention	0.35	4.20
SAB (Student Activity Board)	1.59	19.08
Total Per Hour	313.54	3,762.48

#### **Full Term**

Per Semester/Term Fees	May	& 10-Week	Summer 1	Summer 2
Access & Security (Note 2)	15.00	15.00	15.00	15.00
Health Services (Note 3)	32.50	65.00	32.50	32.50
Student Activity	3.50	3.50	3.50	3.50
				_
Total Per Semester/Term Fees	51.00	83.50	51.00	51.00

#### 2016-2017

ONLINE GRAD FALL/SPRING	Per Hour	12 Hrs.
Online Registration	255.23	3,062.76
Online Fee	83.31	999.72
Access and Security Sem		27.00
Health Service Sem		65.00
Total Per Hour and Per Sem	338.54	4,154.48

2	^	4	_
Z	U	1	. /

ONLINE GRAD SUMMER		Per Hour	12 Hrs.	
Per Hour Fees				
Online Registration		255.23	3,062.76	
Online Fee		83.31	999.72	
Total Per Hour		338.54	4,062.48	
		Full Term		
Per Semester/Term Fees	May	& 10-Week	Summer 1	Summer 2
Access & Security (Note 2)	15.00	15.00	15.00	15.00
Health Services (Note 3)	32.50	65.00	32.50	32.50
Total Per Semester/Term Fees	47.50	80.00	47.50	47.50

#### 2016-2017

3,350.00

	2010	2017
GRADUATE FULLY ONLINE PROGRAMS	Per Hour	12 Hrs.
Graduate Fully Online Program Registration	300.00	3,600.00

The eligible Program List can be found at the following link <a href="http://uca.edu/academicaffairs/files/2015/04/uca-dedis-20152016.pdf">http://uca.edu/academicaffairs/files/2015/04/uca-dedis-20152016.pdf</a>

**GEP Flat Rate** 

2016-2	2017
Per Hour	12 Hrs.
	7,850.00
<b>20</b> 1	17
Per Hour	6 Hrs.
	201

#### **UNIVERSITY OF CENTRAL ARKANSAS**

#### **BOARD POLICY 630 Fee Schedule**

#### **Explanatory Notes:**

Note 1 - Out-of-state fees are waived for:

- Students residing in University housing (housing owned or leased by the Unviersity)
- Full-time students receiving a full tuition scholarship provided by unrestricted funds of the University (State Statute 6-82-103)
- UCA graduates who are dues paying members of the UCA Alumni Association
- Children or grandchildren (age 26 or under) of UCA graduates who are dues paying members of the UCA Alumni Association
- Students who are members or dependents of members of the armed forces stationed in the State of Arkansas pursuant to military orders as stated in State Statute 6-60-205
- Students who are veterans or dependents of veterans where: 1) the veteran was discharged no more than 3 years prior to enrollment, after a period of service of at least 90 days, and 2) the veteran is using VA education benefits under the Montgomery GI Bill (Chapter 30) or the veteran or dependent is using benefits under the Post 9/11 GI Bill (Chapter 33), and 3) the veteran resides in the state in which the institution is located while the student is attending (pursuant to military orders as stated in the Veterans Access, Choice, and Accountability Act of 2014 (HR 3230))
- Undergraduate students whose permanent address is in one of the counties contiguous to the State of Arkansas identified in relation to ACA 6-60-303 and 19-5-1076 which established the Higher Education Tuition Adjustment Fund
- Graduate students whose permanent address is in one of the states contiguous to the State of Arkansas (Texas, Oklahoma, Missouri, Tennessee, Mississippi, and Louisiana)
- Graduate students who have a full-time graduate assistantship
- Courses offered online
- Courses offered during the summer

Undocumented students pay out-of-state tuition unless they live in university housing.

There may be exceptions/modifications for international students pursuant to a contract with another entity.

- Note 2 The maximum Access & Security fee is \$15 for summer
- Note 3 The maximum Health Services fee is \$65 for summer

Course, lab, and department fees are not included and vary per individual class schedule.



### Housing & Residence Life 2016 - 2017 Room and Board Rates

HOUSING ROOM OPTIONS AND RATES		
TIER 1:	Double Per Semester	Single Per Semester
Arkansas (STEM), Bernard, Carmichael, Conway, Hughes (EDGE),		
Short/Denney (The Stars), State	\$1,738.00	\$2,595.00
*Farris Hall and New Hall (Singles Only)	·	
TIER 2:		
Bear Hall and Baridon Hall	\$1,850.00	\$2,707.00
TIER 3:		
Stadium Park, Oak Tree, Georgetown	\$1,960.00	\$2,865.00
TIER 4:		
Bear Village, Torreyson, Erbach, Greek Village		
*Donaghey Hall and Western Heights Double Only	\$2,078.00	\$2,980.00
Deluxe Singles:		•
Donaghey Hall Single, Western Heights Single, and Bear Village		
Deluxe Single	N/A	\$3,120.00
PDEAK TERM HOUGING		
BREAK TERM HOUSING	Double Room	Cinala Baam
WINTER Break Residence Hall + Meal Plan	\$744.00	Single Room \$1,012.00
Meal Plan Only for Apartments, Greek Village, and Donaghey	\$425.00	\$425.00
incurrian only for Aparements, creek thingse, and bondshey	7 1-0100	Ţ 1
SPRING Break	Double Room	Single Room
Residence Hall + Meal Plan	\$268.00	\$358.00
Meal Plan Only for Apartments, Greek Village, and Donaghey	\$162.00	\$162.00
2017 SUMMER Housing	Double Room	Single Room
May Intercession - May 6 - June 2 for current Spring 2017 residents only	\$405.00	\$621.00
Summer I and Summer II (per 5 week term)	\$451.00	\$623.00
August Intercession - August 12 - August 19 for returning to Fall 2017 only	\$105.00	\$161.00
MEAL PLAN OPTIONS AND RATES PER SEMESTER		
Residence Hall Meal Plans:		Per Semester:
15 meals per week + \$100 Dining Dollars		\$1,386.00
Total Access in the cafeteria + \$50 Dining Dollars		\$1,386.00
220 Block + \$50 Dining Dollars		\$1,538.00
140 Block + \$160 Dining Dollars		\$1,538.00
Seniors Only- 75 Block + \$500 Dining Dollars		\$1,423.00
Apartment, Greek Village, Donaghey Hall ONLY Meal Plans:		
\$650 Dining Dollars (+ \$30 Bonus DD)		\$650.00
\$800 Dining Dollars (+ \$40 Bonus DD)		\$800.00
\$950 Dining Dollars (+ \$50 Bonus DD)		\$950.00



# CENTRAL ARKANSAS

2016-2017

**Operating Budget** 



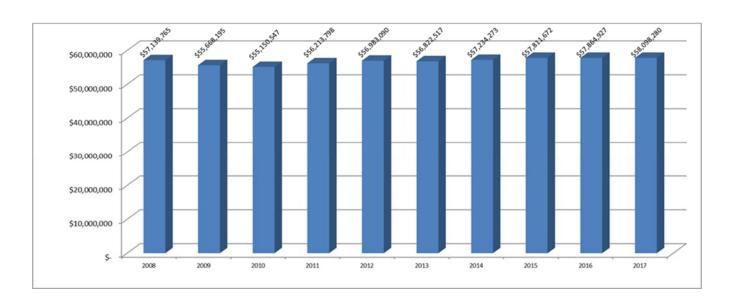
### **Operating Budget**



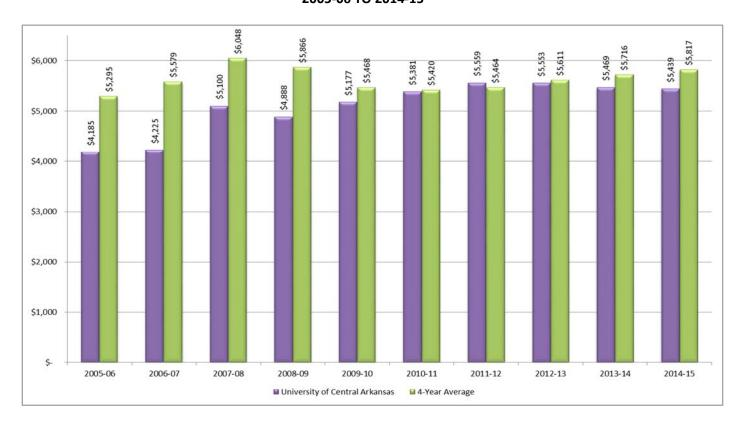
### **Table of Contents**

Income & Expense Summary & Charts	1-8
Income & Expense Detail & Charts	9-24

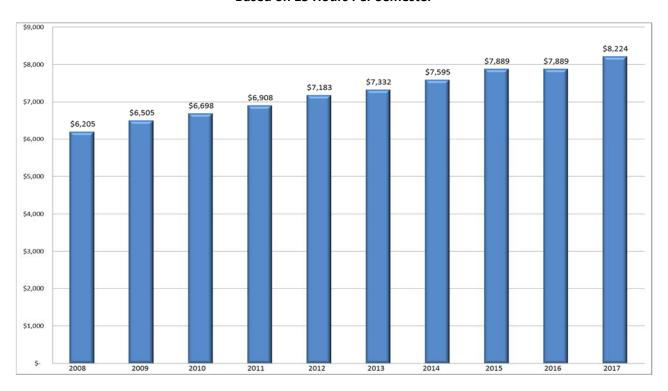
#### University of Central Arkansas RSA & Educational Excellence FY08- FY17



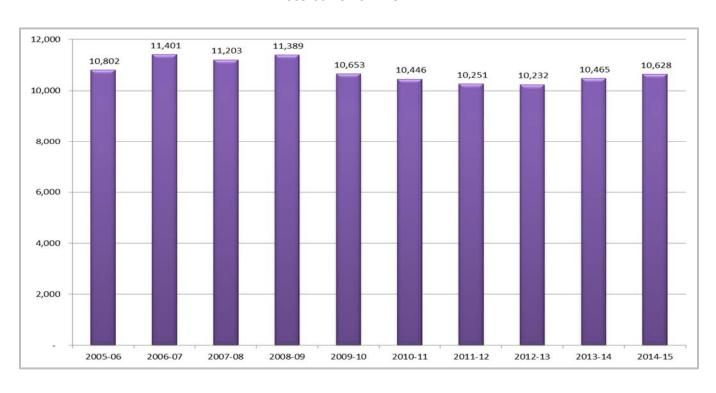
#### University of Central Arkansas State Funding Per Annualized FTE 2005-06 TO 2014-15



### UCA Annualized Tuition/Fees, FY08-FY17 Based on 15 Hours Per Semester



## University of Central Arkansas Annualized Full-time Equivalent Enrollment (FTE) 2005-06 TO 2014-15

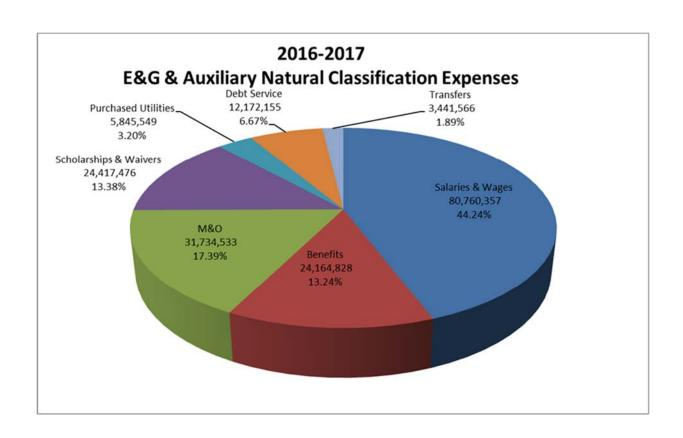


# University of Central Arkansas Operating Budget FY17 Compared to FY16

					%	% of
		FY16 Revised Base	FY17 Budget	Change	Change	Budget
1	Tuition & Fees	76,688,620	79,416,860	2,728,240	3.56%	43.51%
2	Appropriations	57,864,927	58,098,280	233,353	0.40%	31.83%
3	Sales & Services	281,500	281,500	-	0.00%	0.15%
4	Organized Activities	250,000	250,000	-	0.00%	0.14%
5	Grants & Contracts	145,000	145,000	-	0.00%	0.08%
6	Other Sources	1,200,000	1,200,000	-	0.00%	0.66%
7	Total E&G Revenue	136,430,047	139,391,640	2,961,593	2.17%	76.36%
8	Auxiliary Income	41,000,555	43,144,824	2,144,269	5.23%	23.64%
9	Total Income	177,430,602	182,536,464	5,105,862	2.88%	100.00%
10	Salaries & Wages	78,895,148	80,760,357	1,865,209	2.36%	44.24%
11	Benefits	23,574,636	24,164,828	590,192	2.50%	13.24%
12	M&O	31,060,227	31,734,533	674,306	2.17%	17.39%
13	Scholarships & Waivers	24,118,443	24,417,476	299,033	1.24%	13.38%
14	Purchased Utilities	5,661,319	5,845,549	184,230	3.25%	3.20%
15	Debt Service	11,382,076	12,172,155	790,079	6.94%	6.67%
16	Transfers	2,738,753	3,441,566	702,813	25.66%	1.89%
17	Total Expenditures	177,430,602	182,536,464	5,105,862	2.88%	100.00%

#### **Notes to the Budget**

- 1 4.25% tuition and fee increase \$2,728,240
- 2 Educational Excellence increased \$233,353 and \$531,147 "B" funds were moved to "A" funds. The \$531,147 funds are being held in a contingency reserve in M&O
- Adjusted for increase in room and board rates \$1,004,599; Donaghey Hall \$626,500 and other housing revenue adjustments \$51,750;\$1 Athletic Fee increase \$260,000 and \$191,420 increase in game guarantees
- 10-11 2% COLA for Non-classified and Faculty, which also includes qualifying Visiting Assistant Professors; A salary reserve has been added should the Governor allow a COLA for classified employees; 2% COLA Auxiliary Units; Promotions & Advancement \$250,000; 2 Engineering Professors \$209,600; 2 Stemteach Masters Teachers \$133,633; Housing 3 FT replacing 5 GAs \$110,199; 2 Skilled Tradesmen Weekend Shift \$102,020; 1 Custodial Donaghey Hall \$25,383; Other Salary Adjustments within the Division's Budget \$190,550
  - Professional Development for Faculty & Staff \$250,000; Buffalo Hall Lease \$6,585; IT Maintenance Contracts \$400,000; Replenish Reserves \$138,703; Housing M&O \$42,325; Contract Food Service 3.25% increase \$209,360; Addition of Beach Volleyball \$25,700 and increase other sports according to actual; The \$531,147 funds are being held in a contingency reserve in M&O
  - 13 Addition of Beach Volleyball \$92,000 and increase Athletic scholarships budget according to actual
  - 14 Donaghey Hall \$135,000 and other increases in Housing & Food Service to bring up actual
  - 15 Donaghey Hall \$654,650, the remaining \$54,800 of CCCS Debt Service; other various debt service adjustments
  - 16 CCCS ADHE R&R \$125,000; Donaghey Hall ADHE R&R \$84,375; Housing R&R \$82,763; Food Service R&R \$347,975, Athletics \$261,112 Holding Account and adjust other auxiliary units R&R to M&O for operating expenses



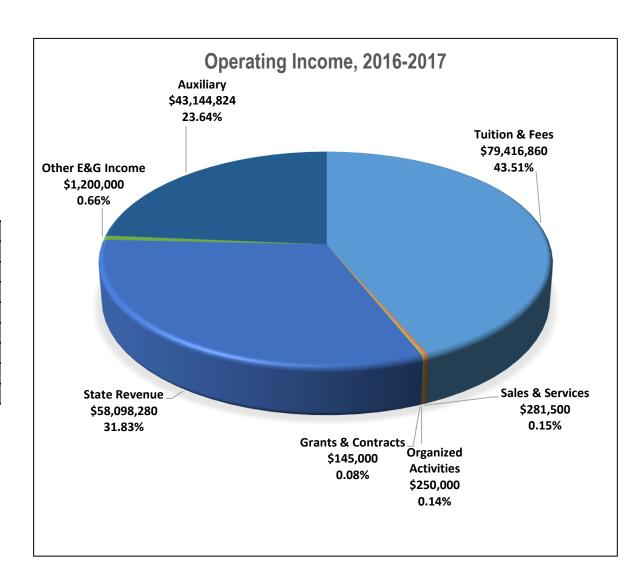
#### 2016-2017 Budget for Operating Expenses-Natural Classification

	FY16 Revised			%	% of
	Base	FY17 Budget	Change	Change	Budget
Salaries & Wages	78,895,148	80,760,357	1,865,209	2.36%	44.24%
Benefits	23,574,636	24,164,828	590,192	2.50%	13.24%
M&O	31,060,227	31,734,533	674,306	2.17%	17.39%
Scholarships & Waivers	24,118,443	24,417,476	299,033	1.24%	13.38%
Purchased Utilities	5,661,319	5,845,549	184,230	3.25%	3.20%
Debt Service	11,382,076	12,172,155	790,079	6.94%	6.67%
Transfers	2,738,753	3,441,566	702,813	25.66%	1.89%
<b>Total Expenditures</b>	177,430,602	182,536,464	5,105,862	2.88%	100.00%

# UCA 2016-2017 Budget

E & G and Auxiliary Operating Income

2016-2017 Sources Operating Income				
<b>Tuition &amp; Fees</b> \$79,416,860 43.51%				
Sales & Services	281,500	0.15%		
Organized Activities	250,000	0.14%		
Grants & Contracts	145,000	0.08%		
State Revenue	58,098,280	31.83%		
Other E&G Income	1,200,000	0.66%		
Auxiliary	43,144,824	23.64%		
TOTAL	\$182,536,464	100%		

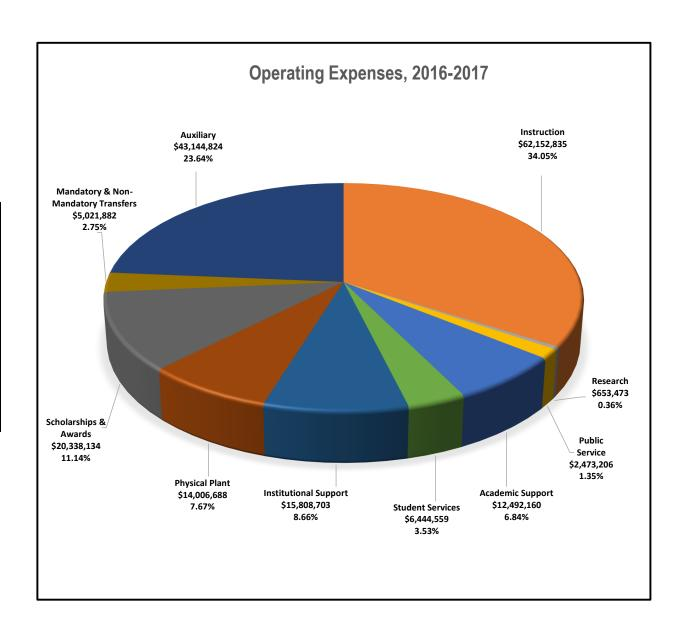


			INCREASE (	DECREASE)
	2016-2017	2015-2016	AMOUNT	PERCENT
INCOME SUMMARY				
EDUCATIONAL AND GENERAL				
Student Fees	79,416,860	76,688,620	2,728,240	$\boldsymbol{3.56\%}$
Sales & Services	281,500	281,500	-	0.00%
Organized Activities Related to Instruction	250,000	250,000	_	0.00%
Grants & Contracts	145,000	145,000	-	0.00%
State Revenues	58,098,280	57,864,927	233,353	$\boldsymbol{0.40\%}$
Other E & G Income	1,200,000	1,200,000	-	0.00%
TOTAL E & G INCOME	139,391,640	136,430,047	2,961,593	2.17%
AUXILIARY ENTERPRISES Athletics	8,111,760	7,650,340	461,420	6.03%
	, ,	, ,	,	
Housing Food Service	18,036,904 $10,069,232$	$16,807,276 \\ 9,616,011$	1,229,628 $453,221$	$7.32\% \ 4.71\%$
Student Center	1,327,650	1,327,650	400,221	0.00%
Farris Fields	150,000	150,000	_	0.00%
HPER Recreation	2,473,028	2,473,028	_	0.00%
Bookstore	390,000	390,000	_	0.00%
Student Health Services	1,768,500	1,768,500	_	0.00%
Post Office	61,250	61,250	_	0.00%
Access and Security	756,500	756,500	_	0.00%
·		,		
TOTAL AUXILIARY INCOME	43,144,824	41,000,555	2,144,269	5.23%
GRAND TOTAL INCOME	182,536,464	177,430,602	5,105,862	2.88%

# UCA 2016-2017 Budget

#### **E & G and Auxiliary Operating Expenses**

2016-2017 Operating Expense				
Instruction	\$62,152,835	34.05%		
Research	653,473	0.36%		
Public Service	2,473,206	1.35%		
Academic Support	12,492,160	6.84%		
Student Services	6,444,559	3.53%		
Institutional Support	15,808,703	8.66%		
Physical Plant	14,006,688	7.67%		
Scholarships & Awards	20,338,134	11.14%		
Mandatory & Non-				
Mandatory Transfers	5,021,882	2.75%		
Auxiliary	43,144,824	23.64%		
TOTAL	\$182,536,464	100.00%		



			INCREASE (DEC	CREASE)
	2016-2017	2015-2016	AMOUNT P	ERCENT
EXPENSE SUMMARY				
EDUCATIONAL AND GENERAL				
Instruction	62,152,835	61,014,886	1,137,949	1.87%
Research	653,473	647,726	5,747	$\boldsymbol{0.89\%}$
Public Service	2,473,206	2,470,558	2,648	0.11%
Academic Support				
Library	3,506,446	3,593,241	(86,795)	-2.42%
Museums and Galleries	106,040	103,567	2,473	$\boldsymbol{2.39\%}$
Organized Activities	370,585	355,435	15,150	$\boldsymbol{4.26\%}$
Other Academic Support	8,509,089	8,211,314	297,775	3.63%
Student Services	6,444,559	6,282,643	161,916	$\boldsymbol{2.58\%}$
Institutional Support	15,808,703	14,870,613	938,090	6.31%
Physical Plant		• •	•	
Operation & Maintenance	10,900,410	10,817,302	83,108	0.77%
Utilities	3,106,278	3,106,223	55	0.00%
Scholarships and Awards	20,338,134	20,332,641	5,493	0.03%
Mandatory Transfers	4,059,650	3,813,523	246,127	$\boldsymbol{6.45\%}$
Non-Mandatory Transfers	962,232	810,375	151,857	18.74%
TOTAL E & G EXPENSES	139,391,640	136,430,047	2,961,593	2.17%
AUXILIARY ENTERPRISES				
Athletics	8,111,760	7,650,340	461,420	6.03%
Housing	18,036,904	16,807,276	1,229,628	7.32%
Food Service	10,069,232	9,616,011	453,221	4.71%
Student Center	1,327,650	1,327,650	-	0.00%
Farris Fields	150,000	150,000	_	0.00%
HPER Recreation	2,473,028	2,473,028	_	0.00%
Bookstore	390,000	390,000	-	0.00%
Student Health Services	1,768,500	1,768,500	-	0.00%
Post Office	61,250	61,250	_	0.00%
Access & Security	756,500	756,500	-	0.00%
TOTAL AUXILIARY EXPENSES	43,144,824	41,000,555	2,144,269	5.23%
GRAND TOTAL EXPENSES	182,536,464	177,430,602	5,105,862	2.88%

			INCREASE (	DECREASE)
	2016-2017	2015-2016	AMOUNT	PERCENT
INCOME DETAIL				
EDUCATIONAL AND GENERAL				
STUDENT FEES				
Registration Fees	57,865,524	55,137,284	2,728,240	$\boldsymbol{4.95\%}$
Online Tuition	5,318,302	5,318,302	=	0.00%
Concurrent Credit Fees	500,000	500,000	=	0.00%
Out of State Fees	4,916,726	4,916,726	-	0.00%
Facilities Fees	3,669,500	3,669,500	=	0.00%
Performing Arts Fees	485,546	485,546	=	0.00%
Cooperative Education Fees	132,813	132,813	=	0.00%
Tuition Payment Plan	76,000	76,000	=	0.00%
Technology Fee	2,660,784	2,660,784	-	0.00%
Online Technology Fees	300,000	300,000	=	0.00%
Library Fee	853,074	853,074	=	0.00%
Writing & Retention Fee	94,500	94,500	-	0.00%
Applied Music Fees	25,925	25,925	-	0.00%
Division of Outreach & Community Engagement				
OCE Non-Credit	273,933	273,933	-	0.00%
Late Registration Fees	50,200	50,200	-	0.00%
Coll of Health and Behav Sci Fee	330,668	330,668	-	0.00%
Coll of Nat Science and Math Fee	420,614	420,614	-	0.00%
Coll of Business Fee	390,000	390,000	-	0.00%
Coll of Health and Behav Sci Lab Fee	288,600	288,600	-	0.00%
Coll of Nat Science and Math Lab Fee	190,000	190,000	-	0.00%
Honors College Participant Fees	80,000	80,000	-	0.00%
Graduation Fees	66,375	66,375	-	0.00%
International Student Activity/Adm Fee	387,776	387,776	-	0.00%
Teacher Education Candiate Fees	40,000	40,000	-	0.00%
Student Activity Fees	933,010	933,010	-	0.00%
Less Transfer/Student Government Assoc	(933,010)	(933,010)	-	0.00%
TOTAL STUDENT FEES - NET	79,416,860	76,688,620	2,728,240	3.56%
SALES AND SERVICES				
VA Reporting Fee	4,000	4,000	=	0.00%
Reynolds Performance Hall Ticket Sales	254,481	254,481	=	0.00%
Theatre Receipts	6,667	6,667	_	0.00%
Music Receipts	6,667	6,667	_	0.00%
M&R Proceeds	9,685	9,685	=	0.00%
TOTAL SALES AND SERVICES	281,500	281,500	-	0.00%
	202,000	=01,000		0.0070

	2016-2017	2015-2016	INCREASE (E AMOUNT	PERCENT
EDUCATIONAL AND GENERAL INCOME - CONT.				
	NT.			
ORGANIZED ACTIVITIES RELATED TO INSTRUCTION		1 909		0.00%
Special Education Clinic	1,383	1,383	-	
Reading Center	1,170	1,170	-	0.00%
Communication Science & Disorders Clinic	13,637	13,637	-	0.00%
Community School of Music	91,603	91,603	-	0.00%
Community Language School	25,000	25,000	-	0.00%
Child Study Center	117,207	117,207	-	0.00%
TOTAL ORGANIZED ACTIVITIES	250,000	250,000	-	0.00%
GRANTS & CONTRACTS	145,000	145,000		0.00%
GRANTS & CONTRACTS	140,000	140,000	-	0.0070
STATE REVENUES	58,098,280	57,864,927	233,353	0.40%
SIMIE REVERCES	90,030,200	91,004,021	200,000	0.1070
OTHER E & G INCOME				
E & G Building Rentals	83,183	83,183	_	0.00%
Collection Fees	340,000	340,000	_	0.00%
Traffic Fines	261,097	261,097		0.00%
Technology Revenue	145,461	145,461	_	0.00%
Miscellaneous	370,259	370,259	-	0.00%
TOTAL OTHER E & G INCOME			-	
TOTAL OTHER E & GINCOME	1,200,000	1,200,000	-	0.00%
TOTAL EDUCATIONAL & GENERAL INCOME	139,391,640	136,430,047	2,961,593	2.17%
TO THE EDUCATION IN A GENERAL INCOME	100,001,010	100,100,011	2,001,000	2.170

INCOME DETAIL	2016-2017	2015-2016	INCREASE (DI AMOUNT F	ECREASE) PERCENT
AUXILIARY ENTERPRISES				
ATHLETICS				
Athletic Fees	5,276,000	5,016,000	260,000	5.18%
UCA Foundation Transfers	175,760	175,760	-	0.00%
Ticket Sales/Transfers	460,000	460,000	-	0.00%
NCAA Conference Revenue Share	955,000	950,000	5,000	0.53%
Game Guarantees	925,000	733,580	191,420	$\boldsymbol{26.09\%}$
Special Events/Royalties	115,000	115,000	=	0.00%
Sky Box Rentals	205,000	200,000	5,000	2.50%
TOTAL ATHLETICS	8,111,760	7,650,340	461,420	6.03%
HOUSING				
Sales and Services	444,000	439,000	5,000	1.14%
Rent	15,331,640	14,108,512	1,223,128	8.67%
BearCard	21,500	20,000	1,500	$\boldsymbol{7.50\%}$
Retirement Center	2,239,764	2,239,764	-	0.00%
TOTAL HOUSING	18,036,904	16,807,276	1,229,628	7.32%
FOOD SERVICE	10,069,232	9,616,011	453,221	4.71%
STUDENT CENTER				
Student Center Fees	1,243,500	1,243,500	-	0.00%
Commissions	84,150	84,150	-	0.00%
TOTAL STUDENT CENTER	1,327,650	1,327,650	-	0.00%

	2016-2017	2015-2016	INCREASE (DECREASE) AMOUNT PERCENT
AUXILIARY ENTERPRISES INCOME - CONT.			
FARRIS FIELDS	150,000	150,000	- 0.00%
HPER RECREATION	2,473,028	2,473,028	- 0.00%
BOOKSTORE	390,000	390,000	- 0.00%
STUDENT HEALTH SERVICES	1,768,500	1,768,500	- 0.00%
POST OFFICE	61,250	61,250	- 0.00%
ACCESS AND SECURITY	756,500	756,500	- 0.00%
TOTAL AUXILIARY ENTERPRISES INCOME	43,144,824	41,000,555	2,144,269 5.23%
GRAND TOTAL INCOME	182,536,464	177,430,602	5,105,862 2.88%

			GA/Student	2016-2017 Supplies	Capital			2015-2016	% Change
	Salaries	Fringes	& Extra Help	& Services	Equipment	Transfers	TOTAL	Total	Previous Year
EXPENSE DETAIL			•						
EDUCATIONAL & GENERAL									
INSTRUCTION									
NATURAL SCIENCES & MATHEMATICS									
Math and Science Start-Up	-	-	-	97,000	-	-	97,000	97,000	0.00%
Math and Science Lab Fee	-	-	-	28,442	-	-	28,442	28,442	0.00%
Biology	2,114,193	655,400	32,777	160,913	-	-	2,963,283	2,864,882	3.43%
Chemistry	1,137,669	352,677	19,142	110,522	-	-	1,620,010	1,530,541	5.85%
Mathematics	1,327,503	411,526	7,322	21,128	-	-	1,767,479	1,713,242	3.17%
Physics & Astronomy	760,980	235,904	14,780	62,505	-	-	1,074,169	1,054,629	1.85%
Computer Science	1,188,981	368,584	8,364	12,271	20,000	-	1,598,200	1,337,532	19.49%
TOTAL NATURAL SCIENCES & MATH	6,529,326	2,024,091	82,385	492,781	20,000	-	9,148,583	8,626,268	6.05%
1.1D2D4.1.4D#G									
LIBERAL ARTS	<b>4.5</b> 200	47.000					100.000	210 200	0.500/
Part-time Teaching	147,200	45,632	-	-	-	-	192,832	213,268	-9.58%
English	1,124,718	348,663	1,800	20,666	-	-	1,495,847	1,691,885	-11.59%
World Languages, Literatures & Cultures	1,053,808	326,680	14,213	21,110	-	-	1,415,811	1,368,931	3.42%
History	1,089,831	337,848	3,678	30,767	-	-	1,462,124	1,593,606	$-8.25\% \\ 2.31\%$
Philosophy & Religion	736,907	228,441	1,391	10,663	-	-	977,402	955,305	
Political Science Sociology, Criminology and Anthropology	775,571 700,074	240,427 $217,023$	5,046 $1,778$	10,220 $11,823$	-	-	1,031,264 930,698	943,013 939,992	9.36% -0.99%
Geography	477,365	147,983	1,778 6,333	11,823 16,865	-	-	,	716,556	-0.99% -9.49%
Geography TOTAL LIBERAL ARTS	6,105,474	1,892,697	34,239		-	-	648,546	8,422,556	-3.18%
TOTAL LIBERAL ARTS	6,105,474	1,892,697	34,239	122,114	-	-	8,154,524	8,422,556	-3.18%
FINE ARTS & COMMUNICATION									
Film, Theatre, & Creative Writing	1,327,497	411,524	11,313	65,642	-	-	1,815,976	1,664,507	9.10%
Drama	2,600	806	25,033	19,854	-	-	48,293	48,293	0.00%
Art	1,093,688	339,043	19,483	45,039	-	-	1,497,253	1,466,362	2.11%
Music	2,058,102	638,012	27,014	16,222	-	-	2,739,350	2,703,522	1.33%
Writing, Communication, Public Relations, Journalism	1,885,365	584,463	10,404	37,486	-	-	2,517,718	1,795,512	40.22%
Writing Center	-	-	-	47,250	-	-	47,250	47,250	0.00%
Dept. of Communication	-	-	-	-	-	-	-	887,509	-100.00%
Band/Symphony/Choral/Special Music/Pep Band	-	-	49,000	21,394	-	-	70,394	60,394	16.56%
Performing Arts Fees	-	-	-	300,339	-	-	300,339	300,339	0.00%
TOTAL FINE ARTS & COMMUNICATION	6,367,252	1,973,848	142,247	553,226	-	-	9,036,573	8,973,688	0.70%
HEALTH & BEHAVIORAL SCIENCES									
Part-time Teaching	880,939	273,091	_	_	_	-	1,154,030	1,036,130	11.38%
Dept of Communication Science & Disorders	988,794	306,526	5,045	62,495	_	-	1,362,860	1,466,198	-7.05%
Exercise and Sports Science	1,104,722	342,464	11,289	58,360	-	-	1,516,835	1,492,427	1.64%
Family & Consumer Sciences	661,104	204,942	3,311	67,760	-	-	937,117	946,019	-0.94%

	2016-2017								
			GA/Student	Supplies	Capital			2015-2016	% Change
	Salaries	Fringes	& Extra Help	& Services	Equipment	Transfers	TOTAL	Total	Previous Year
HEALTH & BEHAVIORAL SCIENCES - CONT.									
Psychology/Counseling	1,388,015	430,285	7,191	59,312	-	-	1,884,803	1,926,292	-2.15%
Health Sciences	784,970	243,341	4,963	63,655	-	-	1,096,929	1,052,623	4.21%
School of Nursing	1,677,005	519,871	7,901	106,887	-	-	2,311,664	2,280,337	1.37%
Nursing Graduate & Assessment	-	-	-	34,000	-	-	34,000	34,000	0.00%
Occupational Therapy	823,880	255,403	8,188	55,419	-	-	1,142,890	1,137,390	0.48%
Physical Therapy	1,324,016	410,445	9,857	134,615	-	-	1,878,933	1,849,259	1.60%
Military Science	22,487	6,971	1,529	8,760	-	-	39,747	39,747	0.00%
Physical Therapy Special	-	-	-	2,683	3,229	-	5,912	5,912	0.00%
TOTAL HEALTH & BEHAVIORAL SCIENCES	9,655,932	2,993,339	59,274	653,946	3,229	-	13,365,720	13,266,334	0.75%
BUSINESS ADMINISTRATION									
Marketing and Management	1,624,403	503,565	2,792	16,902	-	_	2,147,662	2,068,492	3.83%
Master Business Administration	67,288	20,859	-	3,500	-	-	91,647	89,919	1.92%
Economics	1,471,071	456,032	2,861	15,977	-	-	1,945,941	1,809,474	7.54%
Management Information Systems	1,076,076	333,584	2,791	12,550	-	-	1,425,001	1,394,723	2.17%
Accounting	1,240,243	384,475	3,417	14,083	-	-	1,642,218	1,615,735	1.64%
TOTAL BUSINESS ADMINISTRATION	5,479,081	1,698,515	11,861	63,012	-	-	7,252,469	6,978,343	3.93%
TDV/GLEVOV									
EDUCATION									
Dept of Elem, Literacy, & Special Educ	1,074,733	333,167	6,475	55,485	-	-	1,469,860	1,501,267	-2.09%
Teaching & Learning	1,332,886	413,195	8,000	73,641	-	-	1,827,722	1,659,861	10.11%
Candidate Services & Field Experience	128,930	39,968	5,719	82,595	-	-	257,212	255,490	0.67%
Technology Learning Center	78,832	24,438	13,567	4,897	-	-	121,734	119,709	1.69%
Leadership Studies	837,390	259,591	1,500	36,735	-	-	1,135,216	1,059,480	7.15%
NCATE	22,800	7,068	-	9,954	-	-	39,822	39,822	0.00%
TOTAL EDUCATION	3,475,571	1,077,427	35,261	263,307	-	-	4,851,566	4,635,629	4.66%
INTERNATIONAL ENGAGEMENT	390,878	121,172	9,065	91,964	_	_	613,079	607,092	0.99%
INTENSIVE ENGLISH	489,652	151,792	1,080	16,907	-	_	659,431	649,864	1.47%
LEADERSHIP PhD	160,068	49,621	_	9,925	_	_	219,614	216,305	1.53%
HONORS COLLEGE	601,892	186,587	8,549	110,180	_	_	907,208	894,883	1.38%
GRADUATE ASSISTANTS	-	-	1,273,082	-	_	-	1,273,082	1,273,082	0.00%
ACADEMIC INSTRUCTIONAL RESERVES	521,315	161,608	9,793	475,568	-	_	1,168,284	924,584	26.36%
UNIVERSITY STUDIES	-	-		1,800	_	-	1,800	1,800	0.00%
LEARNING COMMUNITIES	334,426	103,672	_	46,729	-	-	484,827	477,777	1.48%
CENTER FOR TEACHING EXCELLENCE	168,023	52,087	<u>-</u>	52,360	<u> </u>	<u>-</u>	272,470	270,195	0.84%

				2016-2017					
			GA/Student	Supplies	Capital			2015-2016	% Change
	Salaries	Fringes	& Extra Help	& Services	Equipment	Transfers	TOTAL	Total	Previous Year
SUMMER TEACHING SALARY	1,930,526	598,463	-	-	-	-	2,528,989	2,528,989	0.00%
SUMMER SCHOOL PROFITS	-	-	-	134,576	-	-	134,576	134,576	0.00%
INSTRUCTIONAL RESERVE	-	-	-	86,464	-	-	86,464	96,464	-10.37%
UNIVERSITY COLLEGE	673,613	208,820	16,468	12,389	-	-	911,290	940,493	-3.11%
TUTORING SERVICES	147,719	45,793	88,536	22,220	-	-	304,268	301,162	1.03%
OTHER CREDIT COURSES	55,300	17,143	-	173,272	-	_	245,715	256,310	-4.13%
CONCURRENT ENROLLMENT	9,700	3,007	-	10,250	-	-	22,957	22,957	0.00%
OCE NON-CREDIT	190,467	59,045	42,062	151,624	-	_	443,198	450,435	-1.61%
SERVICE LEARNING	40,800	12,648	-	12,700	-	_	66,148	65,100	1.61%
TOTAL INSTRUCTION	43,327,015	13,431,375	1,813,902	3,557,314	23,229	-	62,152,835	61,014,886	1.87%
RESEARCH									
Research Administration	103,596	32,115	-	5,782	-	-	141,493	140,052	1.03%
Academic Research	-	-	-	153,335	-	-	153,335	153,335	0.00%
Sponsored Programs Admin	124,403	38,565	-	32,018	-	-	194,986	191,845	1.64%
Research Compliance	45,329	14,052	-	3,555	-	-	62,936	61,771	1.89%
Sponsored Programs Research & Grant Development	-	-	-	100,723	-	-	100,723	100,723	0.00%
TOTAL RESEARCH	273,328	84,732	-	295,413	-	-	653,473	647,726	0.89%
PUBLIC SERVICE									
OCE Camps & Conferences	96 707	26,907	17,099	640,807			771,610	780,678	-1.16%
Arkansas Model UN	86,797	20,907	2,563	5,403	-	-	7.71,610	7,966	0.00%
Arkansas Model UN Baum Art Gallery	-	-	2,563 11,400	5,403 7,428	-	-	18,828	18,828	0.00%
•	979.000	- 50 49 4	,		-	-		,	0.00%
Reynolds Performance Hall Reynolds Hall Maintenance	252,980	78,424	19,800 18,000	652,935 630	-	_	1,004,139	998,026	0.61%
Ida Waldran Auditorium	-	-	· · · · · ·		-	-	18,630 10,600	18,630	0.00%
	-	-	8,100	2,500	-	-	.,	10,600	
Summer Theatre	-	-	-	53,405	-	-	53,405	53,405	0.00%
Opera Workshop	-	-	-	900	-	-	900	900	0.00%
Boys State	-	-	-	12,000	-	_	12,000	12,000	0.00%
Services Programs	-	-	-	1,180	-	-	1,180	1,180	0.00%
Mashburn Institute	25,000	7,750	-	24,525	-	-	57,275	57,275	0.00%
Oxford America	-	-	11,000	50,000	=	-	61,000	61,000	0.00%

			GA/Student	2016-2017 Supplies	Capital			2015-2016	% Change
	Salaries	Fringes	& Extra Help	& Services	Equipment	Transfers	TOTAL	Total	Previous Year
			Î		• •				
PUBLIC SERVICE - CONT.									
UCA STEM	98,221	30,449	-	-	-	_	128,670	126,769	1.50%
UCA Board Funds	-	-	-	40,000	-	-	40,000	40,000	0.00%
OCE Center for Community & Econ Develop	144,091	44,668	14,000	64,100	-	-	266,859	263,157	1.41%
CBA Technology Services	-	-	11,768	8,376	-	-	20,144	20,144	0.00%
TOTAL PUBLIC SERVICE	607,089	188,198	113,730	1,564,189	-	-	2,473,206	2,470,558	0.11%
ACADEMIC SUPPORT									
110111111111111111111111111111111111111									
TORREYSON LIBRARY									
Operating Expenses /Library Holdings	1,050,746	325,731	116,000	1,160,895	-	_	2,653,372	2,741,914	-3.23%
Library Usage Fee	145,438	45,086	-	662,550	-	_	853,074	851,327	0.21%
TOTAL LIBRARY	1,196,184	370,817	116,000	1,823,445	-	-	3,506,446	3,593,241	-2.42%
MUSEUMS AND GALLERIES									
Office of Archives	78,129	24,220	-	3,691	-	-	106,040	103,567	2.39%
TOTAL MUSEUMS & GALLERIES	78,129	24,220	-	3,691	-	-	106,040	103,567	2.39%
ORGANIZED ACTIVITIES									
Mass Communication Project	-	_	11,410	10,654	_	_	22,064	22,064	0.00%
Special Ed Clinic	-	_		1,383	_	_	1,383	1,383	0.00%
Communication Science Disorders Clinic	-	-	-	13,637	-	_	13,637	13,637	0.00%
Community School of Music	67,560	20,944	2,741	358	-	_	91,603	80,037	14.45%
Community Language School	-	-	-	25,000	-	-	25,000	25,000	0.00%
UCA Debate	-	-	-	9,937	-	-	9,937	9,937	0.00%
Channel 6	33,800	10,478	1,350	14,128	-	-	59,756	15,478	286.07%
Channel 6-Sports	-	-	-	-	-	-	-	42,639	-100.00%
Child Study Center	75,719	23,473	31,003	15,840	-	-	146,035	144,090	1.35%
Reading Center	-	-	-	1,170	-	-	1,170	1,170	0.00%
TOTAL ORGANIZED ACTIVITIES	177,079	54,895	46,504	92,107	-	-	370,585	355,435	4.26%
OTHER ACADEMIC SUPPORT									
Dean of Graduate School	174,397	54,063	7,223	21,785	_	_	257,468	256,027	0.56%
Office of Student Success	168,886	52,355	25,167	47,500	-	-	293,908	264,812	10.99%
Athletic Academic Advising	101,885	31,583	9,000	11,994	-	-	154,462	153,219	0.81%
Audio Visual	39,416	12,219	26,991	6,706	17,834	-	103,166	98,544	4.69%
Dean of Natural Sciences/Mathematics	337,473	104,617	5,054	46,251	-	-	493,395	488,355	1.03%
Dean of Liberal Arts	262,020	81,226	4,607	18,376	-	-	366,229	360,283	1.65%
Dean of Fine Arts/Communication	286,395	88,782	3,840	43,568	-	-	422,585	416,535	1.45%

			GA/Student	2016-2017 Supplies	Capital			2015-2016	% Change
	Salaries	Fringes	& Extra Help	& Services	Equipment	Transfers	TOTAL	Total	Previous Year
				00.000.000	- quapass				
OTHER ACADEMIC SUPPORT - CONT.									
Dean of Health & Behavioral Sciences	255,828	79,307	8,200	11,349	-	-	354,684	348,166	1.87%
Dean of Business	345,495	107,103	7,075	68,192	-	-	527,865	521,825	1.16%
Dean of Education	242,255	75,099	20,758	38,949	-	-	377,061	486,944	-22.57%
Academic Advising Center	897,664	278,276	33,583	12,905	-	-	1,222,428	1,120,317	9.11%
OCE Administration	390,248	120,977	42,317	95,574	-	-	649,116	629,715	3.08%
Computer Charge/Support - Instructional Depts	-	-	-	2,306,823	-	_	2,306,823	2,064,817	11.72%
Associate Provost	398,593	123,564	-	1,259	-	_	523,416	503,546	3.95%
Office of Assessment	80,000	24,800	-	10,090	-	_	114,890	114,890	0.00%
Admin. Summer School	_	´-	-	15,000	-	_	15,000	15,000	0.00%
Sabbaticals	48,000	14,880	-	-	-	_	62,880	62,880	0.00%
Interview Travel	_	´-	-	50,000	-	_	50,000	50,000	0.00%
University Testing	69,255	21,469	15,414	53,228	-	_	159,366	202,134	-21.16%
General Education/Dir Exemplary Studies	40,544	12,569		1,234	-	_	54,347	53,305	1.95%
TOTAL OTHER ACADEMIC SUPPORT	4,138,354	1,282,889	209,229	2,860,783	17,834	-	8,509,089	8,211,314	3.63%
	, ,	, - ,	,	,,	.,		.,,.	-, ,-	
TOTAL ACADEMIC SUPPORT	5,589,746	1,732,821	371,733	4,780,026	17,834	-	12,492,160	12,263,557	1.86%
STUDENT SERVICES									
Registrar's Office	472,718	146,543	7,013	57,750	-	-	684,024	675,269	1.30%
Admissions & Enrollment Services	788,020	244,286	-	349,309	-	-	1,381,615	1,349,351	2.39%
Catalogue & Bulletins	-	-	-	873	-	-	873	873	0.00%
Career Services	198,232	$61,\!452$	23,875	19,932	-	-	303,491	295,225	2.80%
Student Financial Aid	762,272	236,304	22,771	86,293	-	-	1,107,640	1,096,814	0.99%
Counseling Center	311,592	96,594	35,100	61,360	-	-	504,646	498,807	1.17%
Dean of Student Services	75,987	$23,\!556$	4,255	6,445	-	-	110,243	109,815	0.39%
Orientation	-	-	-	24,603	-	-	24,603	25,603	-3.91%
Intramurals	12,440	3,856	47,460	6,233	-	-	69,989	69,823	0.24%
Campus Training	54,816	16,993	7,250	29,058	-	-	108,117	107,727	0.36%
Disability Support Services	154,541	47,908	26,709	74,140	-	-	303,298	279,411	8.55%
Student Life	194,415	60,269	21,448	49,939	-	-	326,071	316,280	3.10%
Diversity and Community	91,243	28,285	48,836	44,639	-	-	213,003	211,674	0.63%
Cooperative Education Program	68,084	21,106	25,748	17,875	-	-	132,813	132,813	0.00%
Student Wellness & Development	98,382	30,498	-	15,604	-	-	144,484	131,013	10.28%
Concierge Service	-	-	-	-	-	-	-	48,501	-100.00%
Centralize Scheduling	-	-	2,000	30,000	-	-	32,000	32,000	0.00%
Student Leadership	30,600	9,486	-	9,000	-	-	49,086	49,300	-0.43%
Marketing/Recruiting	-	-	-	567,630	-	-	567,630	567,630	0.00%
Special Events/Programs	-	-	1,100	19,040	-	-	20,140	20,140	0.00%
Division Strategy	82,525	25,583	2,848	2,000	-	-	112,956	99,303	13.75%
UCA Amigo Soccer Cup Challenge	-	-	-	-	-	-	-	14,000	-100.00%
SGA-Student Government Exec Staff	-	-	14,080	-	-	-	14,080	14,080	0.00%
Student Services Reserve	-	-	-	180,548	-	-	180,548	81,018	122.85%
Veteran Services	37,564	11,645	-	4,000	-	-	53,209	52,243	1.85%
TOTAL STUDENT SERVICES	3,433,431	1,064,364	290,493	1,656,271	-	-	6,444,559	6,282,643	2.58%

		2016-2017							
			GA/Student	Supplies	Capital			2015-2016	% Change
	Salaries	Fringes	& Extra Help	& Services	Equipment	Transfers	TOTAL	Total	Previous Year
INSTITUTIONAL SUPPORT									
Board of Trustees	-	-	-	14,481	5,000	-	19,481	19,481	0.00%
President's Office	457,023	141,677	10,700	165,155	3,500	-	778,055	811,092	-4.07%
Executive Vice President & Provost	367,037	113,781	27,196	67,772	-	-	575,786	567,316	1.49%
VP for Finance & Administration	280,558	86,973	-	128,277	-	-	495,808	492,564	0.66%
VP for Student Serv & Instit Diversity	253,948	78,724	3,335	98,593	-	-	434,600	406,426	6.93%
VP for Institutional Advancement	165,000	51,150	-	5,000	-	-	221,150	219,199	0.89%
Chief of Staff	218,376	67,697	-	83,719	-	-	369,792	376,165	-1.69%
Associate VP of Institutional Diversity	166,048	51,475	16,200	12,803	-	-	246,526	244,813	0.70%
University Relations & Creative Services	631,883	195,884	-	151,033	-	-	978,800	898,495	8.94%
Background Screening	_	_	-	19,859	-	-	19,859	25,000	-20.56%
Institutional Research	228,397	70,803	1,576	7,110	_	_	307,886	240,139	28.21%
Information Technology	1,831,939	567,901	24,192	2,132,114	57,500	-	4,613,646	4,222,043	9.28%
Less Charges/Acad Support & Instruction	· -	_	_	(2,306,823)	_	_	(2,306,823)	(2,064,817)	11.72%
Office-Institutional Advancement	657,740	203,899	53,426	151,738	_	_	1,066,803	1,057,748	0.86%
Budget Office	194,109	60,174	4,442	8,078	_	_	266,803	263,162	1.38%
Grants and Contracts Accounting	77,438	24,006	4,442	1,280	_	_	107,166	105,954	1.14%
Compliance Office for Fin & Adm	61,812	19,162	10,000	2,800	_	_	93,774	92,186	1.72%
Perkins Student Loans	31,639	9,808	-	48,318	_	_	89,765	94,189	-4.70%
Purchasing	330,768	102,538	21,925	19,520	_	_	474,751	474,596	0.03%
Human Resources & Risk Management	658,109	204,014	34,028	63,110	_	_	959,261	948,899	1.09%
Employee Service Awards	-	201,011	-	3,000	_	_	3,000	3,000	0.00%
Internal Auditor	246,536	76,426	5,000	18,704	_	_	346,666	340,378	1.85%
Student Accounts	337,197	104,531	7,931	82,349	_	_	532,008	557,399	-4.56%
Financial Accounting	464,081	143,865	16,717	22,204	_	_	646,867	644,061	0.44%
Office of Alumni Relations	165,985	51,455	7,500	82,771	_	_	307,711	310,617	-0.94%
Affirmative Action	100,500	01,400	7,500	2,921	_	_	2,921	2,921	0.00%
Environmental Health & Safety Office	65,901	20,429	6,000	17,600	_	_	109,930	108,821	1.02%
Campus Mail Service	9,527	2,953	10,818	3,586	_	_	26,884	26,884	0.00%
Staff Senate	3,521	2,555	-	6,664	_	_	6,664	6.664	0.00%
Faculty Senate	_	_	4,289	2,375	_	-	6,664	6,664	0.00%
Faculty Athletic Representative	_	-	4,209	3,800	_	-	3,800	3,800	0.00%
Institutional Membership	-	-		142,016	_	-	142,016	142,016	0.00%
Commencement	-	-		50,260	_	-	50,260	50,260	0.00%
Official Functions	-	-		30,260		-	50,260	8,033	
Legal Counsel & Fees	216,340	67.065	-	11,249	-	-	- 294,654	289,118	-100.00%
	210,340	67,065	-	,	-	-	-	,	1.91%
License Fees and Collection Costs	-	-	-	11,000	-	-	11,000	11,000	0.00%
Liability Insurance	45 500	-	-	223,000	-	-	223,000	225,000	-0.89%
Copy Center	47,522	14,732	-	(63,475)	-	-	(1,221)	1,791	0.00%
Accreditation	-	-	-	95,195	-	-	95,195	95,195	0.00%
M&R Warehouse	-	-	-	3,000	-	-	3,000	6,500	-53.85%

				2016-2017					
			GA/Student	Supplies	Capital			2015-2016	% Change
	Salaries	Fringes	& Extra Help	& Services	Equipment	Transfers	TOTAL	Total	Previous Year
INSTITUTIONAL SUPPORT - CONT.									
President's House	-	-	-	5,000	-	-	5,000	5,000	0.00%
Strategic Planning Council	-	-	-	1,000	-	-	1,000	1,000	0.00%
Contingency/Miscellaneous	-	-	-	279,180	-	-	279,180	305,454	-8.60%
Staff Professional Development	-	-	-	55,000	-	-	55,000	5,000	1000.00%
Bad Debt Expense	-	-	-	130,000	-	-	130,000	130,000	0.00%
Credit Card Fees	-	-	-	310,000	-	-	310,000	310,000	0.00%
Legal Counsel Travel				2,500	-	-	2,500	2,500	0.00%
Wellness Coordinator	62,500	19,375	10,000	60,000	-	-	151,875	151,875	0.00%
Contingency Reserve	537,096	964,095	59,406	589,643	100,000	-	2,250,240	1,628,942	38.14%
TOTAL INSTITUTIONAL SUPPORT	8,764,509	3,514,592	339,123	3,024,479	166,000	-	15,808,703	14,870,613	6.31%
PHYSICAL PLANT									
OPERATION & MAINTENANCE									
Physical Plant Administration	490,632	152,096	11,987	39,453	_	_	694,168	662,771	4.74%
University Architect	400,002	102,000	11,001	16,254	_	_	16,254	16,254	0.00%
Building Maintenance	1,423,939	441,421	70,000	484,937	49,736	_	2,470,033	2,451,604	0.75%
University Police	1,604,030	497,249	21,271	72,251	6,978	_	2,201,779	2,192,644	0.42%
Custodial Care	1,541,214	477,776	20,171	119,075	14,887	_	2,173,123	2,145,425	1.29%
Grounds Maintenance	673,712	208,851	132,951	47,525	30,238	_	1,093,277	1,089,268	0.37%
Physical Plant Reserve	070,712	200,091	102,301	60,647	50,250	_	60,647	52,026	16.57%
Property Insurance	_	_	_	452,450	_	_	452,450	452,450	0.00%
Warehouse	106,265	32,942	4,000	85,082	_	_	228,289	228,289	0.00%
Moving	138,654	42,983	4,000	-	_	_	181,637	181,637	0.00%
Shuttle Bus	242,720	75,243	42,000	88,726	_	_	448,689	439,747	2.03%
Bus Repairs/Maintenance	242,120	10,240	42,000	35,000	_	_	35,000	35,000	0.00%
Deferred & Preventive Maint /Campus R & R	_	_		107,256		-	107,256	107,256	0.00%
E&G Space Rental/Facilities		_	_	113,785	_	_	113,785	107,200	6.14%
PBX	23,161	7,180	3,605	5,671	_	_	39,617	61,325	-35.40%
Motor Pool	101,053	31,326	5,005	49,228	33,000	_	214,607	214,607	0.00%
Campus Construction Projects	101,000	51,520	_	140,000	-	_	140,000	150,000	-6.67%
President's House Maintenance	_	_	_	15,000	10,000	_	25,000	25,000	0.00%
120 Elizabeth Guest House	_	_	_	5,000	10,000	_	5,000	5,000	0.00%
Funded Depreciation	_	_	_	199,799		-	199,799	199,799	0.00%
TOTAL OPERATION & MAINTENANCE	6,345,380	1,967,067	305,985	2,137,139	144,839	-	10,900,410	10,817,302	0.77%
UTILITIES									
District Cooling	_	_	_	221,497	100,000	_	321,497	321,497	0.00%
Purchased Utilities	_	<u>-</u>		2,784,781	100,000	_	2,784,781	2,784,726	0.00%
TOTAL UTILITIES	-	-	-	3,006,278	100,000	-	3,106,278	3,106,223	0.00%
TOTAL PHYSICAL PLANT	6.345.380	1.967.067	305.985	5,143,417	244.839	-	14.006.688	13,923,525	0.60%

				2016-2017					
			GA/Student	Supplies	Capital			2015-2016	% Change
	Salaries	Fringes	& Extra Help	& Services	Equipment	Transfers	TOTAL	Total	Previous Year
SCHOLARSHIPS & FEE WAIVERS									
Academic	-	-	-	13,279,896	-	-	13,279,896	13,279,896	0.00%
Band	-	-	-	419,483	-	-	419,483	419,483	0.00%
Choir	-	-	-	145,021	-	-	145,021	145,021	0.00%
Symphony	-	-	-	63,506	-	-	63,506	63,506	0.00%
Keyboard	-	-	-	27,929	-	-	27,929	27,929	0.00%
Applied Music	-	-	-	5,780	-	-	5,780	5,780	0.00%
International Music	-	-	-	34,500	-	-	34,500	34,500	0.00%
Broadcasting	-	-	-	7,500	-	-	7,500	7,500	0.00%
Theatre	-	-	-	14,993	-	-	14,993	14,993	0.00%
Art	-	-	-	22,400	-	-	22,400	22,400	0.00%
Debate Scholarships	-	-	-	16,000	-	-	16,000	16,000	0.00%
Student Senate	-	-	-	70,000	-	-	70,000	70,000	0.00%
Conway Adult Education Scholarship	-	-	-	3,000	-	-	3,000	3,000	0.00%
Misc Performing Scholarships	-	-	-	154,500	-	-	154,500	154,500	0.00%
Student With Exceptional Circumstance	-	-	-	100,000	-	-	100,000	100,000	0.00%
International Fee Waivers	-	-	-	159,000	-	-	159,000	159,000	0.00%
Scholarship & FeeWaivers Contingency	-	-	-	967,922	-	-	967,922	962,429	0.57%
Misc Scholarships & Fee Waivers	-	-	-	563,704	-	-	563,704	563,704	0.00%
Upward Bound Bridge Scholarships	_	-	-	15,000	-	-	15,000	15,000	0.00%
Intl Exchange Student Waiver	-	-	-	75,000	-	-	75,000	75,000	0.00%
Out-of-State Fee Waivers Undergrad/Grad	_	-	-	4,160,000	-	-	4,160,000	4,160,000	0.00%
Mentor Teacher Waivers	_	-	-	9,000	-	-	9,000	9,000	0.00%
Congolese Scholarship	_	-	-	24,000	-	-	24,000	24,000	0.00%
TOTAL SCHOLARSHIP/FEE WAIVERS	_	-	-	20,338,134	-	-	20,338,134	20,332,641	0.03%
FRINGE BENEFITS									
Teacher Retirement Matching	-	1,825,341	-	-	-	-	1,825,341	1,835,341	-0.54%
State Retirement Matching	-	1,443,252	-	-	-	-	1,443,252	1,428,252	1.05%
TIAA Matching	-	4,816,000	-	-	-	-	4,816,000	4,816,000	0.00%
Social Security Matching	-	5,090,000	-	-	-	-	5,090,000	5,090,000	0.00%
Unemployment Insurance	-	250,000	-	-	-	-	250,000	250,000	0.00%
Workmen's Compensation	-	225,000	-	-	-	-	225,000	225,000	0.00%
Health Insurance	-	6,975,264	-	-	-	-	6,975,264	6,739,928	3.49%
GAP	-	181,470	-	-	-	-	181,470	173,470	4.61%
Life Insurance	-	140,809	-	-	-	-	140,809	140,809	0.00%
Dental Insurance	-	510,383	-	-	-	-	510,383	490,383	4.08%
Long Term Disability	-	132,309	-	-	-	-	132,309	132,309	0.00%
Athletic Events Admission	-	280,000	-	-	-	-	280,000	280,000	0.00%
Performing Arts Events Admission	-	30,000	-	-	-	-	30,000	30,000	0.00%
Faculty & Staff Fee Waivers	-	1,250,000	-	-	-	-	1,250,000	950,000	31.58%
HPER Center Admin.	-	30,000	-	-	-	-	30,000	30,000	0.00%
Student Health Admin.	-	100,000	-	-	-	-	100,000	100,000	0.00%
Compensated Absences	-	600,000	-	-	-	-	600,000	600,000	0.00%
OPEB Benefits	-	160,000	-	-	-	-	160,000	160,000	0.00%
Wellness Program	-	125,000	-	-	-	-	125,000	75,000	66.67%
Less Transfer to E & G & Auxiliary		(24,164,828)	-	-	-	-	(24,164,828)	(23,546,492)	2.63%
TOTAL FRINGE BENEFITS	-	-	-	-	-	-	-	-	0.00%

#### TOTAL UNRESTRICTED - EDUCATIONAL & GENERAL EXPENDITURES

E&G TRANSFERS
MANDATORY TRANSFERS
Debt Retirement Funds
TOTAL MANDATORY TRANSFERS
NON-MANDATORY TRANSFERS
Athletic Transfer
Auxiliary Transfers
Federal Work Study Transfers
Student Health
Post Office
Radio Station
Unexpended Plant Funds
TOTAL NON-MANDATORY TRANSFERS

TOTAL UNRESTRICTED - EDUCATIONAL & GENERAL EXPEN & TRANSFERS

TOTAL E&G TRANSFERS

			2016-2017					
		GA/Student	Supplies	Capital			2015-2016	% Change
Salaries	Fringes	& Extra Help	& Services	Equipment	Transfers	TOTAL	Total	Previous Year
68,340,498	21,983,149	3,234,966	40,359,243	451,902	-	134,369,758	131,806,149	1.94%
-	-	-	-	-	4,059,650	4,059,650	3,813,523	6.45%
-	-	-	-	-	4,059,650	4,059,650	3,813,523	6.45%
-	-	-	-	-	1,272,925	1,272,925	1,000,000	27.29%
-	-	-	-	-	(96,864)	(96,864)	(96,864)	0.00%
-	-	-	-	-	(382,800)	(382,800)	(382,800)	0.00%
-	-	-	-	-	100,000	100,000	100,000	0.00%
-	-	-	-	-	68,971	68,971	68,971	0.00%
-	-	-	-	-	-	-	36,235	-100.00%
-	-	-	-	-	-	-	84,833	-100.00%
-	-	-	-	-	962,232	962,232	810,375	18.74%
-	-	-	-	-	5,021,882	5,021,882	4,623,898	8.61%
68,340,498	21,983,149	3,234,966	40,359,243	451,902	5,021,882	139,391,640	136,430,047	2.17%

				2016-2017					
			GA/Student	Supplies	Capital			2015-2016	% Change
	Salaries	Fringes	& Extra Help	& Services	Equipment	Transfers	TOTAL	Total	Previous Year
EXPENSE DETAIL									
AUXILIARY ENTERPRISES									
ATHLETICS									
Administration	502,398	155,742	56,500	487,008	-	_	1,201,648	1,221,825	-1.65%
Director of Athletics Travel	-	-	-	-	-	_	-	2,500	-100.00%
Sports Information	96,467	29,905	18,000	14,750	-	-	159,122	159,162	-0.03%
Men's Golf	54,601	16,926	-	141,660	-	_	213,187	212,284	0.43%
Football	641,197	198,771	40,000	2,059,620	5,000	-	2,944,588	2,905,637	1.34%
Men's Basketball	277,899	86,149	14,000	620,728	-	-	998,776	950,738	5.05%
Men's Cross Country	29,388	9,110	4,000	154,225	-	-	196,723	193,375	1.73%
Men's Track & Field	29,387	9,110	4,000	284,760	-	_	327,257	318,309	2.81%
Men's Baseball	162,424	50,351	6,000	420,000	-	_	638,775	622,019	2.69%
Men's Soccer	88,796	27,527	13,000	304,100	-	_	433,423	420,880	2.98%
Men's Strength/Training	46,359	14,371	10,000	24,500	-	_	95,230	71,540	33.11%
Athletic Trainers	-	-	30,000	40,140	-	_	70,140	94,300	-25.62%
Women's Strength/Training	30,906	9,581	-	23,400	-	_	63,887	50,893	25.53%
Women's Soccer	98,499	30,535	10,000	314,515	-	-	453,549	431,220	5.18%
Women's Golf	54,601	16,926	8,000	170,302	-	-	249,829	243,384	2.65%
Women's Softball	141,819	43,964	7,000	333,987	-	-	526,770	518,542	1.59%
Women's Volleyball	130,050	40,316	2,000	376,330	-	_	548,696	532,355	3.07%
Women's Basketball	210,515	65,260	17,000	559,125	-	-	851,900	792,492	7.50%
Women's Cross Country	29,386	9,110	12,475	148,050	-	-	199,021	200,573	-0.77%
Women's Tennis	36,057	11,178	2,710	187,080	-	-	237,025	231,049	2.59%
Women's Track & Field	60,292	18,691	19,599	236,880	-	-	335,462	318,370	5.37%
Women's Beach Volleyball	28,000	8,680	-	117,700	-	-	154,380	-	100.00%
Cheerleaders	12,611	3,909	-	20,500	-	-	37,020	37,600	-1.54%
Dance Team	4,955	1,536	6,000	15,400	-	-	27,891	25,365	9.96%
Athletic Facilities	-	-	-	170,000	-	-	170,000	192,500	-11.69%
Stadium	62,826	19,476	22,000	228,462	5,000	-	337,764	341,486	-1.09%
Sky Boxes	-	-	-	4,500	-	-	4,500	4,200	7.14%
E&G Transfer	-	-	-	-	-	(1,272,925)	(1,272,925)	(1,000,000)	27.29%
Federal Work Study Transfers	-	-	-	-	-	(126,000)	(126,000)	(126,000)	0.00%
Auxiliary Transfers-Commissions	-	-	-	-	-	(12,000)	(12,000)	(12,000)	0.00%
Auxiliary Transfer-Admin Charge	-	-	-	-	-	(1,444,615)	(1,444,615)	(1,360,148)	6.21%
Auxiliary Transfers-Intra Transfers	-	-	-	-	-	(1,521,798)	(1,521,798)	(1,650,341)	-7.79%
Auxiliary Transfers-R&R	-	-	-	-	-	20,008	20,008	20,008	0.00%
Auxiliary Transfers-Unexpended Plant	-	-	-	-	-	261,112	261,112	-	100.00%
Auxiliary Trsf-Athletics Rent to Housing	-	-	-	-	-	54,322	54,322	54,322	0.00%
Debt Retirement/Reserve	-	-	-	-	-	677,093	677,093	631,901	7.15%
TOTAL ATHLETICS	2,829,433	877,124	302,284	7,457,722	10,000	(3,364,803)	8,111,760	7,650,340	6.03%

		2016-2017							
			GA/Student	Supplies	Capital			2015-2016	% Change
	Salaries	Fringes	& Extra Help	& Services	Equipment	Transfers	TOTAL	Total	Previous Year
HOUSING									
Housing Office	761,271	235,994	166,000	828,689	2,500	-	1,994,454	1,898,662	5.05%
Conference-Camps & Rental Properties	_	-	12,000	51,000	-	-	63,000	19,000	231.58%
General Housing Maintenance	1,096,423	339,891	-	635,991	25,000	-	2,097,305	2,184,384	-3.99%
Residence Life	-	-	-	37,000	-	-	37,000	37,000	0.00%
Housing Retention Initiatives	-	-	-	52,900	-	-	52,900	43,000	23.02%
Short Hall	-	-	21,830	74,635	-	-	96,465	96,465	0.00%
Denney Hall	-	-	33,830	45,850	-	-	79,680	79,680	0.00%
Arkansas Hall	-	-	66,380	$124,\!550$	-	-	190,930	190,930	0.00%
Conway Hall	-	-	61,020	122,000	-	-	183,020	183,020	0.00%
State Hall	-	-	56,647	115,056	-	-	171,703	171,703	0.00%
Carmichael Hall	-	-	66,380	121,040	-	-	187,420	187,420	0.00%
Hughes Hall	-	-	55,660	114,450	-	-	170,110	170,110	0.00%
Bernard Hall	-	-	61,020	113,588	-	-	174,608	174,608	0.00%
Baridon Hall	-	-	50,300	152,300	-	-	202,600	202,600	0.00%
New Hall	-	-	49,057	169,350	-	-	218,407	218,407	0.00%
Farris Hall	-	-	44,940	197,700	-	-	242,640	242,640	0.00%
Bear Hall	-	-	77,000	207,000	-	-	284,000	274,000	3.65%
321 Western Apts	-	-	-	30,500	-	-	30,500	22,000	38.64%
Torryson Place Apts	-	-	44,940	162,500	-	-	207,440	207,440	0.00%
BearCard Center	71,013	22,014	6,000	115,925	2,000	-	216,952	214,407	1.19%
College Square	509,850	158,054	135,500	696,668	15,000	-	1,515,072	1,490,903	1.62%
Debt Retirement & Transfers	-	-	-	-	-	7,767,950	7,767,950	6,955,955	11.67%
Apartments/Residence Hall Rent Admin Charge	-	-	-	-	-	901,845	901,845	840,039	7.36%
Federal Work Study Transfer	-	-	-	-	-	(73,000)	(73,000)	(73,000)	0.00%
Bear Village	-	-	70,880	390,400	-	-	461,280	485,280	-4.95%
Greek Village	-	-	50,000	95,000	-	-	145,000	65,000	123.08%
Donaghey Hall	-	-	34,000	170,000	-	-	204,000	-	100.00%
Stadium Park	-	-	48,360	158,763	-	-	207,123	219,123	-5.48%
Farris Guest House	-	-	-	6,500	-	-	6,500	6,500	0.00%
TOTAL HOUSING	2,438,557	755,953	1,211,744	4,989,355	44,500	8,596,795	18,036,904	16,807,276	7.32%
EOOD CEDVICE									
FOOD SERVICE	4 000	1 0 7 0		0.000.000	20.000		0.004.000	0 = 104	0.100/
Contract Food Service	4,362	1,352	-	6,938,608	20,000	-	6,964,322	6,753,194	3.13%
Debt Retirement & Transfers	-	-	-	-	-	3,104,910	3,104,910	2,862,817	8.46%
TOTAL FOOD SERVICE	4,362	1,352	-	6,938,608	20,000	3,104,910	10,069,232	9,616,011	4.71%

	2016-2017								
	~		GA/Student	Supplies	Capital	_		2015-2016	% Change
	Salaries	Fringes	& Extra Help	& Services	Equipment	Transfers	TOTAL	Total	Previous Year
STUDENT CENTER									
Student Center	437,591	135,653	110,750	464,040	25,000	_	1.173.034	1.154.748	1.58%
Debt Retirement & Transfers	-	-	-	-	-	140,616	140,616	172,902	-18.67%
UCA Amigo Soccer Cup Challenge	-	-	-	14,000	-	-	14,000	-	100.00%
TOTAL STUDENT CENTER	437,591	135,653	110,750	478,040	25,000	140,616	1,327,650	1,327,650	0.00%
RADIO STATION	40.126	12.439	_	(52,565)	-	-	_	_	0.00%
	10,120	12,100		(02,000)					0.0070
FARRIS FIELDS									
Operating Costs	-	-	40,000	63,906	-	-	103,906	85,000	22.24%
Debt Retirement & Transfers	-	-	-	-	-	46,094	46,094	65,000	-29.09%
TOTAL RECREATIONAL FACILITIES	-	-	40,000	63,906	-	46,094	150,000	150,000	0.00%
HPER RECREATION									
Operating Costs	420,648	130,401	339,696	405,744	10,013	_	1,306,502	1,301,794	0.36%
Debt Retirement & Transfers	420,040	150,401	555,050	400,744	10,015	1,166,526	1,166,526	1,171,234	-0.40%
TOTAL HPER RECREATION	420,648	130,401	339,696	405,744	10,013	1,166,526	2,473,028	2,473,028	0.00%
	, ,	Ź	,	,	, ,		, ,	, ,	
BOOKSTORE	4,362	1,352	-	89,786	-	294,500	390,000	390,000	0.00%
amun num un 1 mu annu annu an									
STUDENT HEALTH SERVICES Operating Costs	000 510	940.000	07.000	318,820	5 000		1 451 410	1 200 640	5.66%
Debt Retirement & Transfers	803,510	249,088	95,000	318,820	5,000	- 297,082	1,471,418 297,082	1,392,642 $375,858$	-20.96%
TOTAL STUDENT HEALTH SERVICES	803,510	249,088	95,000	318,820	5,000	297,082	1,768,500	1,768,500	0.00%
TOTAL STODENT HEALTH SERVICES	000,010	243,000	20,000	910,020	5,000	231,002	1,700,000	1,700,000	0.0070
POST OFFICE	59,086	18,317	47,744	40,864	-	(104,761)	61,250	61,250	0.00%
ACCESS AND SECURITY	-	-	-	341,620	-	414,880	756,500	756,500	0.00%
TOTAL AUXILIARY ENTERPRISES EXPENSE	7,037,675	2,181,679	2,147,218	21,071,900	114,513	10,591,839	43,144,824	41,000,555	5.23%
MOMAL INDEGRALICATED CURDINALEY									
TOTAL UNRESTRICTED CURRENT FUND EXPENDITURES & TRANSFERS	75,378,173	24.164.828	E 200 104	61.431.143	ECC 415	15,613,721	182,536,464	177.430.602	9 000/
EAPENDITUKES & TKANSFERS	15,318,173	24,164,828	5,382,184	61,431,143	566,415	15,613,721	182,536,464	177,430,602	2.88%

Note: Fringes are 31% of salaries plus a \$797,595 fringe reserve for health insurance



# CENTRAL ARKANSAS

2016-2017

Salaries

			ACC COE		
PRESIDENT	PRESIDENT'S OFFICE				
	THOMAS COURTWAY	PRESIDENT	6201		
	SUSAN LILLY	ASSOCIATE FOR ADMINISTRATION	6201		
	CONNIE MAY	ASSOCIATE FOR ADMINISTRATION	6201		
	TIMOTHY JOHNSTON	DIRECTOR SPECIAL UNIVERSITY PROJECTS/COMMUNITY AFFAIRS	6201		•
				455,123	
	THOMAS COURTWAY	CAREER SERVICE	6201	20 700	
	SUSAN LILLY	CAREER SERVICE	6201	20 600	
	CONNIE MAY	CAREER SERVICE	6201	20 600	_
				1,900	
			Total	457,023	
	LEGAL COUNSEL & FEES				
	WARREN READNOUR	GENERAL COUNSEL	6201	00 135,252	
	KANDI HUGHES	COMPLIANCE OFFICER	6201		
				215,540	
	WARREN READNOUR	CAREER SERVICE	6201	20 800	
			Total	216,340	
	UNIVERSITY POLICE				
	BASE SALARY DOES NOT INCLUDE SHIFT				
	LARRY JAMES	ASSOCIATE VP/CHIEF OF POLICE	6201	00 102,755	
	JOHN MERGUIE	DEPUTY CHIEF	6201		
	JEREMY CRABB	PROGRAM MANAGER	6201		
	CHRISTOPHER BENTLEY	PROGRAM MANAGER	6201	00 63,240	
				294,225	•
	LARRY JAMES	CAREER SERVICE	6201	20 800	
	JEREMY CRABB	CAREER SERVICE	6201	20 700	
	CHRISTOPHER BENTLEY	CAREER SERVICE	6201	20 800	
	JOHN MERGUIE	CAREER SERVICE	6201	20 900	
				3,200	
	BRADLEY MOORE	HE PUBLIC SAFETY COMMANDER II	6301	00 51,675	
	JUSTIN TAPLEY	HE PUBLIC SAFETY COMMANDER II	6301	00 51,761	
	SARAH GARRETT-JONES	HE PUBLIC SAFETY COMMANDER I	6301	00 43,117	
	KEITH MCKAY	HE PUBLIC SAFETY COMMANDER I	6301		
	JAMIE BOOTHE	HE PUBLIC SAFETY COMMANDER I	6301		
	DANIEL USSERY	PUBLIC SAFETY SUPERVISOR	6301		
	MICHAEL SHAW	PUBLIC SAFETY SUPERVISOR	6301		
	KATHY RUNGE	ADMINISTRATIVE SPECIALIST III	6301		
	JOSHUA HEARD	PUBLIC SAFETY OFFICER	6301		
	DESTIN RINK	PUBLIC SAFETY OFFICER	6301		
	LUCAS MCKAY TOREY MCMANUS	PUBLIC SAFETY OFFICER	6301		
	TOREY MCMANIS	PUBLIC SAFETY OFFICER	6301		
	CHRISTOPHER VASQUEZ ALEC BALDWIN	PUBLIC SAFETY OFFICER PUBLIC SAFETY OFFICER	6301 6301		
	KATRINA RAY	PUBLIC SAFETY OFFICER  PUBLIC SAFETY OFFICER	6301		
	JACOB MOSS	PUBLIC SAFETY OFFICER  PUBLIC SAFETY OFFICER	6301		
	JUSTIN BISHOP	PUBLIC SAFETY OFFICER  PUBLIC SAFETY OFFICER	6301		
	JOJIN BIJIOF	I ODLIC JAFETT OFFICER	0301	,0 55,000	

				ACCT	DEPT	TOTAL
				CODE	SALARY	SALARY
PRESIDENT	TARA WILDER	PUBLIC SAFETY OFFICER		630100	37,923	
	MICHAEL HOPPER	PUBLIC SAFETY OFFICER		630100	37,923	
	MICHAEL BOCK	PUBLIC SAFTEY OFFICER		630100	37,548	
	QUINCY TIMS	PUBLIC SAFETY OFFICER		630100	33,000	
	JOHN HILL	PUBLIC SAFTEY OFFICER		630100	36,819	
	ZACHARY SANDERS	PUBLIC SAFETY OFFICER		630100	33,000	
	LUKE ROUHSELANG	PUBLIC SAFETY OFFICER		630100	35,000	
	MISTY NICHOLAS	TELECOMMUNICATIONS SUPERVISOR		630100	32,383	
	CHRISTOPHER GRINDER	PUBLIC SAFETY OFFICER		630100	35,000	
	ALEXANDER CRAFFORD	PUBLIC SAFETY SECURITY OFFICER		630100	28,699	
	HOLLI DAUGHERTY	PUBLIC SAFETY SECURITY OFFICER		630100	27,858	
	ANDREW NORVELL	PUBLIC SAFETY SECURITY OFFICER		630100	27,858	
	TIMOTHY HALL	PUBLIC SAFETY SECURITY OFFICER		630100	28,699	
	CHRISTINA ROSS	PUBLIC SAFETY SECURITY OFFICER		630100	27,858	
	JEREMY YEATTS	PUBLIC SAFETY SECURITY OFFICER		630100	28,137	
	TYLER LOUDEN	PUBLIC SAFETY SECURITY OFFICER		630100	27,858	
	REGINALD PREVOE	PUBLIC SAFETY SECURITY OFFICER		630100	28,137	
	REGINALD FREVOE	TOBLE SALETT SECONITY OFFICEN		030100	1,203,694	
					1,203,094	
	BRADLEY MOORE	CAREER SERVICE		630120	600	
	JUSTIN TAPLEY	CAREER SERVICE		630120	800	
	JAMIE BOOTHE	CAREER SERVICE		630120	600	
	MICHAEL SHAW	CAREER SERVICE		630120	600	
	JACOB MOSS	CAREER SERVICE		630120	600	
	JACOB MO33	CAREER SERVICE		030120	3,200	
					3,200	
		OVERTIME		630127	52,302	
					,,,,,	
		SHIFT DIFFERENTIAL		630125	27,940	
		CERTIFICATE PAY		630126	6,320	
		CLASSIFIED CALABY DESERVE		620450	12.110	
		CLASSIFIED SALARY RESERVE		630150	13,149	
			Total		1,604,030	
					_,,	
	INTERNAL AUDITOR					
	PAMELA MASSEY	DIRECTOR		620100	100,877	
	LESLIE CODDINGTON	SUPERVISING SENIOR AUDITOR		620100	57,794	
	SHARON RUSSELL	OFFICE MANAGER		620100	44,133	
	SHERELLE LEE	INTERNAL AUDITOR I		620100	42,032	
					244,836	
	PAMELA MASSEY	CAREER SERVICE		620120	900	
	SHARON RUSSELL	CAREER SERVICE		620120	800	
				-	1,700	
			Total		246,536	
			DIVISION TOTAL		2,523,929	
			PIAISION LOUAL		2,323,929	

		ACCT CODE	DEPT SALARY	TOTAL SALARY
CHIEF OF STAFF				
KELLEY ERSTINE	CHIEF OF STAFF & VP FOR UNIVERSITY RELATIONS	620100	169,983	
VACANT	DIRECTOR OF SPECIAL EVENTS	620100	48,393	
			218,376	
		Total	218,376	
UNIVERSITY RELATIONS & CREATIVE SERVICES				
CHRISTINA MADSEN	ASSOCIATE VP FOR COMMUNICATION, PR & MARKETING	620100	128,775	
RICHARD HANCOCK	DIRECTOR OF CREATIVE SERVICES	620100	78,671	
KIMBERLY KLOTZ	PROJECT COORDINATOR	620100	47,940	
FREDRICKA SHARKEY	DIRECTOR OF INFORMATION	620100	58,602	
MARK HEFFINGTON	DIRECTOR OF WEB DEVELOPMENT	620100	58,468	
MICHELLE STANDRIDGE	PROJECT/PROGRAM ADMINISTRATOR	620100	40,800	
ERICA RUBLE	OPERATIONS MANAGER	620100	41,820	
KAITLIN TALBURT GRANT SCHOL	MEDIA PRODUCER/VIDEOGRAPHER	620100 620100	41,887	
JOSH GOFF	PHOTOGRAPHER/NEW MEDIA PRODUCER DIRECTOR OF BRANDING & STRATEGIC COMM.	620100	38,760 16,018	43,293
STEVEN EAST	ASSISTANT DIRECTOR FOR MEDIA RELATIONS	620100	6,169	54,502
CHARLES SKINNER	SPORTS INFO SPECIALIST	620100	10,298	30,453
S. F. M. E. S. S. M. M. E. M. S.	3. 3.1.3 HW 3.3. 25/1/LIS	020100	568,208	30,133
RICHARD HANCOCK	CAREER SERVICE	620120	800	
MARK HEFFINGTON	CAREER SERVICE	620120	600	
STEVEN EAST	CAREER SERVICE	620120	96	800
			1,496	
VACANT	PRODUCTION ARTIST	630100	29,608	
CHELSEA HUCKABAY	PRODUCTION ARTIST	630100	32,571 62,179	
		Total	631,883	
HUMAN RESOURCES & RISK MANAGEMENT				
GRAHAM GILLIS	ASSOCIATE VP FOR HUMAN RESOURCES & RISK MANAGEMENT	620100	131,193	
BRIDGET FORTENBERRY	OPERATIONS MANAGER	620100	66,300	
RHONDA ROBERTS	EMPLOYEE BENEFITS MANAGER	620100	57,110	
VALERIE NICHOLSON	HR DATA MANAGER	620100	56,100	
KIM HUTCHCRAFT	RISK MANAGEMENT MANAGER/EMPLOYMENT SERVICES	620100	46,793	
			357,496	
GRAHAM GILLIS	CAREER SERVICE	620120	900	
RHONDA ROBERTS	CAREER SERVICE	620120	900	
VALERIE NICHOLSON	CAREER SERVICE	620120	900	
KIM HUTCHCRAFT	CAREER SERVICE	620120	600	
			3,300	
TIFFANY JONES	BENEFITS ANALYST	630100	29,251	
JANNETTE NANCE	PAYROLL SERVICES SPECIALIST	630100	29,544	
SARAH TUTTLE	HUMAN RESOURCES SPECIALIST	630100	26,531	
LAUREN PINKERTON	ADMINISTRATIVE SPECIALIST III	630100	25,521	
AMBER WOFFORD	HUMAN RESOURCES ANALYST	630100	38,307	
LAURA HARRISON	HUMAN RESOURCES ANALYST	630100	36,254	
TYRA PHILLIPS	APPLICANT TRACKING COORDINATOR	630100	33,223	

CHIEF OF STAFF

CHIEF OF STAFF	RUBY BURROUGHS DELLA BURROW	HUMAN RESOURCES ANALYST SENIOR PAYROLL SPECIALIST		ACCT CODE 630100 630100	DEPT SALARY 37,979 37,903 294,513	TOTAL SALARY
	AMBER WOFFORD	CAREER SERVICE		630120	600	
	LAURA HARRISON	CAREER SERVICE		630120	700	
	RUBY BURROUGHS	CAREER SERVICE		630120	800	
	DELLA BURROW	CAREER SERVICE		630120	700	
					2,800	
			Total		658,109	
	WELLNESS COORDINATOR					
	LINDSEY GREEN	WELLNESS COORDINATOR		620100	62,500	
			Total		62,500	
	OUTREACH AND COMMUNITY ENGAGEMENT- ADMINISTRATION					
	SHELLEY MEHL	ASSOCIATE VP FOR OUTREACH AND COMMUNITY ENGAGEMENT		620100	112,200	
	KRISTY CARTER	DIRECTOR OF MARKETING		620100	80,185	
	BILLIE HILL	ASSISTANT DEAN-FINANCE SYSTEMS AND FACILITIES		620100	67,728	
	JEANNINE HAMILTON	COORDINATOR		620100	43,160	
	KRISTEN SPICKARD	MARKETING COORDINATOR		620100	32,130 335,403	
					333,403	
	SHELLEY MEHL	CAREER SERVICE		620120	600	
	KRISTY CARTER	CAREER SERVICE		620120	600	
	BILLIE HILL	CAREER SERVICE		620120	700	
	JEANNINE HAMILTON	CAREER SERVICE		620120	600	
					2,500	
	TRACIE SPIVEY	ADMINISTRATIVE SPECIALIST III		630100	25,521	
	CARLOS HERRERA	FISCAL SUPPORT SPECIALIST		630100	26,824	
					52,345	
			Total		390,248	
	OUTREACH AND COMMUNITY ENGAGEMENT- CAMPS AND CONFERENCES					
	MELANIE STRAW	PROGRAM COORDINATOR-EVENT CENTER		620100	36,261	
	SUSAN HALL	ADMINISTRATIVE SPECIALIST III		630100	25,268	
	CHANDLER GAINES	ADMINISTRATIVE SPECIALIST III		630100	25,268	
					50,536	
			Total		86,797	
	OUTREACH AND COMMUNITY ENGAGEMENT- NON-CREDIT					
	SHANEIL EALY	ASSITANT DEAN PROGRAMS AND SERVICES		620100	67,728	
	LAWANA HAWKINS	PROJECT COORDINATOR		620100	39,840	
					107,568	
	SHANEIL EALY	CAREER SERVICE		620120	600	
	LAWANA HAWKINS	CAREER SERVICE		620120	600	
					1,200	

KANDACE KEENEY REUEL SHEPHERD	ADMINISTRATIVE SPECIALIST III ADMINISTRATIVE SPECIALIST III	ACCT CODE 630100 630100	DEPT SALARY 26,031 25,268 51,299	TOTAL SALARY
	CONTINGENCY RESERVE	620115	30,400	
		Total	190,467	
			, .	
SERVICE-LEARNING				
LESLEY GRAYBEAL	SERVICE-LEARNING PROGRAM COORDINATOR	620100	40,800	
		Total	40,800	
			,	
CENTER FOR COMMUNITY AND ECONOMIC DEVELOPMENT				
AMY WHITEHEAD	DIRECTOR	620100	64,596	
VACANT SHELBY FIEGEL	ASSISTANT DIRECTOR/PROJECT COORDINATOR	620100	45,439	
SHELBY FIEGEL	PROJECT COORDINATOR	620100	34,056 144,091	
			144,031	
		Total	144,091	
ADMISSIONS & ENROLLMENT SERVICES	DIRECTOR OF ADMISSIONS	620100	01.000	
COURTNEY MULLEN MICHAEL ISOM	ASSOCIATE DIRECTOR OF ADMISSIONS	620100	81,600 81,109	
CHRISTOPHER RIGGINS	ASSOCIATE DIRECTOR OF ADMISSIONS  ASSOCIATE DIRECTOR	620100	55,558	
VACANT	ADMISSIONS COUNSELOR	620100	32,966	
DONESHIA MOORE	ADMISSIONS COUNSELOR	620100	32,966	
TYLER BITTLE	ADMISSIONS COUNSELOR	620100	32,640	
ASHLEY BERRY	ADMISSIONS COUNSELOR	620100	32,640	
LATISHA STANDOKES	SENIOR ASSISTANT DIRECTOR OF ADMISSIONS	620100	39,931	
NANCY ALLEN	ASSISTANT DIRECTOR OF ADMISSIONS	620100	37,627	
EMILY BEANE	ADMISSIONS COUNSELOR	620100	32,966	
ERICKA GUTIERREZ	ADMISSIONS COUNSELOR	620100	32,640	
ELLEN JEFFUS	ADMISSIONS COUNSELOR	620100	39,140	
JARRETT PERRY	ASSOCIATE DIRECTOR OF ADMISSIONS & TECHNOLOGY	620100	49,500	
			581,283	
MICHAEL ISOM	CAREER SERVICE	620120	900	
CHRISTOPHER RIGGINS	CAREER SERVICE	620120	700	
NANCY ALLEN	CAREER SERVICE	620120	900	
			2,500	
VACANT	ADMISSIONS ANALYST	630100	20.712	
JUSTINA GRUBBS	HIGHER EDUCATION INSTITUTION PROGRAM COORDINATOR	630100	30,713 30,713	
TAMMIE CANNON	EDUCATION & INSTRUCTION SPECIALIST	630100	33,303	
DIANA BURROUGHS	ADMINISTRATIVE SPECIALIST III	630100	27,586	
JORDAN MCDANIEL	ADMINISTRATIVE SPECIALIST II	630100	22,045	
LAURA MONROE	ADMINISTRATIVE SPECIALIST II	630100	25,078	
EVANGELINE LEICHT	EDUCATION & INSTRUCTION SPECIALIST	630100	32,399	
			201,837	
DIANA BURROUGHS	CAREER SERVICE	630120	800	
TAMMIE CANNON	CAREER SERVICE	630120	900	

CHIEF OF STAFF

CHIEF OF STAFF	LAURA MONROE	CAREER SERVICE		ACCT CODE 630120	DEPT SALARY 700 2,400	TOTAL SALARY
			Total		788,020	
		ם	IVISION TOTAL		3,211,291	

			ACCT	DEPT	TOTAL
EXECUTIVE VP	DEAN/BUSINESS		CODE	SALARY	SALARY
& PROVOST	MIKE HARGIS	DEAN/ASSOCIATE PROFESSOR	620100	167,923	
& FROVOSI	KEN GRIFFIN	ASSOCIATE DEAN/PROFESSOR	620100	67,227	134,455
	KLIN GRIFFIIN	ASSOCIATE DEATHY FROTESSON	020100	235,150	134,433
				255,150	
	JIM BEMIS III	HE INST PROGRAM COORDINATOR	630100	45,546	
	DEANNA QUINTANILLA	ADMINISTRATIVE SPECIALIST III	630100	26,034	
	SHIRLEY GARRETT	ADMINISTRATIVE SPECIALIST III	630100	36,965	
				108,545	
	JIM BEMIS III	CAREER SERVICE	630120	900	
	SHIRLEY GARRETT	CAREER SERVICE	630120	900	
				1,800	
			Total	345,495	
	ACCOUNTING		500100		
	STEPHANIE WATSON	INTERIM DEPARTMENT CHAIR/ PROFESSOR	620100	69,384	
	STEPHANIE WATSON	INTERIM DEPARTMENT CHAIR/ PROFESSOR	610200	69,384	
	PAUL JENSEN	PROFESSOR	610300	107,971	
	KEITH ATKINSON	PROFESSOR	610300	136,992	
	PAMELA SPIKES	PROFESSOR	610300	109,998	
	THOMAS OXNER	PROFESSOR	610300	114,115	
	VACANT	ASSISTANT PROFESSOR	610300	115,000	
	CONNIE MCKNIGHT	ASSOCIATE PROFESSOR	610300	114,346	
	VACANT	ASSOCIATE PROFESSOR	610300	108,694	
	KAREN OXNER	ASSISTANT PROFESSOR	610300	114,240	
	ANTHONY MCMULLEN STEVEN NELSON	ASSISTANT PROFESSOR	610300	73,134	
	STEVEN NELSON	LECTURER I	610300	54,060 1,048,550	
				1,0 .0,550	
	LAUREN STOUT	ADMINISTRATIVE SPECIALIST II	630100	23,625	
	LAUREN STOUT	CAREER SERVICE	630120	700	
		PART-TIME TEACHING	610600	28,600	
			Total	1,240,243	
	ECONOMICS				
	TAMMY ROGERS	DEPARTMENT CHAIR/ASSOCIATE PROFESSOR	620100	68,421	
				,	
	TAMMY ROGERS	DEPARTMENT CHAIR/ASSOCIATE PROFESSOR	610200	68,421	
	JOSEPH MCGARRITY	PROFESSOR	610300	96,421	
	MIKE CASEY	PROFESSOR	610300	124,149	
	JOHN BRATTON	PROFESSOR	610300	133,577	
	LING HE	PROFESSOR	610300	121,546	
	THOMAS SNYDER	ASSOCIATE PROFESSOR	610300	83,698	
	VICTOR PULEO	ASSOCIATE PROFESSOR	610300	109,976	
	DAVID MITCHELL	ASSOCIATE PROFESSOR	610300	89,866	
	PAT CANTRELL	ASSOCIATE PROFESSOR	610300	116,783	
				-,	

EXECUTIVE VP & PROVOST	ALEX FAYMAN WEICI YUAN XIAOCHUN LIU LAUREN MAXWELL KAYLA MILLER	ASSOCIATE PROFESSOR ASSISTANT PROFESSOR ASSISTANT PROFESSOR SENIOR LECTURER  ADMINISTRATIVE SPECIALIST II	ACCT CODE 610300 610300 610300 610300	DEPT SALARY 109,526 84,000 86,700 58,142 1,214,384	TOTAL SALARY
		EMERGENCY HIRE TEACHING	610340	90,000	
		PART-TIME TEACHING	610600	7,800	
			Total	1,471,071	
	MADVETING (MANAGEMENT			, ,-	
	MARKETING/MANAGEMENT JOSEPH CANGELOSI	DEPARTMENT CHAIR/PROFESSOR	620100	68,122	
	JOSEF II CAMOLEOSI	DEFAILTMENT CHANGE NOTESSON	020100	00,122	
	JOSEPH CANGELOSI	DEPARTMENT CHAIR/PROFESSOR	610200	68,121	
	MICHAEL RUBACH	PROFESSOR/MBA DIRECTOR	610200	67,287	134,575
				135,408	
	ALEXANDER CHEN	PROFESSOR	610300	96,463	
	STEVEN NADLER	ASSOCIATE PROFESSOR	610300	100,818	
	DAVID KIM	ASSOCIATE PROFESSOR	610300	94,995	
	DAN FISHER	ASSOCIATE PROFESSOR	610300	98,977	
	DOUG VOSS	ASSOCIATE PROFESSOR	610300	100,982	
	SUSAN MYERS	ASSOCIATE PROFESSOR	610300	106,043	
	DAVID MCCALMAN	ASSISTANT PROFESSOR	610300	96,463	
	VANCE LEWIS	ASSISTANT PROFESSOR	610300	78,000	
	PARKER WOODROOF	ASSISTANT PROFESSOR	610300	98,500	
	YUEN HUNG CHAN	ASSISTANT PROFESSOR	610300	89,088	
	LACI LYONS	ASSISTANT PROFESSOR	610300	94,003	
	RON DUGGINS	ASSISTANT PROFESSOR	610300	96,900	
	MARSHA CARSON	SENIOR LECTURER	610300	58,810	
	WILLIAM DOSHIER	LECTURER I	610300	59,160	
	DOUG ISANHART	LECTURER I	610300	51,026	
				1,320,228	
	AMANDA BROWN	ADMINISTRATIVE SPECIALIST II	630100	22,045	
		EMERGENCY HIRE TEACHING	610340	50,000	
		PART-TIME TEACHING	610600	28,600	
			Total	1,624,403	
	MANAGEMENT INFORMATION SYSTEMS				
	JAMES DOWNEY	DEPARTMENT CHAIR/PROFESSOR	620100	71,596	
	CARLA BARBER	LECTURER II	620100	49,854	
	or net or moen	ECOTOTICE II	020100	121,450	
				121, .50	
	JAMES DOWNEY	DEPARTMENT CHAIR/PROFESSOR	610200	71,596	
	KEN GRIFFIN	PROFESSOR/ASSOCIATE DEAN	610200		134,455
	ner smirm	. No. 2000 ty 1000 CITTLE DENIE	010200	07,220	134,433

EXECUTIVE VP	CARLA BARBER	LECTURER II		ACCT CODE 610200	DEPT SALARY 16,618	TOTAL SALARY
& PROVOST					155,442	
	RONALD MCGAUGHEY	PROFESSOR		610300	120,146	
	STEVEN ZELTMANN	PROFESSOR		610300	111,376	
	SUMMER BARTCZAK	ASSOCIATE PROFESSOR		610300	96,623	
	MARK MCMURTREY	ASSOCIATE PROFESSOR		610300	101,161	
	KAYE MCKINZIE	ASSISTANT PROFESSOR		610300	92,602	
	GEOFFREY HILL	ASSISTANT PROFESSOR		610300	96,390	
	MICHAEL ELLIS	ASSISTANT PROFESSOR		610300	92,631	
	LEA ANNE SMITH	LECTURER II		610300	48,430	
					759,359	
	GAY BOWLING	ADMINISTRATIVE SPECIALIST II		630100	23,625	
	GAY BOWLING	CAREER SERVICE		630120	600	
		PART-TIME TEACHING		610600	15,600	
			Total		1,076,076	
	MASTER BUSINESS ADMINISTRATION					
	MICHAEL RUBACH	MBA DIRECTOR/PROFESSOR		620100	67,288	134,575
			Total		67,288	
					07,200	
	DEAN/EDUCATION					
	VICTORIA GROVES-SCOTT	ACADEMIC DEAN/PROFESSOR		620100	141,780	
	DONNA WAKE	ASSOCIATE DEAN/ASSOCIATE PROFESSOR		620100	43,941	87,882
					185,721	
	ANITA HERRING	ADMINISTRATIVE SPECIALIST III		630100	27,586	
	BARBARA ROBINSON	ADMINISTRATIVE SPECIALIST III  ADMINISTRATIVE SPECIALIST III		630100	27,348	
	DARDARA RODINSON	ADMINISTRATIVE SPECIALIST III		030100	54,934	
					,	
	ANITA HERRING	CAREER SERVICE		630120	900	
	BARBARA ROBINSON	CAREER SERVICE		630120	700	
					1,600	
					242.255	
			Total		242,255	
	NCATE					
		CONTINGENCY RESERVE		620115	22,800	
			Total		22,800	
	LEADERSHIP PHD					
	RHONDA MCCLELLAN	DIRECTOR OF LEADERSHIP PHD/PROFESSOR		620100	64,434	
	RHONDA MCCLELLAN	DIRECTOR OF LEADERSHIP PHD/PROFESSOR		610200	64,434	
	THE STATE OF THE S	Since State Enderton Triby Thorieson		310200	04,434	
		PART-TIME TEACHING		610600	20,800	

	TEACHING OVERLOAD	ACCT CODE 610700	DEPT TO SALARY SAL 10,400	
		Total	160,068	
DEPARTMENT OF ELEMENTARY, LITERACY AND SPECIAL EDUCATION				
CANDICE BARNES	INTERIM DEPARTMENT CHAIR/ASSOCIATE PROFESSOR	620100	42,085	
CANDICE BARNES	INTERIM DEPARTMENT CHAIR/ASSOCIATE PROFESSOR	610200	42,085	
CANDICE BARNES	INTERIOR DEFARTMENT CHAIN, ASSOCIATE PROFESSOR	010200	42,083	
VACANT	PROFESSOR	610300	18,100	
PATRICIA KOHLER	PROFESSOR	610300	67,497	
KATHLEEN ATKINS	ASSOCIATE PROFESSOR	610300	85,129	
JANET FILER	ASSOCIATE PROFESSOR	610300	63,681	
SHOUDONG FENG	ASSOCIATE PROFESSOR	610300	61,812	
VACANT	ASSOCIATE PROFESSOR	610300	61,665	
VACANT	ASSISTANT PROFESSOR	610300	51,443	
MARY PEARSON	ASSISTANT PROFESSOR	610300	56,806	
DONNA CAIN	CLINICAL INSTRUCTOR II	610300	49,472	
ANGELA GREENLAND	CLINICAL INSTRUCTOR I	610300	41,723	
DEBORAH BARNES	SENIOR CLINICAL INSTRUCTOR	610300	75,344	
LISA HERRINGTON	CLINICAL INSTRUCTOR II	610300	48,909	
DANIEL BARRINGTON	SENIOR CLINICAL INSTRUCTOR	610300	54,455	
SUE FARRIS	CLINICAL INSTRUCTOR I	610300	39,698	
JAMIE DALLAS	CLINICAL INSTRUCTOR/CSC DIRECTOR	610300	43,838	
			819,572	
SUSAN SUITS	ADMINISTRATIVE SPECIALIST II	630100	23,625	
SANDRA NORRIS	ADMINISTRATIVE SPECIALIST II	630100	23,625	
			47,250	
	EMERGENCY HIRE TEACHING	610340	50,000	
	PART-TIME TEACHING	610600	73,741	
		Total	1,074,733	
MASHBURN INSTITUTE				
	PART-TIME TEACHING	620100	20,000	
	CONTINGENCY RESERVE	620115	5,000	
		Total	25,000	
			•	
CHILD STUDY CENTER				
MARISSA GAVEL	CLINICAL INSTRUCTOR	620100	37,086	
RUTH ROWELL	CLINICAL INSTRUCTOR I	620100	38,633	
			75,719	
		Total	75,719	
TEACHING AND LEADNING				
TEACHING AND LEARNING				
TAMMY BENSON	DEPARTMENT CHAIR/ PROFESSOR	620100	52,515	
TAMMY BENSON	DEPARTMENT CHAIR/PROFESSOR	610200	52,514	
INIVIIVII DEIVON	DEL ANTIVIENT CHAIN/FROFESSON	310200	32,314	

DONNA WAKE	ASSOCIATE PROFESSOR/ASSOCIATE DEAN	ACCT CODE 610200	DEPT SALARY 43,941 96,455	TOTAL SALARY 87,882
PATRICIA PHELPS- PHASED RETIREMENT	PROFESSOR	610300	42,532	
NANCY GALLAVAN	PROFESSOR	610300	73,647	
ALICIA COTABISH	ASSOCIATE PROFESSOR	610300	63,154	
JEFFERY WHITTINGHAM	ASSOCIATE PROFESSOR	610300	62,173	
JASON TRUMBLE	ASSISTANT PROFESSOR	610300	54,060	
NYKELA JACKSON	ASSISTANT PROFESSOR	610300	55,621	
MICHAEL MILLS DEBORAH DAILEY	ASSISTANT PROFESSOR ASSISTANT PROFESSOR	610300 610300	58,846	
RACHELLE MILLER	ASSISTANT PROFESSOR	610300	56,203 56,917	
STEVEN WARD	CLINICAL INSTRUCTOR II	610300	51,629	
AIMEE DYSON	CLINICAL INSTRUCTOR I	610300	41,208	
CRYSTAL VOEGELE	CLINICAL INSTRUCTOR I	610300	41,208	
MARA CAWEIN	CLINICAL INSTRUCTOR II	610300	52,146	
AMY THOMPSON	CLINICAL INSTRUCTOR I	610300	41,208	
SUNNY STYLES-FOSTER	CLINICAL INSTRUCTOR I	610300	40,800	
TAMI HENDRIX	CLINICAL INSTRUCTOR I	610300	40,800	
CHRISTY HOGAN	CLINICAL INSTRUCTOR I	610300	42,238	
AUDRA ALUMBAUGH	STEM MASTER TEACHER/CLINICAL INSTRUCTOR I	610300	52,540	
MICHELLE BUCHANAN	STEM MASTER TEACHER/CLINICAL INSTRUCTOR I	610300	51,510	
	, , , , , , , , , , , , , , , , , , , ,		978,440	
NANCY RINGGOLD	ADMINISTRATIVE SPECIALIST II	630100	23,625	
LAURA KENDRICK	ADMINISTRATIVE SPECIALIST II	630100	26,741	
			50,366	
NANCY RINGGOLD	CAREER SERVICE	630120	800	
LAURA KENDRICK	CAREER SERVICE	630120	900	
			1,700	
	VISITING LECTURER	610340	40,000	
	PART-TIME TEACHING	610600	79,900	
	TEACHING OVERLOAD	610700	33,510	
		Total	1,332,886	
CANDIDATE SERVICES & FIELD EXPERIENCE				
GARY BUNN	DIRECTOR	620100	77,265	
LINDA HORTON	ADMINISTRATIVE SPECIALIST III	630100	25,987	
VACANT	ADMINISTRATIVE SPECIALIST II	630100	25,078	
			51,065	
LINDA HORTON	CAREER SERVICE	630120	600	
		Total	128,930	
TECHNOLOGY LEARNING CENTER	DDO JECT/DDO CD AM CDECIALICE	5001	00.00	
ASHTON HANKINS	PROJECT/PROGRAM SPECIALIST	620100	36,778	

ADAM BURNSTONE	PROJECT/PROGRAM SPECIALIST		ACCT CODE 620100	DEPT SALARY 42,054 78,832	TOTAL SALARY
		Total		78,832	
LEADERSHIP STUDIES					
TERRY JAMES	DEPARTMENT CHAIR/PROFESSOR		620100	49,865	
TERRY JAMES	DEPARTMENT CHAIR/PROFESSOR		610200	49,865	
SHELLY ALBRITTON	PROFESSOR		610200	83,156	
				133,021	
STEPHANIE HUFFMAN	PROFESSOR		610300	69,394	
HELEN HU	ASSOCIATE PROFESSOR		610300	63,485	
JUDD COPELAND	ASSOCIATE PROFESSOR		610300	62,192	
VACANT	ASSISTANT PROFESSOR		610300	56,000	
WENDY RICKMAN	ASSOCIATE PROFESSOR		610300	61,624	
ANGELA HARLESS	ASSISTANT PROFESSOR		610300	57,120	
SUSAN BARCLAY	ASSISTANT PROFESSOR		610300	61,629	
JESUS CISNEROS	ASSISTANT PROFESSOR		610300	57,120	
VALERIE COUTURE	INSTRUCTOR		610300	55,000	
NA BANG	INSTRUCTOR		610300	55,000	
				598,564	
DONNA JOHNSON	ADMINISTRATIVE SPECIALIST II		630100	26,440	
DONNA JOHNSON	CAREER SERVICE		630120	900	
	PART-TIME TEACHING		610600	28,600	
		Total		837,390	
DEAN/ FINE ARTS & COMMUNICATION					
TERRY WRIGHT	ACADEMIC DEAN/PROFESSOR		620100	149,379	
GAYLE SEYMOUR	ASSOCIATE DEAN/PROFESSOR		620100	48,782	97,564
BRADLEY MOORE	EDUCATION COUSELOR		620100	37,361	,
				235,522	
EDWARD FLICATT	ADMINISTRATIVE SDECIALIST III		620100	26.042	
EDWARD FUGATT	ADMINISTRATIVE SPECIALIST III		630100	26,812	
JOSHUA MILLER	ADMINISTRATIVE SPECIALIST II		630100	23,161	
				49,973	
EDWARD FUGATT	CAREER SERVICE		630120	900	
				205 207	
		Total		286,395	
ART					
JEFFRY YOUNG	DEPARTMENT CHAIR/PROFESSOR		620100	51,804	
BARCLAY MCCONNELL	DIRECTOR BAUM GALLERY/LECTURER I		620100	38,011	
				89,815	
JEFFRY YOUNG	DEPARTMENT CHAIR/PROFESSOR		610200	51,803	
JETTAT TOONS	DELIANTIVIENT CHAIN/FROFESSON		010200	31,003	

		ACCT	DEPT	TOTAL
GAYLE SEYMOUR	ASSOCIATE DEAN/PROFESSOR	CODE 610200	<b>SALARY</b> 48,782	<b>SALARY</b> 97,564
GATLE SETMOOR	ASSOCIATE DEANY PROFESSOR	610200	100,585	97,364
			100,505	
BRYAN MASSEY	PROFESSOR	610300	72,969	
DEBORAH KUSTER	PROFESSOR	610300	64,717	
KENNETH BURCHETT	PROFESSOR	610300	85,622	
DONNA PINCKLEY	PROFESSOR	610300	63,830	
ELIZABETH SMITH	ASSOCIATE PROFESSOR	610300	59,560	
RAY OGAR	ASSOCIATE PROFESSOR	610300	56,419	
REINALDO MORALES, JR. HOLLY LAWS	ASSOCIATE PROFESSOR ASSOCIATE PROFESSOR	610300 610300	57,218	
JENNIFER ROSPERT	ASSISTANT PROFESSOR	610300	56,104 53,082	
SANDRA LUCKETT	ASSISTANT PROFESSOR	610300	52,467	
JESSIE HORNBROOK	ASSISTANT PROFESSOR	610300	51,510	
LI ZENG	ASSISTANT PROFESSOR	610300	51,019	
BARCLAY MCCONNELL	DIRECTOR BAUM GALLERY/LECTURER I	610300	12,670	
D, III G D I I I I I I I I I I I I I I I I	Siles of Stoll Green, 200 of the first	-	737,187	
			•	
SUZANNE BENNETT	HE INST PROGRAM COORDINATOR	630100	35,288	
ROBBY BURTON	HE INST PROGRAM COORDINATOR	630100	35,288	
LEESA CLARK	ADMINISTRATIVE SPECIALIST II	630100	23,625	
			94,201	
SUZANNE BENNETT	CAREER SERVICE	630120	600	
ROBBY BURTON	CAREER SERVICE	630120	1,200	
			1,200	
	PART-TIME TEACHING	610600	70,700	
		Total	1,093,688	
DRAMA				
VACANT	CONTINGENCY RESERVE	620115	2,600	
VACART	CONTINGENCY RESERVE	020113	2,000	
		Total	2,600	
FILM, THEATRE, & CREATIVE WRITING				
MICHAEL GUNTER	INTERIM DEPARTMENT CHAIR/ASSOCIATE PROFESSOR	620100	39,957	
MELISSA ANN KORDSMEIER	THEATRE BUSINESS MANAGER	620100	36,166	
BRUCE MILES	PROJECT/PROGRAM SPECIALIST	620100	32,148	
REBEKAH SCALLET	ARTISTIC DIRECTOR/LECTURER I	620100	26,216	
VACANT	TECHNICAL DIRECTOR/LECTURER I	620100	27,000 161,487	
			161,487	
MICHAEL GUNTER	INTERIM DEPARTMENT CHAIR/ASSOCIATE PROFESSOR	610200	39,957	
VACANT	ASSOCIATE PROFESSOR	610200	65,829	
SCOTT MEADOR	ASSOCIATE PROFESSOR	610200	66,491	
REBEKAH SCALLET	LECTURER I/ARTISTIC DIRECTOR	610200	26,216	
VACANT	LECTURER I/TECHNICAL DIRECTOR	610200	27,000	
		<del>-</del>	225,493	
BRUCE HUTCHINSON	PROFESSOR	610300	67,931	
STEPHANIE VANDERSLICE	PROFESSOR	610300	67,253	
CHRISTOPHER FRITZGES	ASSOCIATE PROFESSOR	610300	56,843	

**EXECUTIVE VP** 

& PROVOST

			ACCT CODE	DEPT SALARY	TOTAL SALARY
EXECUTIVE VP	KEVIN BROWNE	ASSOCIATE PROFESSOR	610300	56,822	
& PROVOST	MARK SPITZER	ASSOCIATE PROFESSOR	610300	56,630	
	GARRY POWELL	ASSOCIATE PROFESSOR	610300	55,333	
	SHAUNA MEADOR	ASSOCIATE PROFESSOR	610300	55,675	
	JOHN VANDERSLICE	ASSOCIATE PROFESSOR	610300	56,344	
	GREGORY BLAKEY	ASSISTANT PROFESSOR	610300	60,321	
	JENNIFER CASE	ASSISTANT PROFESSOR	610300	54,060	
	SANDRA LONGHORN	ASSISTANT PROFESSOR	610300	52,020	
	JENNIFER GERBER	ASSISTANT PROFESSOR	610300	52,020	
	JAMES MAY	LECTURER II	610300	44,379	
	CHRIS CHURCHILL	LECTURER II	610300	46,357	
	VACANT	ASSOCIATE PROFESSOR	610300	53,304	
				835,292	
	DEBBIE HOLLAND	ADMINISTRATIVE SPECIALIST II	630100	23,625	
	DEBBIE HOLLAND	CAREER SERVICE	630120	800	
		EMERGENCY HIRE TEACHING	610340	60,000	
		PART-TIME TEACHING	610600	10,400	
		TEACHING OVERLOAD	610700	10,400	
			Total	1,327,497	
	CHANNEL 6				
	JOHN WALLS	SPORTS PRODUCER	620100	33,200	
	JOHN WALLS	CAREER SERVICE	620120	600	
			Total	33,800	
			Total	33,800	
	MUSIC				
	LESLIE ROSE	DEPARTMENT CHAIR/ASSOCIATE PROFESSOR	620100	47,430	
	RICKY BROOKS	PROFESSOR/DIR-BANDS	620100	82,783	
		·		130,213	
	LESLIE ROSE	DEPARTMENT CHAIR/ASSOCIATE PROFESSOR	610200	47,430	
	JOHN ERWIN	ASSOCIATE PROFESSOR/DIR-CHORAL	610200	84,547	
				131,977	
	ROBERT HOLDEN	PROFESSOR	610300	63,578	
	LINDA HSU	PROFESSOR	610300	63,150	
	NEIL RUTMAN	PROFESSOR	610300	77,578	
	CAROLYN BROWN	PROFESSOR	610300	65,271	
	CARL ANTHONY	PROFESSOR	610300	76,234	
	KELLY JOHNSON	PROFESSOR	610300	61,660	
	JACQUELYN LAMAR	PROFESSOR	610300	70,410	
	BLAKE TYSON	PROFESSOR	610300	64,842	
	BRENT SHIRES	ASSOCIATE PROFESSOR	610300	52,697	
	WOLFGANG OESTE	ASSOCIATE PROFESSOR	610300	62,393	
	PAUL DICKINSON	ASSOCIATE PROFESSOR	610300	60,428	
	ISRAEL GETZOV	ASSOCIATE PROFESSOR	610300	56,149	

			ACCT	DEPT TO	OTAL
			CODE	SALARY SAL	LARY
EXECUTIVE VP	STEPHEN FELDMAN	ASSOCIATE PROFESSOR	610300	55,999	
& PROVOST	LORRAINE DUSO	ASSOCIATE PROFESSOR	610300	54,605	
	JANE DAHLENBURG	ASSOCIATE PROFESSOR	610300	55,538	
	GAIL ROBERTSON	ASSISTANT PROFESSOR	610300	50,000	
	LARRY JONES	ASSISTANT PROFESSOR	610300	55,465	
	JUSTIN COOK	ASSISTANT PROFESSOR	610300	45,000	
	LOUIS YOUNG	ASSISTANT PROFESSOR	610300	52,911	
	JENNIFER HAWKINSON	ASSISTANT PROFESSOR	610300	47,940	
	STEFANIE DICKINSON	ASSISTANT PROFESSOR	610300	48,806	
	SHERI COOK-CUNNINGHAM	ASSISTANT PROFESSOR	610300	46,094	
	CHRISTINE DONAHUE	ASSISTANT PROFESSOR	610300	48,816	
	GILBERT BAKER	ASSISTANT PROFESSOR	610300	52,540	
	BRANTLEY DOUGLAS	ASSISTANT PROFESSOR	610300	59,546	
	MARTHA ANTOLIK	SENIOR LECTURER	610300	50,651	
	KAZUO MURAKAMI	LECTURER I	610300	45,151	
	CHRISTINE FRANKLIN	LECTURER II	610300	39,639	
	TERRIE SHIRES	LECTURER I	610300	37,139	
	JANN BRYANT	LECTURER I	610300	39,236	
	VACANT	ASSISTANT PROFESSOR	610300	48,000	
				1,707,466	
				_,,,	
	TERESA BUMGARNER	ADMINISTRATIVE SPECIALIST II	630100	11,813 23,	3,625
	CAROL EBINGER	ADMINISTRATIVE SPECIALIST II	630100	22,045	,
	KORTNEE KALBERER	FISCAL SUPPORT TECHNICIAN	630100	20,788	
			_	54,646	
	TERESA BUMGARNER	CAREER SERVICE	630120	300 6	600
		PART-TIME TEACHING	610600	33,500	
			Total	2,058,102	
	MODELING COMMUNICATION DUDING DELATIONS INCUDANTIONS				
	WRITING, COMMUNICATION, PUBLIC RELATIONS, JOURNALISM JOHN GALE	DEDARTMENT CHAIR ACCOCIATE PROFESSOR	620100	64.024	
	JOHN GALE	DEPARTMENT CHAIR/ASSOCIATE PROFESSOR	620100	64,034	
	JOHN GALE	DEPARTMENT CHAIR/ASSOCIATE PROFESSOR	610200	64.022	
	AMY HAWKINS	ASSISTANT PROFESSOR/DIRECTOR OF IDC	610200	64,033	3,144
	AIVIT HAWKINS	ASSISTANT PROFESSORY DIRECTOR OF IDC	610200	36,572 73, 100,605	5,144
				100,003	
	NELLE BEDNER	PROFESSOR	610300	65,274	
	SCOTT PAYNE	ASSOCIATE PROFESSOR	610300	70,140	
	CAREY CLARK	ASSOCIATE PROFESSOR	610300	62,028	
	MONIKA ALSTON-MILLER	ASSOCIATE PROFESSOR	610300	55,164	
	DONNA STEPHENS	ASSOCIATE PROFESSOR	610300	65,142	
	PAULETTE WALTER	ASSOCIATE PROFESSOR	610300	59,953	
	JEREMY MCINTYRE	ASSOCIATE PROFESSOR	610300	56,596	
	ALLISON HITT	ASSISTANT PROFESSOR	610300	52,020	
	VACANT	ASSISTANT PROFESSOR	610300	53,000	
	VACANT	ASSISTANT PROFESSOR ASSISTANT PROFESSOR	610300	50,943	
	JERRY OVERTON	ASSISTANT PROFESSOR	610300	51,000	
	RIVA BROWN	ASSISTANT PROFESSOR	610300	54,422	
	JENNIFER TALBOT	ASSISTANT PROFESSOR ASSISTANT PROFESSOR	610300	52,493	
	KYLE MATTSON	ASSISTANT PROFESSOR	610300	53,030	
	SOPHIE DIX	SENIOR LECTURER	610300	47,305	
		SERIOR ELGIONER	010300	,303	

			ACCT	DEPT	TOTAL
			CODE	SALARY	SALARY
EXECUTIVE VP	EDWINA SMITH	LECTURER I	610300	39,577	
& PROVOST	TERI COLAIANNI	LECTURER II	610300	43,504	
	LANETTE GRATE	SENIOR LECTURER	610300	47,839	
	TAMI PHILLIPS	LECTURER I	610300	35,689	
	ELLEN STENGEL	SENIOR LECTURER	610300	48,321	
	JAMES GIFFORD	LECTURER II	610300	42,841	
	LISA MONGNO	SENIOR LECTURER	610300	45,988	
	STEVEN LANCE	LECTURER II	610300	45,405	
	CORAKEITA ALLEN	LECTURER II	610300	42,652	
	STACI FRITZGES	LECTURER I	610300	35,546	
	LAURENCE DILDAY	LECTURER I	610300	37,988	
	LAURA BOWLES	LECTURER II	610300	42,147	
	KATHERINE BRAY	LECTURER I	610300	37,012	
	DAVID KEITH	LECTURER II	610300	43,754	
				1,436,773	
	DDENIDA HEDDING	ADMINISTRATIVE SPECIALIST II	620100	22.407	
	BRENDA HERRING KATHY FELKINS	ADMINISTRATIVE SPECIALIST II  ADMINISTRATIVE SPECIALIST II	630100 630100	22,487 26,866	
	KATHT FELKINS	ADIVINISTRATIVE SPECIALIST II	630100	49,353	
				49,353	
	BRENDA HERRING	CAREER SERVICE	630120	900	
	KATHY FELKINS	CAREER SERVICE	630120	900	
				1,800	
				,	
		EMERGENCY HIRE TEACHING	610340	160,000	
		PART-TIME TEACHING	610600	44,200	
		TEACHING OVERLOAD	610700	28,600	
		TEACHING OVERLOAD	610700	28,600	
			Total	1,885,365	
				,,	
	COMMUNITY SCHOOL OF MUSIC				
	VACANT	DIRECTOR/INSTRUCTOR	620100	10,400	
	TERESA BUMGARNER	ADMINISTRATIVE SPECIALIST II	630100	11,812	23,625
	TERESA BUMGARNER	CAREER SERVICE	630120	300	600
		CONTINGENCY RESERVE	620115	45,048	
			Total	67,560	
			Total	07,300	
	REYNOLDS PERFORMANCE HALL				
	AMANDA HORTON	DIRECTOR OF APPEARANCES	620100	75,657	
	JULIA DOSSETT MORGAN	DIRECTOR OF FINANCE & PATRON SERVICES	620100	42,840	
	FRANCIS ROGERS, JR	TECHNICAL DIRECTOR	620100	39,392	
				157,889	
	FRANCIS ROGERS, JR	CAREER SERVICE	620120	700	
	RYAN WARREN	BOX OFFICE MANAGER	630100	31,039	
	ELIZABETH VERNON	PUBLIC INFORMATION SPECIALIST	630100	36,931	

SAMUEL ARNIM	SPECIAL EVENTS COORDINATOR		ACCT CODE 630100	DEPT SALARY 25,521 93,491	TOTAL SALARY
ELIZABETH VERNON	CAREER SERVICE		630120	900	
		Total		252,980	
DEAN/HEALTH & BEHAVIORAL SCIENCES					
JIMMY ISHEE JACQUELINE RAINEY	ACADEMIC DEAN/PROFESSOR ASSOCIATE DEAN/ PROFESSOR		620100 620100	160,711 52,227	104,454
JACQUEINE NAINET	ASSOCIATE DENLY FROTESSOR		020100	212,938	104,454
JIMMY ISHEE	CAREER SERVICE		620120	800	
PAT POINDEXTER	ADMINISTRATIVE SPECIALIST III		630100	31,083	
BRIDGET LINKER	ADMINISTRATIVE SPECIALIST III		630100	10,107 41,190	25,268
PAT POINDEXTER	CAREER SERVICE		630120	900	
		Total		255,828	
DEAN/HEALTH & BEHAVIORAL SCIENCES -PART TIME TEACHING					
	PART-TIME TEACHING		610600	880,939	
		Total		880,939	
FAMILY & CONSUMER SCIENCE					
VACANT	DEPARTMENT CHAIR/PROFESSOR		620100	45,000	
VACANT	DEPARTMENT CHAIR/PROFESSOR		610200	45,000	
NINA ROOFE	ASSOCIATE PROFESSOR		610300	64,638	
JERRY MAYO	ASSISTANT PROFESSOR		610300	61,200	
ALICIA LANDRY RENEE RYBURN	ASSISTANT PROFESSOR ASSISTANT PROFESSOR		610300 610300	57,630 63,770	
VACANT	ASSISTANT PROFESSOR		610300	47,000	
JENNIFER WHITEHEAD	CLINICAL INSTRUCTOR I		610300	54,283	
RACHEL SCHICHTL	CLINICAL INSTRUCTOR I		610300	48,204	
VACANT	CLINICAL INSTRUCTOR I		610300	51,740	
ANN BRYAN	CLINICAL INSTRUCTOR I		610300	54,286	
VACANT	VISITING LECTURER		610300	42,000 544,751	
VACANT	ADMINISTRATIVE SPECIALIST II		630100	26,353	
		Total		661,104	
HEALTH SCIENCES					
EMOGENE FOX	DEPARTMENT CHAIR/PROFESSOR		620100	50,601	
EMOGENE FOX	DEPARTMENT CHAIR/PROFESSOR		610200	50,600	
JACQUELINE RAINEY	PROFESSOR/ASSOCIATE DEAN		610200		104,454
				102,827	

EXECUTIVE VP & PROVOST	BETTY HUBBARD ANITA SEGO DENISE DEMERS HEATHER HUDSON DUSTON MORRIS DEEDRA SMITH LISA RAY CARLA GILBREATH KATHY FRENCH CINDY SHELTON KRISTY JAMERSON	PROFESSOR ASSISTANT PROFESSOR ASSISTANT PROFESSOR ASSISTANT PROFESSOR ASSISTANT PROFESSOR CLINICAL INSTRUCTOR I CLINICAL INSTRUCTOR II CLINICAL INSTRUCTOR II CLINICAL INSTRUCTOR II CLINICAL INSTRUCTOR I CLINICAL INSTRUCTOR I CLINICAL INSTRUCTOR I CLINICAL INSTRUCTOR I	6 6 6 6 6 6 6 6 6 6	ACCT CODE 10300 10300 10300 10300 10300 10300 10300 10300 10300 10300 10300 10300 10300 10300	DEPT SALARY 76,136 50,000 53,127 55,208 55,787 45,691 46,920 48,824 46,687 46,265 43,931 568,576	TOTAL SALARY
	SYLVIA WEST	ADMINISTRATIVE SPECIALIST II		30100	25,078	
	CAITLIN PIERCE	ADMINISTRATIVE SPECIALIST II		30100	21,827 62,066	
	SYLVIA WEST	CAREER SERVICE	6	30120	900	
			Total		784,970	
					701,570	
	EXERCISE & SPORTS SCIENCE					
	WILLIAM TUCKER	DEPARTMENT CHAIR/ASSOCIATE PROFESSOR	6	20100	48,450	
	WILLIAM TUCKER	DEPARTMENT CHAIR/ASSOCIATE PROFESSOR		10200 10200	48,450	
	VACANT CHARLES HERVEY	ASSISTANT COACH/INSTRUCTOR CLINICAL INSTRUCTOR I		10200	15,916	
	DAVID STRICKLAND	CLINICAL INSTRUCTOR II/ATHLETIC TRAINER		10200	68,375 61,259	
	STEVE HORNOR	CLINICAL INSTRUCTOR II/ATHLETIC TRAINER  CLINICAL INSTRUCTOR II/ATHLETIC TRAINER		10200	55,307	
	VACANT	ASSISTANT COACH/INSTRUCTOR		10200	27,501	
		7.55.57.417 657.61.7711657.51.	Ü		276,808	
					,	
	MICHAEL GALLAGHER	ASSOCIATE PROFESSOR	6	10300	62,331	
	ADAM BRUENGER	ASSOCIATE PROFESSOR	6	10300	64,357	
	THOMAS LOWDER	ASSISTANT PROFESSOR	6	10300	55,000	
	VACANT	ASSISTANT PROFESSOR	6	10300	55,000	
	HYUNG LEE	ASSISTANT PROFESSOR		10300	55,080	
	ELIZABETH SESSUM	CLINICAL INSTRUCTOR I		10300	49,318	
	ELLEN EPPING	CLINICAL INSTRUCTOR II		10300	68,978	
	ZACK DAMON	INSTRUCTOR		10300	53,000	
	AARON SMITH VACANT	CLINICAL INSTRUCTOR CLINICAL INSTRUCTOR I		10300 10300	42,330 43,604	
	VACANT KACI GRIFFIN	CLINICAL INSTRUCTOR		10300	43,604	
	ALLEN CRAWFORD	CLINICAL INSTRUCTOR II		10300	50,873	
	KIMBERLY ESKOLA	CLINICAL INSTRUCTOR II		10300	47,641	
	VACANT	CLINICAL INSTRUCTOR I		10300	45,000	
			Ü		734,012	
					•	
	SUSAN PETERSON	ADMINISTRATIVE SPECIALIST II	6	30100	23,625	
	CATHERINE WOOD	ADMINISTRATIVE SPECIALIST II	6	30100	21,827	
					45,452	
			Total		1,104,722	

		ACCT CODE	DEPT SALARY	TOTA
SCHOOL OF NURSING		6051	SALAM	JALAN
SUSAN GATTO	DEPARTMENT CHAIR/ASSOCIATE PROFESSOR	620100	55,080	
SUSAN GATTO	DEPARTMENT CHAIR/ASSOCIATE PROFESSOR	610200	55,080	
JULIE MEAUX	PROFESSOR	610300	77,102	
PAMELA ASHCRAFT	ASSOCIATE PROFESSOR	610300	66,255	
MARY GARNICA	ASSOCIATE PROFESSOR	610300	72,028	
CLINTA REED	ASSISTANT PROFESSOR (DNP)	610300	64,770	
VALERIA HART	ASSISTANT PROFESSOR	610300	71,455	
SHEILA STROMAN	ASSISTANT PROFESSOR	610300	71,310	
STACY HARRIS	ASSISTANT PROFESSOR	610300	64,674	
PRETRESCIA WALKER	ASSISTANT PROFESSOR	610300	63,500	
LAURA HALL	ASSISTANT PROFESSOR	610300	64,620	
KERRY JORDAN	ASSISTANT PROFESSOR	610300	64,631	
BRANDYE BISEK	CLINICAL INSTRUCTOR I	610300	58,650	
VACANT	CLINICAL INSTRUCTOR I	610300	58,000	
KELLY QUINN	CLINICAL INSTRUCTOR I	610300	56,692	
TRACI ELLIFF	CLINICAL INSTRUCTOR I	610300	58,845	
JENNIFER JAMES	CLINICAL INSTRUCTOR I	610300	57,630	
VACANT	CLINICAL INSTRUCTOR I	610300	58,000	
ERIN FIFER	CLINICAL INSTRUCTOR I	610300	56,500	
ANGIE CHEVES	CLINICAL INSTRUCTOR I	610300	56,661	
VACANT	ASSISTANT PROFESSOR	610300	63,000	
SHARON STONE	SENIOR CLINICAL INSTRUCTOR	610300	60,782	
LAURA GILLIS	CLINICAL INSTRUCTOR I	610300	56,661	
MYRA GRANTHAM	CLINICAL INSTRUCTOR I	610300	57,066	
		_	1,378,833	
SUSAN WOOD	EDUCATION COUNSELOR	630100	36,628	
ROSE SCHLOSSER	EDUCATION COUNSELOR	630100	38,481	
JESSICA BURKS	EDUCATION COUNSELOR	630100	35,554	
MARISA MIZE	ADMINISTRATIVE SPECIALIST II	630100	23,625	
DEBRA MILLER	ADMINISTRATIVE SPECIALIST II	630100	27,999	
VACANT	ADMINISTRATIVE SPECIALIST II	630100	23,625	
		_	185,912	
SUSAN WOOD	CAREER SERVICE	630120	600	
ROSE SCHLOSSER	CAREER SERVICE	630120	600	
DEBRA MILLER	CAREER SERVICE	630120	900	
			2,100	
		Total	1,677,005	
OCCUPATIONAL THERAPY				
JENNIFER MOORE	DEPARTMENT CHAIR/ PROFESSOR	620100	52,020	
IENNIEED MOODE	DEPARTMENT CHAIR/ PROFESSOR	610200	52,020	
JENNIFER MOORE	DEPARTMENT CHAIRY PROFESSOR			
JENNIFER MOOKE	CONTINGENCY RESERVE	610200	22,809	
JENNIFER MOURE	,	610200	22,809 74,829	
LORRIE GEORGE -PASCHAL	CONTINGENCY RESERVE  ASSOCIATE PROFESSOR	610300	74,829 70,581	
	CONTINGENCY RESERVE	_	74,829	

			ACCT	DEPT TOTAL
			CODE	SALARY SALARY
EXECUTIVE VP	TINA MANKEY	ASSOCIATE PROFESSOR	610300	69,206
& PROVOST	VERONICA ROWE	ASSISTANT PROFESSOR	610300	66,286
	DAVID STEARNS	ASSISTANT PROFESSOR	610300	63,564
	ELIZABETH LEQUIEU	CLINICAL INSTRUCTOR II	610300	64,095
	VACANT	CLINICAL INSTRUCTOR II	610300	64,317
	VACANT	ASSISTANT PROFESSOR	610300	65,000
			_	604,503
	LYNN BAKER	ADMINISTRATIVE SPECIALIST III	630100	26,031
	DONNA RUTH	ADMINISTRATIVE SPECIALIST II	630100	23,161
	DONITA HURLEY	ADMINISTRATIVE SPECIALIST II	630100	22,045
			=	71,237
	LYNN BAKER	CAREER SERVICE	630120	700
	DONITA HURLEY	CAREER SERVICE	630120	600
				1,300
		PART-TIME TEACHING	610600	19,991
			Total	022 000
			Total	823,880
	PHYSICAL THERAPY			
	NANCY REESE	DEPARTMENT CHAIR/PROFESSOR	620100	62,322
	TANGE REESE	DEFAITMENT CHANGT NOT 255 ON	020100	02,322
	NANCY REESE	DEPARTMENT CHAIR/PROFESSOR	610200	62,321
	STACEY STEPHENS	CLINICAL INSTRUCTOR II	610200	56,219
	MELISSA BOOTH	CLINICAL INSTRUCTOR II/DIRECTOR CLINICAL EDUCATION	610200	76,069
			_	194,609
	WILLIAM BANDY	PROFESSOR	610300	97,864
	STEVEN FORBUSH	ASSOCIATE PROFESSOR	610300	80,974
	MARGARET MCGEE	ASSOCIATE PROFESSOR	610300	80,357
	KEVIN GARRISON	ASSOCIATE PROFESSOR	610300	81,283
	LISA VANHOOSE	ASSOCIATE PROFESSOR	610300	77,000
	JAMES FLETCHER	ASSOCIATE PROFESSOR	610300	83,368
	CHARLOTTE YATES	ASSOCIATE PROFESSOR	610300	81,142
	LARISSA COLLIER	ASSISTANT PROFESSOR	610300	76,500
	CHAD LARIMORE	ASSISTANT PROFESSOR	610300	75,991
	LEAH LOWE	ASSISTANT PROFESSOR	610300	76,500
	TWALA MARESH	SENIOR CLINICAL INSTRUCTOR	610300	73,213
	DARLA CATHCART	CLINICAL INSTRUCTOR I	610300	70,930
				955,122
	MICHAEL HAMIZINICON	EDUCATION COUNCELOR	C20400	25 554
	MICHAEL HAWKINSON	EDUCATION COUNSELOR	630100	35,554
	PAMELA SALKELD	ADMINISTRATIVE SPECIALIST II	630100	29,436
	NANCY BOND CATURINAL SWARTTWELDER	ADMINISTRATIVE SPECIALIST II	630100	23,625
	CATHRYN SWARTZWELDER	ADMINISTRATIVE SPECIALIST II	630100	22,448
				111,063
	PAMELA SALKELD	CAREER SERVICE	630120	900
	I PINICON SACIOLO	GARLER SERVICE	030120	500
			Total	1,324,016
				,- ,- ·

		ACCT CODE	DEPT SALARY	TOTAL SALARY
PSYCHOLOGY/COUNSELING		500100		
ART GILLASPY	DEPARTMENT CHAIR/PROFESSOR	620100	55,860	
ART GILLASPY	DEPARTMENT CHAIR/PROFESSOR	610200	55,860	
JOHN MURPHY	PROFESSOR	610300	84,149	
WILLIAM LAMMERS	PROFESSOR	610300	72,278	
RONALD BRAMLETT	PROFESSOR	610300	73,401	
PAUL NAIL- PHASED RETIREMENT	PROFESSOR	610300	34,700	
ELSON BIHM	PROFESSOR	610300	71,861	
ROBERT ROWELL	ASSOCIATE PROFESSOR	610300	65,592	
JENNIFER BRINEGAR	ASSOCIATE PROFESSOR	610300	59,504	
BRIAN BOLTER	ASSOCIATE PROFESSOR	610300	88,446	
VACANT	ASSOCIATE PROFESSOR	610300	61,170	
MICHAEL SCOLES	ASSOCIATE PROFESSOR	610300	66,147	
SHAWN CHARLTON DONG XIE	ASSOCIATE PROFESSOR ASSOCIATE PROFESSOR	610300	59,777	
KENITH SOBEL	ASSOCIATE PROFESSOR ASSOCIATE PROFESSOR	610300 610300	59,849 59,788	
FEMINA VARGHESE	ASSOCIATE PROFESSOR	610300	60,237	
HEATHER MARTENS	ASSISTANT PROFESSOR	610300	56,806	
DARSHON ANDERSON	ASSISTANT PROFESSOR	610300	56,203	
ALEXANDROS MARAJAKIS	ASSISTANT PROFESSOR	610300	55,080	
MARC SESTIR	ASSISTANT PROFESSOR	610300	55,111	
SHANNON RIEDMUELLER	CLINICAL INSTRUCTOR I	610300	41,096	
VEDA CHARLTON	CLINICAL INSTRUCTOR I	610300	41,507	
			1,222,702	
PATRICIA WILSON	ADMINISTRATIVE SPECIALIST III	630100	29,032	
ANNETTE HARRIS	ADMINISTRATIVE SPECIALIST II	630100	23,161	
			52,193	
PATRICIA WILSON	CAREER SERVICE	630120	800	
ANNETTE HARRIS	CAREER SERVICE	630120	600	
			1,400	
		Total	1,388,015	
DEPARTMENT OF COMMUNICATION SCIENCE AND DISORDERS				
DEE LANCE	DEPARTMENT CHAIR/ASSOCIATE PROFESSOR	620100	51,510	
DEE LANCE	DEPARTMENT CHAIR/ASSOCIATE PROFESSOR	610200	51,510	
KATHY MCDANIEL	CLINICAL INSTRUCTOR II	610200	71,263	
			122,773	
VACANT	ASSISTANT PROFESSOR	610300	60,000	
JAMES THURMAN	ASSOCIATE PROFESSOR	610300	67,665	
VACANT	ASSISTANT PROFESSOR	610300	60,000	
BRENT GREGG	ASSOCIATE PROFESSOR	610300	68,274	
BEULA MAGIMAIRAJ	ASSISTANT PROFESSOR	610300	62,842	
SUNJUNG KIM	ASSISTANT PROFESSOR	610300	63,036	
JING YANG	ASSISTANT PROFESSOR	610300	61,812	
TOWINO PARAMBY	ASSISTANT PROFESSOR	610300	60,782	
NATALIE BENAFIELD	CLINICAL INSTRUCTOR I	610300	68,302	
CANDICE ROBINSON	CLINICAL INSTRUCTOR I	610300	63,048	

EXECUTIVE VP & PROVOST	BARBARA JONES RICHELLE WEESE	CLINICAL INSTRUCTOR I CLINICAL INSTRUCTOR I		ACCT CODE 610300 610300	DEPT SALARY 64,309 61,200 761,270	TOTAL SALARY
	LESLIE GEORGE KRISTIN JETTS	ADMINISTRATIVE SPECIALIST III ADMINISTRATIVE SPECIALIST II		630100 630100	26,812 25,829 52,641	
	LESLIE GEORGE	CAREER SERVICE		630120	600	
			Total		988,794	
	MILITARY SCIENCE JENNIFER ANDERSON	ADMINISTRATIVE SPECIALIST II		630100	22,487	
			Total		22,487	
	DEAN/LIBERAL ARTS					
	MAURICE LEE	ACADEMIC DEAN/PROFESSOR		620100	144,365	
	PETER MEHL	ASSOCIATE DEAN/PROFESSOR		620100	51,394 195,759	102,787
					195,759	
	MAURICE LEE	CAREER SERVICE		620120	700	
	KERRY NICHOLS	ADMINISTRATIVE SPECIALIST III		630100	41,036	
	VICKI RAWLS	ADMINISTRATIVE SPECIALIST II		630100	23,625	
					64,661	
	KERRY NICHOLS	CAREER SERVICE		630120	900	
			Total		262,020	
	DEAN/LIBERAL ARTS-PART TIME TEACHING					
		PART-TIME TEACHING		610600	147,200	
			Total		147,200	
	ENGLISH					
	CONRAD SHUMAKER	INTERIM DEPARTMENT CHAIR/PROFESSOR		620100	49,980	
	CONRAD SHUMAKER	INTERIM DEPARTMENT CHAIR/PROFESSOR		610200	49,980	
	HENRY ROGERS III- PHASED RETIREMENT	PROFESSOR		610300	41,932	
	WAYNE STENGEL	PROFESSOR		610300	75,761	
	RAYMOND JEAN FRONTAIN	PROFESSOR		610300	74,220	
	MICHAEL SCHAEFER	PROFESSOR		610300	72,032	
	JAMES FOWLER	PROFESSOR		610300	68,989	
	BI-LING CHEN	ASSOCIATE PROFESSOR		610300	58,441	
	MARY MAROTTE	ASSOCIATE PROFESSOR		610300	58,974	
	RICHARD GAUGHAN	ASSOCIATE PROFESSOR		610300	59,608	
	SONYA FRITZ	ASSOCIATE PROFESSOR		610300	59,798	
	DEWAYNE COLEMAN	ASSOCIATE PROFESSOR		610300	59,714	
	PAIGE REYNOLDS	ASSOCIATE PROFESSOR		610300	59,974	
	MELISSA SMITH	ASSISTANT PROFESSOR		610300	55,729	

EXECUTIVE VP & PROVOST	LORI LEAVELL GLENN JELLENIK STACY LETTMAN KATHERINE WILLIS VACANT MELISSA EUBANKS	ASSISTANT PROFESSOR ASSISTANT PROFESSOR ASSISTANT PROFESSOR ASSISTANT PROFESSOR LECTURER I  ADMINISTRATIVE SPECIALIST II	61 61 61 61	CCCT	DEPT SALARY 54,105 53,000 54,060 54,060 41,874 ,002,271 22,487	TOTAL
			Total	1	,124,718	
				-	,124,710	
	<u>HISTORY</u>					
	WENDY LUCAS	DEPARTMENT CHAIR/PROFESSOR	62	10100	46,614	
	WENDY LUCAS	DEPARTMENT CHAIR/PROFESSOR	C1	.0200	46 614	
	CHRIS CRAUN	ASSISTANT PROFESSOR/MINTON COMMUTER MASTER		.0200	46,614 34,192	68,383
	CIRIS CRAON	ASSISTANT PROFESSOR/WINTON COMMOTER WASTER	01	.0200	80,806	00,303
					80,800	
	KENNETH BARNES	PROFESSOR	61	.0300	84,301	
	DAVID WELKY	PROFESSOR	61	.0300	68,392	
	MICHAEL ROSENOW	ASSOCIATE PROFESSOR	61	.0300	60,177	
	DON JONES	ASSOCIATE PROFESSOR	61	.0300	71,372	
	STORY MATKIN-RAWN	ASSOCIATE PROFESSOR	61	.0300	59,217	
	DAVID O'HARA	ASSOCIATE PROFESSOR	61	.0300	60,309	
	ROGER PAULY	ASSOCIATE PROFESSOR	61	.0300	60,587	
	SONIA TOUDJI	ASSISTANT PROFESSOR		.0300	54,663	
	ZACHARY SMITH	ASSISTANT PROFESSOR		.0300	54,060	
	VAUGHN SCRIBNER	ASSISTANT PROFESSOR		.0300	54,060	
	KRISTEN EPPS	ASSISTANT PROFESSOR		.0300	53,570	
	MICHAEL KITHINJI	ASSISTANT PROFESSOR		.0300		
	PATSY RAMSEY				55,693	
		SENIOR LECTURER		.0300	57,150	
	KIMBERLY LITTLE	LECTURER I		.0300	51,394	
	TRACIE RUSHING	LECTURER I		.0300	42,032	
	BUCKLEY FOSTER	LECTURER I	61	.0300	47,286	
					934,263	
	JUDY HUFF	ADMINISTRATIVE SPECIALIST III	63	30100	27,348	
					,-	
	JUDY HUFF	CAREER SERVICE	63	0120	800	
		•	Total	1	,089,831	
	PHILOSOPHY & RELIGION					
	CHARLES HARVEY	DEPARTMENT CHAIR/PROFESSOR	62	10100	52,897	
	CHADLES HADVEY	DEDARTMENT CHAIR/DROFFCCOR		0200	E2 00C	
	CHARLES HARVEY	DEPARTMENT CHAIR/PROFESSOR		.0200	52,896	102 707
	PETER MEHL	PROFESSOR/ASSOCIATE DEAN		.0200		102,787
	JACOB HELD	ASSOCIATE PROFESSOR/DIRECTOR OF UCA CORE	61	.0200	40,544	81,088
					144,833	
	CLAYTON CROCKETT	PROFESSOR	61	.0300	66,597	
	TAINE DUNCAN	ASSOCIATE PROFESSOR		.0300	59,032	
	JAMES DEITRICK	ASSOCIATE PROFESSOR  ASSOCIATE PROFESSOR		.0300		
					63,109	
	JESSE BUTLER	ASSOCIATE PROFESSOR	61	.0300	59,920	

BENJAMIN RIDER	ASSOCIATE PROFESSOR	ACCT CODE 610300	DEPT TOTAL SALARY SALARY 60,085
NICHOLAS BRASOVAN	ASSISTANT PROFESSOR	610300	54,212
VACANT	ASSISTANT PROFESSOR	610300	53,000
GARY THIHER	LECTURER I	610300	47,783
PHILLIP SPIVEY	SENIOR LECTURER	610300	51,814
			515,552
KIMBERLY NEWMAN	ADMINISTRATIVE SPECIALIST II	630100	23,625
		Total	736,907
POLITICAL SCIENCE			
CLAY ARNOLD	DEPARTMENT CHAIR/PROFESSOR	620100	48,922
	, , , , , , , , , , , , , , , , , , , ,		-,-
CLAY ARNOLD	DEPARTMENT CHAIR/PROFESSOR	610200	48,921
GARY WEKKIN- PHASED RETIREMENT	PROFESSOR	610300	19,851
JOHN PASSE SMITH	PROFESSOR	610300	69,650
TOM MCINNIS	PROFESSOR	610300	68,574
STEPHANIE BELLAR	PROFESSOR	610300	87,567
MARK MULLENBACH	ASSOCIATE PROFESSOR	610300	62,089
KIM HOFFMAN	ASSOCIATE PROFESSOR	610300	62,835
MARY SULLIVAN	ASSOCIATE PROFESSOR	610300	59,045
JOSEPH HOWARD	ASSOCIATE PROFESSOR	610300	58,496
GIZACHEW TIRUNEH	ASSOCIATE PROFESSOR	610300	58,990
TUCKER STALEY	ASSISTANT PROFESSOR	610300	53,570
HEATHER YATES	ASSISTANT PROFESSOR	610300	53,900
			654,567
LINDA TAYLOR	ADMINISTRATIVE SPECIALIST II	630100	23,161
		Total	775,571
SOCIOLOGY, CRIMONOLOGY, & ANTHROPOLOGY			
ED POWERS	DEPARTMENT CHAIR/ASSOCIATE PROFESSOR	620100	45,900
ED POWERS	DEPARTMENT CHAIR/ASSOCIATE PROFESSOR	610200	45,900
JANET WILSON	PROFESSOR	610300	80,752
JOHN TOTH	ASSOCIATE PROFESSOR	610300	71,400
RIFAT AKHTER	ASSOCIATE PROFESSOR	610300	59,016
DOUGLAS GEORGE	ASSOCIATE PROFESSOR	610300	59,376
DUNCAN MCKINNON	ASSISTANT PROFESSOR	610300	53,890
SHERRY SKAGGS	ASSISTANT PROFESSOR	610300	53,570
MATTHEW MOORE	ASSISTANT PROFESSOR	610300	53,000
SUSAN RICH	ASSOCIATE PROFESSOR	610300	58,707
STACY LOM	ASSISTANT PROFESSOR	610300	53,570
DESMOND JONES	LECTURER I	610300	40,768
			584,049
MARY CRAWFORD	ADMINISTRATIVE SPECIALIST II	630100	23,625

MARY CRAWFORD	CAREER SERVICE	ACCT CODE 630120	DEPT SALARY 600	TOTAL SALARY
		Total	700,074	
WORLD LANGUAGE, LITERATURES & CULTURES				
PHILLIP BAILEY	DEPARTMENT CHAIR/ PROFESSOR	620100	50,767	
GUO-OU ZHUANG	DIRECTOR OF CONFUCIUS INSTITUTE/ASSOCIATE PROFESSOR	620100	39,817	
			90,584	
PHILLIP BAILEY	DEPARTMENT CHAIR/ PROFESSOR	610200	50,767	
GUO-OU ZHUANG	DIRECTOR OF CONFUCIUS INSTITUTE/ASSOCIATE PROFESSOR	610200	39,816	
SHARON WILKES	SENIOR LAB INSTRUCTOR	610200	53,413	
			143,996	
LYNN BURLEY	ASSOCIATE PROFESSOR	610300	61,240	
JOHN PARRACK	ASSOCIATE PROFESSOR	610300	62,415	
JAIME ZAMBRANO	ASSOCIATE PROFESSOR	610300	64,705	
ALANA REID	ASSOCIATE PROFESSOR	610300	59,530	
TRAVIS SORENSON	ASSOCIATE PROFESSOR	610300	60,144	
HORST LANGE	ASSOCIATE PROFESSOR	610300	62,369	
JENNIFER PARRACK KRISTIN OKOLI	ASSISTANT PROFESSOR ASSISTANT PROFESSOR	610300 610300	58,397 53,000	
ALEJANDRO GONZALEZ	ASSISTANT PROFESSOR	610300	52,000	
KATELYN KNOX	ASSISTANT PROFESSOR	610300	54,896	
JIA ZHU	ASSISTANT PROFESSOR	610300	54,076	
RAMON ESCAMILLA	ASSISTANT PROFESSOR	610300	52,209	
LAUREN MILLER	INSTRUCTOR	610300	52,000	
COURTNEY BARR	LECTURER I	610300	44,299	
			791,280	
RUTH CLAYTON	ADMINISTRATIVE SPECIALIST III	630100	27,348	
RUTH CLAYTON	CAREER SERVICE	630120	600	
		Total	1,053,808	
INTENSIVE ENGLISH				
MAYRA FLOWERS	DIRECTOR OF INTENSIVE ENGLISH PROGRAM/LECTURER I	620100	29,713	
LISA SHOEMAKE	PROJECT MANAGER	620100	43,293	
			73,006	
LISA SHOEMAKE	CAREER SERVICE	620120	900	
MAYRA FLOWERS	DIRECTOR OF INTENSIVE ENGLISH PROGRAM/LECTURER I	610200	29,714	
CHERYL STREIFF-VENA	SENIOR LECTURER	610300	49,220	
MEREDITH KEMPER	LECTURER II	610300	44,138	
LISA MOMMSEN	LECTURER I	610300	42,290	
AMANDA BRUCE	LECTURER I	610300	40,800	
LISA CARMACK	LECTURER I	610300	41,035	
LYNN SCHAEFER	SENIOR LECTURER	610300	52,242	
			269,725	

		ACCT CODE	DEPT SALARY	TOTAL SALARY
CARRIE ALLENDER	ADMINISTRATIVE ASSISTANT II	630100	21,827	
	EMERGENCY HIRE TEACHING	610340	34,680	
	PART-TIME TEACHING	610600	52,000	
	TEACHING OVERLOAD	610700	7,800	
		Total	489,652	
DEAN/NATURAL SCIENCE/MATH				
STEPHEN ADDISON	ACADEMIC DEAN/PROFESSOR	620100	149,379	02.670
GIANETTA ADAMS	ASSOCIATE DEAN/ASSOCIATE PROFESSOR	620100	46,840	93,679
			196,219	
JOHN BLACK	INFORMATION SYSTEMS ANALYST	630100	39,186	
ROBERTA EUBANK	INFORMATION SYSTEMS ANALYST	630100	39,148	
DAYNA BILDERBACK	ADMINISTRATIVE SPECIALIST III	630100	27,775	
TRACY MCGARRITY	ADMINISTRATIVE SPECIALIST II	630100	22,045	
			128,154	
ROBERTA EUBANK	CAREER SERVICE	630120	600	
	MATH & SCIENCE EDUCATION STIPEND	620115	12,500	
		Total	337,473	
BIOLOGY				
BRENT HILL	INTERIM DEPARTMENT CHAIR/PROFESSOR	620100	46,861	
	· ·		ŕ	
GIANETTA ADAMS	ASSOCIATE PROFESSOR/ASSOCIATE DEAN	610200	46,839	93,679
BRENT HILL	INTERIM DEPARTMENT CHAIR/PROFESSOR	610200	46,861	
			93,700	
WILLIAMA CACIL	pportscop	64.0200	02.520	
WILLIAM CASH	PROFESSOR	610300	82,530	
DAVID DUSSOURD BARBARA CLANCY	PROFESSOR PROFESSOR	610300 610300	79,946 70,561	
STEVEN ADAMS	PROFESSOR	610300	67,093	
JOHN CHOINSKI JR	PROFESSOR	610300	81,119	
SALLY ENTREKIN	ASSOCIATE PROFESSOR	610300	60,386	
MARY MCDONALD	ASSOCIATE PROFESSOR	610300	65,567	
MARK BLAND	ASSOCIATE PROFESSOR	610300	62,588	
VACANT	ASSOCIATE PROFESSOR	610300	67,980	
KATHERINE LARSON	ASSOCIATE PROFESSOR	610300	67,209	
RICHARD NOYES	ASSOCIATE PROFESSOR	610300	58,967	
BENJAMIN ROWLEY	ASSOCIATE PROFESSOR	610300	58,813	
JEFFERY PADBERG	ASSOCIATE PROFESSOR	610300	59,253	
KARI NAYLOR	ASSISTANT PROFESSOR	610300	56,104	
CALIN MARIAN	ASSISTANT PROFESSOR	610300	57,269	
BENJAMIN WAGGONER	ASSISTANT PROFESSOR	610300	57,168	
TAMARA HASELKORN	ASSISTANT PROFESSOR	610300	56,000	
MATTHEW GIFFORD	ASSISTANT PROFESSOR	610300	56,661	
MELINDA FARRIS	ASSISTANT PROFESSOR	610300	55,631	
ARIJIT MUKHERJEE	ASSISTANT PROFESSOR	610300	57,878	

		AC CO		
EXECUTIVE VP	JERRY MIMMS	SENIOR LECTURER 610		
& PROVOST	MICHAEL MARTIN	SENIOR LECTURER 610		
a	ROGER WAINWRIGHT	LECTURER II 610		
	KRISTINE HICKS	LECTURER II 610		
	STEVEN KARAFIT	LECTURER I 610		
	CANDICE THOMAS	LECTURER I 610		
	ZAIDA GOMEZ-KRAMER	SENIOR LECTURER 610		
	LAURIE WARREN	LECTURER II 610	300 47,897	
	KRISTA PEPPERS	LECTURER II 610		
	LEAH HORTON	LECTURER II 610	300 47,375	
			1,807,358	_
	KATHERINE SMILEY	ADMINISTRATIVE SPECIALIST III 630	100 29,230	
	JABIN MILLER	LABORATORY COORDINATOR 630	100 24,791	
	JENNIFER HARPER	LABORATORY COORDINATOR 630	100 24,065	
	KATHRYN SAUNDERS	ADMINISTRATIVE SPECIALIST II 630	100 23,161	
	SANDRA NILZ	ADMINISTRATIVE SPECIALIST II 630	100 21,827	_
			123,074	-
	KATHERINE SMILEY	CAREER SERVICE 630	120 600	
	KATHERINE SWILLET	CAREEN SERVICE 050	120 600	
		PART-TIME TEACHING 610	32,200	
		TEACHING OVERLOAD 610	700 10,400	
		Total	2,114,193	
	CHEMISTRY			
	PATRICK DESROCHERS	DEPARTMENT CHAIR/PROFESSOR 620	100 51,015	
	TATMER DESIROCHERS	SECONOMIC CONTROL CONT	51,015	
	PATRICK DESROCHERS	DEPARTMENT CHAIR/PROFESSOR 610	200 51,015	
	FAITH YARBERRY	LECTURER II/RESIDENT MASTER 610	200 31,548	63,096
			82,563	-
	WILLIAM TAYLOR	PROFESSOR 610		
	MELISSA KELLEY	PROFESSOR 610	,	
	RICHARD TARKKA	PROFESSOR 610		
	ROBERT MAULDIN	PROFESSOR 610		
	LORI ISOM	PROFESSOR 610		
	DONALD PERRY	PROFESSOR 610		
	KAREN STEELMAN	PROFESSOR 610		
	KENNETH CARTER	ASSOCIATE PROFESSOR 610		
	KAREN WEAVER	ASSISTANT PROFESSOR 610		
	KRISTEN DOOLEY	ASSISTANT PROFESSOR 610		
	NATHAN MEREDITH	ASSISTANT PROFESSOR 610		
	GREGORY NAUMIEC	ASSISTANT PROFESSOR 610		
	VICTORIA DUNLAP	ASSISTANT PROFESSOR 610		
	LEI YANG	ASSISTANT PROFESSOR 610		
	MARSHA MASSEY	LECTURER I 610	300 <u>45,000</u> 933,617	
			933,617	
	CHRISTY PEEL	ADMINISTRATIVE SPECIALIST III 630	100 27,225	
	BENJAMIN SCHEUTER	LABORATORY COORDINATOR 630		
			51,290	_

#### ACCT DEPT TOTAL CODE SALARY SALARY PART-TIME TEACHING 610600 19,184 1,137,669 Total COMPUTER SCIENCE MEHEMMED CELEBI DEPARTMENT CHAIR/PROFESSOR 620100 63,500 MEHEMMED CELEBI DEPARTMENT CHAIR/PROFESSOR 610200 63,500 CHENYI HU PROFESSOR 610300 115,987 YU SUN PROFESSOR 610300 92,881 SHENGLI SHENG ASSOCIATE PROFESSOR 610300 83,008 BERNARD CHEN ASSOCIATE PROFESSOR 610300 81,671 VAMSI PARUCHURI ASSOCIATE PROFESSOR 610300 81,732 SINAN KOCKARA ASSOCIATE PROFESSOR 610300 81,671 VACANT ASSOCIATE PROFESSOR 610300 89,563 MAHMUT KARAKAYA ASSISTANT PROFESSOR 610300 75,000 77,783 TANSEL HALIC ASSISTANT PROFESSOR 610300 MARK SMITH SENIOR LECTURER 610300 59,732 KAREN THESSING LECTURER II 610300 58,200 VACANT ASSISTANT PROFESSOR 610300 80,000 977,228 JACOB CORKRAN COMPUTER SYSTEMS ADMINISTRATOR 630100 40,905 27,348 DIANA WATKINS ADMINISTRATIVE SPECIALIST III 630100 68,253 DIANA WATKINS CAREER SERVICE 630120 900 PART-TIME TEACHING 610600 10,400 TEACHING OVERLOAD 610700 5,200 Total 1,188,981 MATHEMATICS RAMESH GARIMELLA DEPARTMENT CHAIR/PROFESSOR 620100 55,899 RAMESH GARIMELLA DEPARTMENT CHAIR/PROFESSOR 610200 55,899 VACANT ASSISTANT PROFESSOR 610300 60,000 DANIEL ARRIGO **PROFESSOR** 610300 78,857 CAROLYN PINCHBACK PROFESSOR 610300 72,706 VACANT ASSOCIATE PROFESSOR 610300 60,582 GEORGE BRATTON ASSOCIATE PROFESSOR 610300 68,016 JEAN MCGEHEE ASSOCIATE PROFESSOR 610300 61,535 LONG LE 610300 59,528 ASSOCIATE PROFESSOR R.B. LENIN ASSOCIATE PROFESSOR 610300 62,752 FRED HICKLING ASSOCIATE PROFESSOR 610300 63,886 CHARLES WATSON ASSOCIATE PROFESSOR 610300 64,835 WEIJIU LIU ASSOCIATE PROFESSOR 610300 60,606 PATRICK CARMACK ASSOCIATE PROFESSOR 610300 64,916 NESRIN SAHIN ASSISTANT PROFESSOR 610300 55,080 JANET NAKARMI ASSISTANT PROFESSOR 610300 53,500

**EXECUTIVE VP** 

& PROVOST

EXECUTIVE VP	JEFFREY BEYERL	ASSISTANT PROFESSOR	ACCT CODE 610300	<b>DEPT SALARY</b> 56,744	TOTAL SALARY
& PROVOST	JASON MARTIN	ASSISTANT PROFESSOR	610300	64,814	
u	JAMES FETTERLY	ASSISTANT PROFESSOR	610300	58,140	
	LOI BOOHER	LECTURER II	610300	43,614	
				1,110,111	
	BRENDA GRAHAM	ADMINISTRATIVE SPECIALIST II	630100	26,867	
	ANNETTE WOLOSZYN	ADMINISTRATIVE SPECIALIST II	630100	21,827	
				48,694	
	BRENDA GRAHAM	CAREER SERVICE	630120	900	
		EMERGENCY HIRE	610340	40,000	
		PART-TIME TEACHING	610600	16,000	
			Total	1,327,503	
	UCA STEM INSTITUTE				
	UMADEVI GARIMELLA	DIRECTOR	620100	73,996	
	ANITA LUYET	ADMINISTRATIVE SPECIALIST II	630100	23,625	
	ANITA LUYET	CAREER SERVICE	630120	600	
			Total	98,221	
	PHYSICS & ASTRONOMY				
	CARL FREDERICKSON	DEPARTMENT CHAIR/ASSOCIATE PROFESSOR	620100	49,840	
	CARL FREDERICKSON	DEPARTMENT CHAIR/ASSOCIATE PROFESSOR	610200	49,840	
	RAHUL MEHTA	PROFESSOR	610300	74,216	
	WILLIAM SLATON	PROFESSOR	610300	70,904	
	SCOTT AUSTIN	ASSOCIATE PROFESSOR	610300	62,651	
	NORMAN GAISER	ASSOCIATE PROFESSOR	610300	62,823	
	AZIDA WALKER	ASSOCIATE PROFESSOR	610300	59,612	
	DEBRA BURRIS	ASSOCIATE PROFESSOR	610300	61,999	
	BALRAJ MENON	ASSISTANT PROFESSOR	610300	57,418	
	ANDREW MASON	ASSISTANT PROFESSOR	610300	56,806	
	NANCY GETSON	SENIOR LECTURER	610300	55,957	
				562,386	
	ALLAN ROISEN	INSTRUMENTATION TECHNICIAN	630100	31,004	
	NANCY MCDANIEL	ADMINISTRATIVE SPECIALIST II	630100	23,230	
				54,234	
	ALLAN ROISEN	CAREER SERVICE	630120	700	
		EMERGENCY HIRE	610340	40,000	
			Total	757,000	

RADIATION SAFETY EQUIPMENT VACANT	RADIATION SAFETY OFFICER	ACCT CODE 620115	DEPT SALARY 3,980	TOTAL SALARY
		Total	3,980	
<u>GEOGRAPHY</u>				
JEFFREY ALLENDER	DEPARTMENT CHAIR/ASSISTANT PROFESSOR	620100	42,840	
MICHAEL YODER	ASSOCIATE PROFESSOR/DIRECTOR OF MSCED	620100	38,619	
			81,459	
JEFFREY ALLENDER	DEPARTMENT CHAIR/ASSISTANT PROFESSOR	610200	42,840	
MICHAEL YODER	ASSOCIATE PROFESSOR/DIRECTOR OF MSCED	610200	38,618	
		_	81,458	
CTERLIEN OLCONNELL	ACCICTANT PROFESSOR	610300	FC 124	
STEPHEN O'CONNELL WILLIAM FLATLEY	ASSISTANT PROFESSOR ASSISTANT PROFESSOR	610300 610300	56,134 55,000	
MATTHEW CONNOLLY	ASSISTANT PROFESSOR	610300	56,661	
BROOKS PEARSON	ASSISTANT PROFESSOR	610300	62,343	
MARY PASSE SMITH	SENIOR LECTURER	610300	52,512	
		_	282,650	
SUZANNE ROGERS	ADMINISTRATIVE SPECIALIST III	630100	30,898	
SUZANNE ROGERS	CAREER SERVICE	630120	900	
SUZANNE ROGERS	CAREER SERVICE	630120	900 477,365	
	CAREER SERVICE			
EXECUTIVE VICE PRESIDENT & PROVOST		Total	477,365	
EXECUTIVE VICE PRESIDENT & PROVOST STEVEN RUNGE	EXECUTIVE VICE PRESIDENT/PROVOST/PROFESSOR	<b>Total</b> 620100	477,365 193,122	
EXECUTIVE VICE PRESIDENT & PROVOST STEVEN RUNGE LORI HUDSPETH	EXECUTIVE VICE PRESIDENT/PROVOST/PROFESSOR PROJECT MANAGER	<b>Total</b> 620100 620100	477,365 193,122 52,540	
EXECUTIVE VICE PRESIDENT & PROVOST STEVEN RUNGE	EXECUTIVE VICE PRESIDENT/PROVOST/PROFESSOR	<b>Total</b> 620100	477,365 193,122	
EXECUTIVE VICE PRESIDENT & PROVOST STEVEN RUNGE LORI HUDSPETH SUZANNE MASSEY	EXECUTIVE VICE PRESIDENT/PROVOST/PROFESSOR PROJECT MANAGER PROJECT COORDINATOR	<b>Total</b> 620100 620100 620100	477,365 193,122 52,540 37,829	
EXECUTIVE VICE PRESIDENT & PROVOST STEVEN RUNGE LORI HUDSPETH SUZANNE MASSEY ROBIN VOSS	EXECUTIVE VICE PRESIDENT/PROVOST/PROFESSOR PROJECT MANAGER PROJECT COORDINATOR PROJECT COORDINATOR	620100 620100 620100 620100	477,365 193,122 52,540 37,829 46,236 329,727	
EXECUTIVE VICE PRESIDENT & PROVOST STEVEN RUNGE LORI HUDSPETH SUZANNE MASSEY	EXECUTIVE VICE PRESIDENT/PROVOST/PROFESSOR PROJECT MANAGER PROJECT COORDINATOR PROJECT COORDINATOR CAREER SERVICE	620100 620100 620100 620100 620120	477,365 193,122 52,540 37,829 46,236 329,727	
EXECUTIVE VICE PRESIDENT & PROVOST STEVEN RUNGE LORI HUDSPETH SUZANNE MASSEY ROBIN VOSS  LORI HUDSPETH	EXECUTIVE VICE PRESIDENT/PROVOST/PROFESSOR PROJECT MANAGER PROJECT COORDINATOR PROJECT COORDINATOR	620100 620100 620100 620100	477,365 193,122 52,540 37,829 46,236 329,727	
EXECUTIVE VICE PRESIDENT & PROVOST STEVEN RUNGE LORI HUDSPETH SUZANNE MASSEY ROBIN VOSS  LORI HUDSPETH	EXECUTIVE VICE PRESIDENT/PROVOST/PROFESSOR PROJECT MANAGER PROJECT COORDINATOR PROJECT COORDINATOR CAREER SERVICE	620100 620100 620100 620100 620120	477,365 193,122 52,540 37,829 46,236 329,727 800 600	
EXECUTIVE VICE PRESIDENT & PROVOST STEVEN RUNGE LORI HUDSPETH SUZANNE MASSEY ROBIN VOSS  LORI HUDSPETH ROBIN VOSS	EXECUTIVE VICE PRESIDENT/PROVOST/PROFESSOR PROJECT MANAGER PROJECT COORDINATOR PROJECT COORDINATOR  CAREER SERVICE CAREER SERVICE	620100 620100 620100 620100 620100 620120 620120	477,365  193,122 52,540 37,829 46,236 329,727  800 600 1,400	
EXECUTIVE VICE PRESIDENT & PROVOST STEVEN RUNGE LORI HUDSPETH SUZANNE MASSEY ROBIN VOSS  LORI HUDSPETH ROBIN VOSS	EXECUTIVE VICE PRESIDENT/PROVOST/PROFESSOR PROJECT MANAGER PROJECT COORDINATOR PROJECT COORDINATOR  CAREER SERVICE CAREER SERVICE	620100 620100 620100 620100 620120 620120 630100	477,365  193,122 52,540 37,829 46,236 329,727 800 600 1,400 35,910	
EXECUTIVE VICE PRESIDENT & PROVOST STEVEN RUNGE LORI HUDSPETH SUZANNE MASSEY ROBIN VOSS  LORI HUDSPETH ROBIN VOSS  ALYSON MCENTIRE	EXECUTIVE VICE PRESIDENT/PROVOST/PROFESSOR PROJECT MANAGER PROJECT COORDINATOR PROJECT COORDINATOR  CAREER SERVICE CAREER SERVICE	620100 620100 620100 620100 620120 620120 630100	477,365  193,122 52,540 37,829 46,236 329,727 800 600 1,400 35,910	
EXECUTIVE VICE PRESIDENT & PROVOST STEVEN RUNGE LORI HUDSPETH SUZANNE MASSEY ROBIN VOSS  LORI HUDSPETH ROBIN VOSS  ALYSON MCENTIRE	EXECUTIVE VICE PRESIDENT/PROVOST/PROFESSOR PROJECT MANAGER PROJECT COORDINATOR PROJECT COORDINATOR  CAREER SERVICE CAREER SERVICE COMPUTER SUPPORT SPECIALIST	620100 620100 620100 620100 620120 620120 630100	477,365 193,122 52,540 37,829 46,236 329,727 800 600 1,400 35,910 367,037	
EXECUTIVE VICE PRESIDENT & PROVOST STEVEN RUNGE LORI HUDSPETH SUZANNE MASSEY ROBIN VOSS  LORI HUDSPETH ROBIN VOSS  ALYSON MCENTIRE  ASSOCIATE PROVOST JONATHAN GLENN	EXECUTIVE VICE PRESIDENT/PROVOST/PROFESSOR PROJECT MANAGER PROJECT COORDINATOR PROJECT COORDINATOR  CAREER SERVICE CAREER SERVICE  COMPUTER SUPPORT SPECIALIST	620100 620100 620100 620100 620120 620120 630100  Total	477,365  193,122 52,540 37,829 46,236 329,727 800 600 1,400 35,910 367,037 143,825 115,671 139,097	
EXECUTIVE VICE PRESIDENT & PROVOST STEVEN RUNGE LORI HUDSPETH SUZANNE MASSEY ROBIN VOSS  LORI HUDSPETH ROBIN VOSS  ALYSON MCENTIRE  ASSOCIATE PROVOST JONATHAN GLENN KURT BONIECKI	EXECUTIVE VICE PRESIDENT/PROVOST/PROFESSOR PROJECT MANAGER PROJECT COORDINATOR PROJECT COORDINATOR  CAREER SERVICE CAREER SERVICE  COMPUTER SUPPORT SPECIALIST  ASSOCIATE PROVOST/PROFESSOR ASSOCIATE PROVOST/PROFESSOR	620100 620100 620100 620100 620120 620120 630100 Total	477,365 193,122 52,540 37,829 46,236 329,727 800 600 1,400 35,910 367,037	

OFFICE OF ASSESSMENT			ACCT CODE	DEPT SALARY	TOTAL SALARY
VACANT	DIRECTOR OF ASSESSMENT		620100	80,000	
CENTER FOR TEACHING EXCELLENCE		Total		80,000	
AMY HAWKINS	DIRECTOR/ASSISTANT PROFESSOR		620100	36,572	73,144
VICKI PARISH	INSTRUCTIONAL DESIGNER		620100	52,020	
KEVIN CASEY	ONLINE INSTRUCTIONAL DESIGNER		620100	50,000 138,592	
MARCIA SMITH	ADMINISTRATIVE SPECIALIST III		630100	28,831	
				,	
MARCIA SMITH	CAREER SERVICE		630120	600	
		Total		168,023	
HONORS COLLEGE					
RICHARD SCOTT	DEAN/PROFESSOR		620100	57,170	
PATRICIA SMITH	ASSISTANT DEAN/ASSISTANT PROFESSOR		620100	36,450 93,620	
				33,020	
RICHARD SCOTT	DEAN/PROFESSOR		610200	57,170	
PATRICIA SMITH	ASSISTANT DEAN/ASSISTANT PROFESSOR		610200	36,450	
				93,620	
DONNA BOWMAN	PROFESSOR		610300	71,945	
ALLISON WALLACE	ASSOCIATE PROFESSOR		610300	61,105	
ADAM FRANK ELLEN HOSTETTER	ASSOCIATE PROFESSOR ASSISTANT PROFESSOR		610300 610300	56,286 54,101	
DOUGLAS CORBITT	LECTURER I		610300	43,985	
CYNTHIA LEA	LECTURER I		610300	40,000	
				327,422	
THOMAS BERTRAM	NETWORK SUPPORT ANALYST		630100	38,905	
LANITA ADDISON	ADMINISTRATIVE SPECIALIST II		630100	23,625	
				62,530	
THOMAS BERTRAM	CAREER SERVICE		630120	600	
LANITA ADDISON	CAREER SERVICE		630120	700	
				1,300	
	PART-TIME TEACHING		610600	15,600	
	TEACHING OVERLOAD		610700	7,800	
		Total		601,892	
LICA CODE/CENEDAL EDUCATION					
UCA CORE/GENERAL EDUCATION  JACOB HELD	DIRECTOR/ASSOCIATE PROFESSOR		620100	40,544	81,088
					,
		Total		40,544	

EXECUTIVE VP	INSTRUCTIONAL RESERVES			ACCT CODE	DEPT SALARY	TOTAL SALARY
& PROVOST	INSTRUCTIONAL RESERVES	CONTINGENCY RESERVE		610300	97,238	
		CONTINGENCY RESERVE		610340	45,000	
		CONTINGENCY RESERVE		620100	83,818	
		CONTINGENCY RESERVE		630100	38,653	
			Total		264,709	
	PROVOST'S PART-TIME TEACHING POOL	PART-TIME TEACHING		610600	204,606	
		TEACHING OVERLOAD		610700	52,000	
			Total		256,606	
	SABBATICALS					
	<u>anominana</u>	PART TIME TEACHING		620100	48,000	
			Total		48,000	
	ATHLETIC ACADEMIC ADVISING					
	SCOTT BREZEE	DIRECTOR OF ATHLETIC ACADEMIC ADVISING		620100	48,419	
	ANDREW FAULKNER	EDUCATION COUNSELOR		630100	38,481	
	JAIME ASHMORE	EDUCATION COUNSELOR		630100	37,727	
	CARMEN WEBB	ADMINISTRATIVE SPECIALIST II		630100	22,045	
					98,253	
	ANDREW FAULKNER	CAREER SERVICE		630120	600	
	JAIME ASHMORE	CAREER SERVICE		630120	600	
			Takal		1,200	
			Total		147,872	
	UNIVERSITY COLLEGE					
	AMY BALDWIN	DIRECTOR/LECTURER II		620100	33,482	
	AMY BALDWIN	DIRECTOR/LECTURER II		610200	33,482	
	ADRIIAN GARDNER	LECTURER II		610300	41,719	
	AMANDA MARTIN	LECTURER II		610300	42,783	
	ELAINE CORUM	LECTURER II		610300	43,401	
	LESLIE GOMES	LECTURER I		610300	39,658	
	REBECCA BOGOSLAVSKY	LECTURER I		610300	39,143	
	DEBORAH BRATTON	SENIOR LECTURER		610300	46,061	
	KEITH PACHLHOFER	LECTURER II SENIOR LECTURER		610300 610300	42,401	
	CYNTHIA EDWARDS LISA CHRISTMAN	SENIOR LECTURER SENIOR LECTURER		610300	46,926 46,801	
	SHANNON JOHNSON	SENIOR LECTURER		610300	45,784	
	MARY WOOD	SENIOR LECTURER		610300	47,586	
	CARL OLDS	SENIOR LECTURER		610300	46,518	
					,- 10	

RON NOVY	SENIOR LECTURER	ACCT CODE 610300	DEPT SALARY 51,081 579,862	TOTAL SALARY
KATHLEEN WAGES	ADMINISTRATIVE SPECIALIST III	630100	25,987	
KATHLEEN WAGES	CAREER SERVICE	630120	800	
		Total	673,613	
UNIVERSITY TESTING				
COURTNEY DYCUS	DIRECTOR	620100	43,268	
BARBARA JOINER	ADMINISTRATIVE SPECIALIST III	630100	25,987	
		Total	69,255	
TORREYSON LIBRARY BASE SALARY DOES NOT INCLUDE SHIFT				
ROBERT COVINGTON	DIRECTOR OF LIBRARY	620100	92,000	
TINA MURDOCK	ASSISTANT DIRECTOR/ASSOCIATE PROFESSOR	620100	64,260	
JOANNA EWING ELIZABETH DIPRINCE	ASSISTANT LIBRARIAN/INSTRUCTOR ASSISTANT LIBRARIAN/LECTURER I	620100 620100	39,871 41,923	
AMBER WILSON	ASSISTANT LIBRARIAN/ASSISTANT PROFESSOR	620100	43,747	
RENEE LE BEAU-FORD	ASSISTANT LIBRARIAN/ASSISTANT PROFESSOR	620100	46,577	
CHRISTINA KARAFIT	ASSISTANT LIBRARIAN/LECTURER I	620100	41,115	
SUSAN BURKS	ASSISTANT LIBRARIAN/ASSISTANT PROFESSOR	620100	48,797	
JESSICA RIEDMUELLER	ASSISTANT LIBRARIAN	620100	44,046	
TAMELA SMITH	ASSISTANT LIBRARIAN/LECTURER I	620100	44,046	
	·		506,382	
PATRICIA ROGERS	ADMINISTRATIVE SPECIALIST III	630100	27,348	
KEELY FURROW	LIBRARY TECHNICIAN	630100	22,487	
ALYNEE RATTLER	LIBRARY TECHNICIAN	630100	28,781	
ALICIA SUITT	LIBRARY TECHNICIAN	630100	23,625	
PATSY KITCHENS	LIBRARY TECHNICIAN	630100	36,478	
DARGAILIA JONES	LIBRARY TECHNICIAN	630100	28,650	
LEETTA BREWER	LIBRARY TECHNICIAN	630100	28,652	
ZACHARY LUNK	LIBRARY TECHNICIAN	630100	21,827	
PATRICK GRANT	LIBRARY TECHNICIAN	630100	23,625	
KATHY BURNETTE	LIBRARY TECHNICIAN	630100	22,045	
GREG WILLINGHAM	LIBRARY TECHNICIAN	630100	22,045	
KAREN PRUNEDA	LIBRARY TECHNICIAN	630100	22,045	
NECO VALLEY	LIBRARY TECHNICIAN	630100	23,625	
BABERELY WATERS	LIBRARY TECHNICIAN	630100	23,625	
CHELSEA RATCLIFFE	LIBRARY TECHNICIAN	630100	21,827	
SANDRA HOOPER	LIBRARY SUPERVISOR	630100	33,608	
GREGG DOTY	LIBRARY SUPERVISOR	630100	29,544	
OLIVER TOWNSEND	LIBRARY SUPERVISOR	630100	29,544	
AMANDA BRYANT DONNA LAWRENCE	LIBRARY SUPERVISOR LIBRARY SUPERVISOR	630100 630100	29,544	
DOWNA LAWRENCE	LIDRANT SUFERVISUR	050100	35,339 534,264	
ALYNNE RATTLER	CAREER SERVICE	630120	600	
ALICIA SUITT	CAREER SERVICE	630120	600	

EXECUTIVE VP & PROVOST

EXECUTIVE VP & PROVOST	PATSY KITCHENS DARGAILIA JONES LEETTA BREWER PATRICK GRANT NECO VALLEY BABERELY WATERS SANDRA HOOPER DONNA LAWRENCE	CAREER SERVICE		ACCT CODE 630120 630120 630120 630120 630120 630120 630120	DEPT SALARY 900 900 900 700 700 600 800 900 7,600	TOTAL SALARY
		SHIFT DIFFERENTIAL		630125	2,500	
			Total		1,050,746	
	LIBRARY 24/5 PROJECT  DANIEL KLOTZ  DANIELLE KRAUS  KRISTI ROMINE  CALEB STOVALL  JEREMY SHANE HUNTER  MATTHEW NOBLE SCHWARTZ	LIBRARY SUPERVISOR LIBRARY TECHNICIAN LIBRARY TECHNICIAN LIBRARY TECHNICIAN LIBRARY TECHNICIAN LIBRARY TECHNICIAN LIBRARY TECHNICIAN	Total	630100 630100 630100 630100 630100 630100 630125	29,251 21,827 22,045 23,161 21,827 21,827 139,938 5,500	
	OFFICE OF ARCHIVES WILLIAM BRYANT	DIRECTOR OF ARCHIVES & UNIVERSITY HISTORIAN/ASSISTANT PROFESSOR		620100	55,502	
	WILLIAM BRYANT	CAREER SERVICE		620120	800	
	ARYN DENETTE	LIBRARY TECHNICIAN		630100	21,827	
			Total		78,129	
	REGISTRAR'S OFFICE REBEKAH RASNICK CLAYE EUBANKS AMANDA SMALLWOOD CATHY BITTICK JEFFREY WITTIG	REGISTRAR ASSOCIATE REGISTRAR GRADUATION COORDINATOR PROJECT COORDINATOR PROJECT COORDINATOR		620100 620100 620100 620100 620100	83,014 47,225 39,148 36,778 42,840 249,005	
	REBEKAH RASNICK CATHY BITTICK	CAREER SERVICE CAREER SERVICE		620120 620120	700 600 1,300	
	VICKY SUMMERS DEBORAH MELENDEZ LISA CANADY ELIZABETH SRITE ALEJANDRA GALLO	ASSISTANT REGISTRAR ADMINISTRATIVE SPECIALIST III ADMINISTRATIVE SPECIALIST III ADMINISTRATIVE SPECIALIST III ADMINISTRATIVE SPECIALIST II		630100 630100 630100 630100 630100	29,544 26,812 25,521 27,348 21,827	

EXECUTIVE VP & PROVOST	EDMAN WILKES TWILA LANE RUSSELL SHAWNA MILLER ERIC FULTON	ADMINISTRATIVE SPECIALIST II ADMINISTRATIVE SPECIALIST II REGISTRAR'S ASSISTANT REGISTRAR'S ASSISTANT		ACCT CODE 630100 630100 630100 630100	DEPT SALARY 23,859 23,161 22,043 19,798 219,913	TOTAL SALARY
	EDMAN WILKES LISA CANADY ELISABETH SRITE TWILA RUSSELL	CAREER SERVICE CAREER SERVICE CAREER SERVICE CAREER SERVICE		630120 630120 630120 630120	700 600 600 600 2,500	
			Total		472,718	
	<u>VETERAN SERVICES</u> DAVID WILLIAMS	VETERAN'S CENTER COORDINATOR		620100	37,564	
			Total		37,564	
	OTHER CREDIT COURSES	PART-TIME TEACHING		610600	6,300	
		TEACHING OVERLOAD		610700	49,000	
			Total		55,300	
	CONCURRENT ENROLLMENT	PART-TIME TEACHING		610600	1,000	
		TEACHING OVERLOAD		610700	8,700	
			Total		9,700	
	DEAN/GRADUATE SCHOOL JOAN SIMON	INTERIM GRADUATE DEAN/DIRECTOR OF SPONSORED PROGRAMS		620100	56,100	112,200
	SANDRA BURKS COLLEEN ELLIOTT TERRI DAVENPORT SHEILA WILLIAMS	PROGRAM COORDINATOR ADMINISTRATIVE SPECIALIST III ADMINISTRATIVE SPECIALIST III ADMINISTRATIVE SPECIALIST III		630100 630100 630100 630100	31,020 25,927 25,268 21,827 104,042	
	SANDRA BURKS	CAREER SERVICE		630120	600	
		CONTINGENCY RESERVE		620150	13,655	
			Total		174,397	
	RESEARCH ADMINISTRATION JOAN SIMON	INTERIM GRADUATE DEAN/DIRECTOR OF SPONSORED PROGRAMS		620100	56,100	112,200
	PATRICIA HORNOR	PROGRAM COORDINATOR		630100	33,241	

PATRICIA HORNOR	CAREER SERVICE		ACCT CODE 630120	DEPT SALARY 600	TOTAL SALARY
	CONTINGENCY RESERVE		620150	13,655	
		Total		103,596	
SUMMER TEACHING SALARIES					
Sommer resemble Shakes	SUMMERI		610402	1,221,284	
	SUMMER II		610502	709,242	
		Total		1,930,526	
SPONSORED PROGRAMS ADMINISTRATION					
JENNIFER DEERING	GRANT WRITER		620100	48,705	
BERYLINE TEMPLES	SPONSORED PROGRAMS ADMINISTRATOR		620100	43,293	
KIMBERLY ASHLEY-PAULEY	SPONSORED PROGRAMS ADMINISTRATOR		620100	30,305	
				122,303	
JENNIFER DEERING	CAREER SERVICE		620120	600	
BERYLINE TEMPLES	CAREER SERVICE		620120	900	
KIMBERLY ASHLEY-PAULEY	CAREER SERVICE		620120	600	
				2,100	
		Total		124,403	
RESEARCH COMPLIANCE					
STEPHEN BEAL	RESEARCH COMPLIANCE COORDINATOR		620100	45,329	
		Total		45,329	
INSTITUTIONAL RESEARCH					
AMBER HALL	DIRECTOR		620100	93,000	
REBECCA STAGE	RESEARCH ASSOCIATE		620100	46,920	
KRISTIN HEFFINGTON	RESEARCH ASSOCIATE		620100	45,972	
VACANT	RESEARCH ASSOCIATE		620100	41,905 227,797	
	212777 2771 177				
AMBER HALL	CAREER SERVICE		620120	600	
		Total		228,397	
INTERNATIONAL ENGAGEMENT					
JANE ANN WILLIAMS	ASSOCIATE VP FOR INTERNATIONAL ENGAGEMENT		620100	108,232	
MEHMET ULUPINAR	INTERNATIONAL PARTNERSHIP COORDINATOR		620100	35,700	
ASHLEY PETTINGILL	ASSOCIATE DIRECTOR		620100	58,237	
NATALIE FLEMMING	STUDY ABROAD PROGRAM COORDINATOR		620100	30,906	
TYLER COPELAND	INTERNATIONAL STUDENT SERVICES COORDINATOR		620100	32,325	
VACANT	PROJECT COORDINATOR		620100	36,807	
				302,207	
ASHLEY PETTINGILL	CAREER SERVICE		620120	600	
JILLIAN JOHNSON	ADMINISTRATIVE ASSISTANT III		630100	26,031	

EXECUTIVE VP & PROVOST

DAVID WILLIAMSON ELLEN LEWIS	INTERNATIONAL ADMISSIONS COUNSELOR INTERNATIONAL ADMISSIONS COUNSELOR	ACCT CODE 630100 630100	SALARY 31,020 31,020 88,071	TOTAL SALARY
		Total	390,878	
			,	
OFFICE OF STUDENT SUCCESS				
JULIA WINDEN FEY	DIRECTOR	620100	77,467	
MARVIN WILLIAMS	PROGRAM COORDINATOR FOR THE OFFICE OF STUDENT SUCCESS	620100	43,024	
			120,491	
JULIA WINDEN FEY	CAREER SERVICE	620120	700	
MARVIN WILLIAMS	CAREER SERVICE	620120	600	
	<del> </del>		1,300	
LAKESHIA JONES	ADMINISTRATIVE SPECIALIST III	630100	25,268	
SHELLY VANGSNES	ADMINISTRATIVE SPECIALIST II	630100	21,827	
			47,095	
		Total	168,886	
ACADENIC ADVISING CENTER				
ACADEMIC ADVISING CENTER LEIGH ANN DENHARTOG	DIRECTOR	620100	70,380	
JENNIFER RUUD	ASSISTANT DIRECTOR	620100	45,680	
AMANDA FOREMAN	ASSISTANT DIRECTOR	620100	33,553	
BRIAN CORBIN	DIRECTOR OF TRANSFER SERVICES	620100	63,312	
PEARLIE WILLIAMS	EDUCATION COUNSELOR	620100	36,628	
GEOFF THIERS	EDUCATION COUNSELOR	620100	37,628	
JESSICA REMETIC	EDUCATION COUNSELOR	620100	36,628	
CHERYL THEALL	EDUCATION COUNSELOR	620100	36,628	
LOUISA MOSELEY	EDUCATION COUNSELOR	620100	37,628	
TRENIE STANLEY	EDUCATION COUNSELOR	620100	36,628	
DEDRICK INGRAM	EDUCATION COUNSELOR	620100	36,265	
GARTH CLAYBORN	EDUCATION COUNSELOR	620100	37,087	
ALEXANDER CHANDLER	EDUCATION COUNSELOR	620100	36,265 544,310	
			344,310	
AMANDA FOREMAN	CAREER SERVICE	620120	600	
LEIGH ANN DENHARTOG	CAREER SERVICE	620120	600	
BRIAN CORBIN	CAREER SERVICE	620120	700	
PEARLIE WILLIAMS	CAREER SERVICE	620120	600	
TRENIE STANLEY	CAREER SERVICE	620120	600	
			3,100	
AUSTIN DODSON	EDUCATION COUNSELOR	630100	35,910	
WHITNEY DICKERSON	EDUCATION COUNSELOR	630100	37,727	
VACANT	EDUCATION COUNSELOR	630100	36,628	
TACHIA AWBREY	EDUCATION COUNSELOR	630100	35,910	
JARRED CORLEY ANIAYA HENDERSON	EDUCATION COUNSELOR EDUCATION COUNSELOR	630100 630100	35,554 36,628	
NADIA ESLINGER	EDUCATION COUNSELOR  EDUCATION COUNSELOR	630100	35,554	
MICHELLE REINOLD	PROGRAM COORDINATOR	630100	31,643	
		055100	285,554	
			,	

EXECUTIVE VP & PROVOST

,	MICHELLE REINOLD	CAREER SERVICE		ACCT CODE 630120	DEPT SALARY 700	TOTAL SALARY
		CONTINGENCY RESERVE		620115	64,000	
			Total		897,664	
	LEARNING COMMUNITIES					
	JAYME STONE	DIRECTOR OF LEARNING COMMUNITIES/INSTRUCTOR		620100	58,368	
	VACANT	RESIDENT MASTER OF HPAW RESIDENTIAL COLLEGE		620100	23,794	
	CHRIS CRAUN	ASSISTANT PROFESSOR/MINTON COMMUTER MASTER		620100	34,191	68,383
	VACANT	EDGE RESIDENT MASTER/VISITING ASSISTANT PROFESSOR		620100	21,739	
	BRIAN JAMES	RESIDENT MASTER OF HUGHES RESIDENTIAL COLLEGE		620100	23,572	
	KONDWANI PHWANDAPHWANDA	RESIDENT MASTER OF THE STARS RESIDENTIAL COLLEGE		620100	26,640	
	FAITH YARBERRY	RESIDENT MASTER/LECTURER II		620100	31,548	63,096
					219,852	
	JAYME STONE	CAREER SERVICE		620120	800	
	VACANT	RESIDENT MASTER SATELLITE MINTON COLLEGE/INST		610200	18,032	
	VACANT	RESIDENT MASTER OF HPAW RESIDENTIAL COLLEGE		610200	23,793	
	VACANT	EDGE RESIDENT MASTER/VISITING ASSISTANT PROFESSOR		610200	21,738	
	BRIAN JAMES	RESIDENT MASTER OF HUGHES RESIDENTIAL COLLEGE		610200	23,571	
	KONDWANI PHWANDAPHWANDA	RESIDENT MASTER OF THE STARS RESIDENTIAL COLLEGE		610200	26,640	
					113,774	
			Total		334,426	
	TUTORING SERVICES					
	VICKIE WYETH	SUPERVISOR		620100	45,152	
	KENNETH STEPHENS	ASSISTANT SUPERVISOR		620100	39,710	
	STEPHEN MILLS	EVENING SUPERVISOR		620100	36,057	
					120,919	
	KENNETH STEPHENS	CAREER SERVICE		620120	800	
	STEPHEN MILLS	CAREER SERVICE		620120	600	
					1,400	
		CONTINGENCY RESERVE		610700	16,700	
		CONTINGENCY RESERVE		620115	8,700	
			Total		147,719	

EXECUTIVE VP & PROVOST

DIVISION TOTAL

50,057,062

			ACCT CODE	DEPT SALARY	TOTAL SALARY
<b>VP FINANCE &amp;</b>	VP FINANCE & ADMINISTRATION				
ADMINISTRATION	DIANE NEWTON	VP FINANCE & ADMINISTRATION	620100	188,136	
	TERRI CANINO	ASSOCIATE VP FOR FINANCE & BUDGET	620100	49,914	99,827
	MEGAN BENNETT	PROJECT COORDINATOR	620100		
				279,258	
	DIANE NEWTON	CAREER SERVICE	620120	900	
	TERRI CANINO	CAREER SERVICE	620120	400	
				1,300	
			Total	280,558	
	PHYSICAL PLANT ADMINISTRATION				
	LARRY LAWRENCE	DIRECTOR	620100	97,004	
	VELTON DAVES	ASSOCIATE DIRECTOR OF PHYSICAL PLANT	620100	74,174	
	RUSSELL HOOPER	ASSISTANT DIRECTOR/CRAFTS & SAFETY	620100	51,000	
	DARRELL WALSH	SENIOR ASSISTANT ATHLETIC DIRECTOR	620100	35,176	70,352
	KEVIN CARTER	UNIVERSITY CONSTRUCTION MANAGER	620100	59,670	
				317,024	
	LARRY LAWRENCE	CAREER SERVICE	620120	900	
	RUSSELL HOOPER	CAREER SERVICE	620120		
	VELTON DAVES	CAREER SERVICE	620120		
	DARRELL WALSH	CAREER SERVICE	620120	400	800
				2,900	
	VACANT	FISCAL SUPPORT ANALYST	630100	29,251	
	CHARLOTTE HUGGINS	ADMINISTRATIVE SPECIALIST III	630100	27,348	
	DONNA MURPHY	ADMINISTRATIVE SPECIALIST III	630100	31,760	
	BRANDI LYNCH	ADMINISTRATIVE SPECIALIST III	630100	25,987	
	SANDRA MABRY	SKILLED TRADESMAN	630100	31,935	
	DAVID HOGAN	ADMINISTRATIVE SPECIALIST II	630100	21,827	
				168,108	
	CHARLOTTE HUGGINS	CAREER SERVICE	630120	600	
	DONNA MURPHY	CAREER SERVICE	630120		
	BRANDI LYNCH	CAREER SERVICE	630120	600	
	SANDRA MABRY	CAREER SERVICE	630120	600	
				2,600	
			Total	490,632	
	ENVIRONMENTAL HEALTH & SAFETY				
	TIM DECKER	ENVIRONMENTAL HEALTH & SAFETY MANAGER	620100	43,188	
	HIVIDECKEN	ENVIRONIVIENTAL TEACHT & SAFETT MANAGER	020100	43,100	
	TIM DECKER	CAREER SERVICE	620120	600	
	JOHNNY COLE	APPRENTICE TRADESMAN	630100	22,113	
			Total	65,901	
	BUILDING MAINTENANCE	DIRECTOR OF ENERGY AND CHICTAINIADITY		=0.0	
	YVONNE ELLINGTON	DIRECTOR OF ENERGY AND SUSTAINABILITY	620100	50,000	
	JAMES MCARTHUR	PROJECT COORDINATOR	620100	61,383	

DENNIS STROM	PROJECT SPECIALIST	ACCT CODE 620100	<b>DEPT SALARY</b> 47,940	TOTAL SALARY
KEN SCHULTE	PROGRAM SPECIALIST	620100	44,661 203,984	
DENNIS STROM	CAREER SERVICE	620120	600	
KEN SCHULTE	CAREER SERVICE	620120	700	
			1,300	
ROBERT CARTER	ENERGY CONSERVATION COORINATOR	630100	46,588	
DAVID ANTHES	MAINTENANCE COORDINATOR	630100	35,731	
JOHNNIE WAGES	SKILLED TRADES FOREMAN	630100	37,053	
CURTIS GABBARD	SKILLED TRADES FOREMAN	630100	37,053	
NELSON LANDERS	SKILLED TRADES FOREMAN	630100	35,680	
MARK MIZE	SKILLED TRADES FOREMAN	630100	36,566	
GLEN HENSLEY	SKILLED TRADES SUPERVISOR	630100	38,817	
CHARLES HICKEY	CONSTRUCTION INSPECTOR	630100	39,606	
DANNY KENDRICK	CONSTRUCTION/MAINTENANCE COORDINATOR	630100	31,640	
GEORGE MCKEE	MAINTENANCE SUPERVISOR	630100	41,971	
WILLIAM MANNING, II	SKILLED TRADES SUPERVISOR	630100	33,241	
JAMES LEWIS	SKILLED TRADES SUPERVISOR	630100	38,951	
SKIPPER PENNINGTON	SKILLED TRADES SUPERVISOR	630100	32,590	
ELISEO BARRIOS	SKILLED TRADES SUPERVISOR	630100	30,713	
TINA STRICKLAND	ADMINISTRATIVE SPECIALIST III	630100	36,088	
TOMMY VESTAL	SKILLED TRADESMAN	630100	31,039	
RYAN FRASER	SKILLED TRADESMAN	630100	31,659	
VACANT	SKILLED TRADESMAN	630100	37,717	
MARK STEPHENS	SKILLED TRADESMAN	630100	32,469	
MICHAEL FLAHERTY	SKILLED TRADESMAN	630100	29,251	
TIM INGRAM	SKILLED TRADESMAN	630100	33,608	
JEFFREY DAFFRON	SKILLED TRADESMAN	630100	30,134	
RICKY AUSTIN	SKILLED TRADESMAN	630100	31,659	
RICKEY ANTHONY	SKILLED TRADESMAN	630100	33,608	
JOHNATHAN ATKINSON	SKILLED TRADESMAN	630100	31,659	
CORY CLINE	SKILLED TRADESMAN	630100	31,659	
MICHAEL THOMPSON	SKILLED TRADESMAN	630100	31,659	
BOB CROTTS	SKILLED TRADESMAN	630100	31,659	
EDWARD EBINGER	SKILLED TRADESMAN	630100	31,659	
ERIC LUCENA	SKILLED TRADESMAN	630100	29,544	
LESLIE GROOMS	ENGINEER TECHNICIAN	630100	34,826	
JERRY COMPTON	MAINTENANCE SPECIALIST	630100	30,305	
VACANT	MAINTENANCE SPECIALIST	630100	25,521	
THOMAS KUYKENDALL	APPRENTICE TRADESMAN	630100	26,456	
DAVID MATTHEWS	SKILLED TRADES HELPER	630100	25,788	
JEREMY DAVIS	SKILLED TRADES HELPER	630100	25,788 1,199,955	
ROBERT CARTER	CAREER SERVICE	630120	900	
DAVID ANTHES	CAREER SERVICE	630120	600	
JOHNNIE WAGES	CAREER SERVICE	630120	700	
CURTIS GABBARD	CAREER SERVICE	630120	700	
MARK MIZE	CAREER SERVICE	630120	600	
CHARLES HICKEY	CAREER SERVICE	630120	700	
GEORGE MCKEE	CAREER SERVICE	630120	900	
CHARLES ROBERTSON	CAREER SERVICE	630120	700	

			ACCT	DEPT	TOTAL
			CODE	SALARY	SALARY
<b>VP FINANCE &amp;</b>	WILLIAM MANNING II	CAREER SERVICE	630120	700	
ADMINISTRATION	SKIPPER PENNINGTON	CAREER SERVICE	630120	900	
	GLEN HENSLEY	CAREER SERVICE	630120	900	
	TINA STRICKLAND	CAREER SERVICE	630120	900	
	RYAN FRASER	CAREER SERVICE	630120	700	
	MARK STEPHENS	CAREER SERVICE	630120	700	
	TIM INGRAM	CAREER SERVICE	630120	900	
	RICKY AUSTIN	CAREER SERVICE	630120	600	
	RICKEY ANTHONY	CAREER SERVICE	630120	600	
	JOHNATHAN ATKINSON	CAREER SERVICE	630120	600	
	CORY CLINE	CAREER SERVICE	630120	600	
	MICHAEL THOMPSON	CAREER SERVICE	630120	600	
	BOB CROTTS	CAREER SERVICE	630120	700	
	EDWARD EBINGER	CAREER SERVICE	630120	600	
	LESLIE GROOMS	CAREER SERVICE	630120	800	
	THOMAS KUYKENDALL	CAREER SERVICE	630120	900	
	MICHAEL FLAHERTY	CAREER SERVICE	630120	600	
	JEREMY DAVIS	CAREER SERVICE	630120	600	
				18,700	
			Total	1,423,939	
	CUSTODIAL CARE				
	BASE SALARY DOES NOT INCLUDE SHIFT				
	VACANT	RECYCLING & CUSTODIAL SERVICES MANAGER	620100	40,000	
				10,000	
	JASON STEELE	MAINTENANCE SUPERVISOR	630100	31,039	
	ALICE BARNES	COORDINATOR OF HOUSEKEEPING	630100	27,935	
	TRAVIS HENSLEY	COORDINATOR OF HOUSEKEEPING	630100	25,536	
	MARY ANN FRISBY	COORDINATOR OF HOUSEKEEPING	630100	27,650	
	MARK TRAFFENSTEDT	INSTITUTIONAL SERVICES SUPERVISOR	630100	21,258	
	JESSICA ZIMMEREBNER	INSTITUTIONAL SERVICES SUPERVISOR	630100	21,258	
	GARY SIEG	INSTITUTIONAL SERVICES SUPERVISOR	630100	21,258	
	LORI FORTE	EQUIPMENT OPERATOR	630100	22,425	
	MICHAEL MASON	EQUIPMENT OPERATOR	630100	22,113	
	DOUGLAS PUTTOCK	EQUIPMENT OPERATOR	630100	22,113	
	BOBBY USSERY	EQUIPMENT OPERATOR/CARPET CLEANER	630100	22,113	
	VACANT	EQUIPMENT OPERATOR	630100	22,238	
	CYNTHIA KOSTER	EQUIPMENT OPERATOR	630100	22,113	
	CHRIS REYNOLDS	EQUIPMENT OPERATOR	630100	22,113	
	THOMAS KAUFMAN	EQUIPMENT OPERATOR	630100	22,113	
	JOSHUAH MURRAY	EQUIPMENT OPERATOR	630100	22,113	
	WILLIAM BAKER	SKILLED TRADES HELPER	630100	25,788	
	LINA O'CONNELL	EXECUTIVE HOUSEKEEPER	630100	25,788	
	BRENDA MCFARLIN	MAINTENANCE ASSISTANT	630100	25,788	
	DANIEL SAMS	MAINTENANCE ASSISTANT	630100	25,788	
	LULA TYUS	MAINTENANCE ASSISTANT	630100	31,610	
	GLEN HAMILTON	INSTITUTIONAL SERVICES ASSISTANT	630100	19,326	
	JUANA RODRIGUEZ	INSTITUTIONAL SERVICES ASSISTANT	630100	19,326	
	LARRY MCCARTHER	INSTITUTIONAL SERVICES ASSISTANT	630100	19,326	
	DONALD STROM	INSTITUTIONAL SERVICES ASSISTANT	630100	19,326	
	BOBBIE MEEKS	INSTITUTIONAL SERVICES ASSISTANT	630100	21,124	
	DEBBIE LENHART	INSTITUTIONAL SERVICES ASSISTANT	630100	19,326	
	LEO MORGAN JR.	INSTITUTIONAL SERVICES ASSISTANT	630100	20,042	

		ACCT	DEPT	TOTAL
		CODE	SALARY	SALARY
SARAH SVENDSEN	INSTITUTIONAL SERVICES ASSISTANT	630100	20,495	
THOMAS MCDANIEL	INSTITUTIONAL SERVICES ASSISTANT	630100	19,326	
BARRIE RHOADES	INSTITUTIONAL SERVICES ASSISTANT	630100	19,326	
JENNIFER OLSON	INSTITUTIONAL SERVICES ASSISTANT	630100	19,326	
KARLA HIGHTOWER	INSTITUTIONAL SERVICES ASSISTANT	630100	21,003	
RONNIE JACKSON	INSTITUTIONAL SERVICES ASSISTANT	630100	20,043	
RUSSELL BARBER	INSTITUTIONAL SERVICES ASSISTANT	630100	21,210	
LAURA MCNINCH	INSTITUTIONAL SERVICES ASSISTANT	630100	20,229	
SHIRLEY KIMBRELL	INSTITUTIONAL SERVICES ASSISTANT	630100	19,326	
VERNA JACKSON	INSTITUTIONAL SERVICES ASSISTANT	630100	19,326	
JAMES HAWKINS JOHN THOMAS	INSTITUTIONAL SERVICES ASSISTANT INSTITUTIONAL SERVICES ASSISTANT	630100 630100	19,326	
JOSEFINA LUCERO	INSTITUTIONAL SERVICES ASSISTANT	630100	19,326 19,326	
	INSTITUTIONAL SERVICES ASSISTANT INSTITUTIONAL SERVICES ASSISTANT	630100		
MELISHA HANKINS RICKY COMBS	INSTITUTIONAL SERVICES ASSISTANT	630100	19,326 19,326	
BRENDA ZIMMERMAN	INSTITUTIONAL SERVICES ASSISTANT	630100	19,326	
CHAMENA SIEG	INSTITUTIONAL SERVICES ASSISTANT	630100	19,326	
WALTER SULLIVAN	INSTITUTIONAL SERVICES ASSISTANT	630100	19,361	
LINDSAY STEWART	INSTITUTIONAL SERVICES ASSISTANT	630100	19,326	
CARLOS DONALD	INSTITUTIONAL SERVICES ASSISTANT	630100	19,458	
LISA TAYLOR	INSTITUTIONAL SERVICES ASSISTANT	630100	19,326	
DIANE FARR	INSTITUTIONAL SERVICES ASSISTANT	630100	19,362	
LISA BARKER	INSTITUTIONAL SERVICES ASSISTANT	630100	19,115	
JERRY JONES	INSTITUTIONAL SERVICES ASSISTANT	630100	20,316	
SHEILA REILLY	INSTITUTIONAL SERVICES ASSISTANT	630100	19,326	
JENNIFER RHOADS	INSTITUTIONAL SERVICES ASSISTANT	630100	19,326	
GARY HEAGGANS	INSTITUTIONAL SERVICES ASSISTANT	630100	21,276	
EDMOND WALSH	INSTITUTIONAL SERVICES ASSISTANT	630100	19,326	
REGINA HALL	INSTITUTIONAL SERVICES ASSISTANT	630100	19,326	
DOYLE KIMBRELL	INSTITUTIONAL SERVICES ASSISTANT	630100	19,326	
DEBRA ALLEN	INSTITUTIONAL SERVICES ASSISTANT	630100	19,326	
TAMMIE CREDIT	INSTITUTIONAL SERVICES ASSISTANT	630100	19,326	
AL COLEMAN	INSTITUTIONAL SERVICES ASSISTANT	630100	19,326	
SHARRONE PRUITT	INSTITUTIONAL SERVICES ASSISTANT	630100	19,326	
DONNA HERRING	INSTITUTIONAL SERVICES ASSISTANT	630100	19,326	
GEORGE JENKINS	INSTITUTIONAL SERVICES ASSISTANT	630100	19,326	
TRINA HARRIS	INSTITUTIONAL SERVICES ASSISTANT	630100	19,326	
JOSHUA PERRY	INSTITUTIONAL SERVICES ASSISTANT	630100	19,326	
KRISTY JOHNSON	INSTITUTIONAL SERVICES ASSISTANT	630100	19,326	
VACANT	INSTITUTIONAL SERVICES ASSISTANT	630100	19,326	
VACANT	INSTITUTIONAL SERVICES ASSISTANT	630100	19,326	
			1,449,594	
JASON STEELE	CAREER SERVICE	630120	600	
ALICE BARNES	CAREER SERVICE	630120	700	
MARY ANN FRISBY	CAREER SERVICE	630120	800	
LORI FORTE	CAREER SERVICE	630120	700	
MICHAEL MASON	CAREER SERVICE	630120	800	
BRENDA MCFARLIN	CAREER SERVICE	630120	700	
CYNTHIA KOSTER	CAREER SERVICE	630120	700	
THOMAS KAUFMAN	CAREER SERVICE	630120	600	
LINA O'CONNELL	CAREER SERVICE	630120	600	
DANIEL SAMS	CAREER SERVICE	630120	600	
LULA TYUS	CAREER SERVICE	630120	900	

			ACCT	DEPT	TOTAL
			CODE	SALARY	SALARY
VP FINANCE &	GLEN HAMILTON	CAREER SERVICE	630120	600	
ADMINISTRATION	BOBBIE MEEKS	CAREER SERVICE	630120	700	
	LEO MORGAN JR.	CAREER SERVICE	630120	700	
	SARAH SVENDSEN	CAREER SERVICE	630120	700	
	JENNIFER OLSON	CAREER SERVICE	630120	800	
	KARLA HIGHTOWER	CAREER SERVICE	630120	600	
	RONNIE JACKSON	CAREER SERVICE	630120	700	
	RUSSELL BARBER	CAREER SERVICE	630120	900	
	LAURA MCNINCH	CAREER SERVICE	630120	900	
	JOHN THOMAS	CAREER SERVICE	630120	600	
	BRENDA ZIMMERMAN	CAREER SERVICE	630120	600	
	WALTER SULLIVAN	CAREER SERVICE	630120	600	
	CARLOS DONALD	CAREER SERVICE	630120	600	
	DIANE FARR	CAREER SERVICE	630120	600	
	LISA BARKER	CAREER SERVICE	630120	600	
	JERRY JONES	CAREER SERVICE	630120	600	
	DONNA HERRING	CAREER SERVICE	630120	700	
				19,200	
		SHIFT DIFFERENTIAL	630125	32,420	
		_		4.544.244	
		To	tal	1,541,214	
	GROUNDS MAINTENANCE				
	CHRIS KNIGHT	PROJECT SPECIALIST	620100	42,906	
	JACOB SNUGGS	ATHLETIC FIELDS & FACILITIES MANAGER	620100	36,720	
	JON DAVIS	GROUNDS & LANDSCAPE MANAGER	620100	40,740	
				120,366	
	CHRIS KNIGHT	CAREER SERVICE	620120	900	
	MARK WHITE	MAINTENANCE COORDINATOR	630100	32,571	
	JEREMY LANDRETH	SKILLED TRADESMAN	630100	31,659	
	KAY MCFALL	LANDSCAPE SPECIALIST	630100	26,334	
	JERROD KIMBRELL	APPRENTICE TRADESMAN	630100	22,113	
	DAVID GRAHAM	APPRENTICE TRADESMAN	630100	22,113	
	ADRIAN ROCKFORD	APPRENTICE TRADESMAN	630100	22,113	
	GARY CROSS	HEAVY EQUIPMENT OPERATOR	630100	24,264	
	CORNELIUS FULLER	EQUIPMENT OPERATOR	630100	22,113	
	DONNIE JACKSON	EQUIPMENT OPERATOR	630100	22,113	
	JORDAN LEACH	EQUIPMENT OPERATOR	630100	22,113	
	BEN MCDANIEL	EQUIPMENT OPERATOR	630100	22,113	
	DEMARKCO STIGER	EQUIPMENT OPERATOR	630100	22,113	
	DAVID WHITE	SKILLED TRADES HELPER	630100	27,086	
	LUKE HALL	SKILLED TRADES HELPER	630100	24,324	
	JAMES LARSON	EQUIPMENT TECHNICIAN	630100	25,788	
	PAMELA DOUGHERTY	MAINTENANCE ASSISTANT	630100	25,788	
	AMANDA PRINE	MAINTENANCE ASSISTANT	630100	25,788	
	VACANT	MAINTENANCE ASSISTANT	630100	25,788	
	THOMAS MELROSE	MAINTENANCE ASSISTANT	630100	25,788	
	JOEY WILLIAMS	MAINTENANCE ASSISTANT	630100	25,788	
	WESLEY DOEBLER	MAINTENANCE ASSISTANT	630100	25,788	
	ROBERT HARDIN	MAINTENANCE ASSISTANT	630100	25,788	
				549,446	

VP FINANCE & ADMINISTRATION	JEREMY LANDRETH KAY MCFALL DAVID WHITE PAMELA DOUGHERTY	CAREER SERVICE CAREER SERVICE CAREER SERVICE CAREER SERVICE TO	ACCT CODE 630120 630120 630120 630120	DEPT SALARY 700 900 800 600 3,000	TOTAL SALARY
	MOTOR POOL MICHAEL MURPHY DAVID HEBEL FONDA RATLIFF	MAINTENANCE SUPERVISOR SKILLED TRADESMAN SKILLED TRADESMAN	630100 630100 630100	38,643 29,251 31,659 99,553	
	MICHAEL MURPHY FONDA RATLIFF	CAREER SERVICE CAREER SERVICE	630120 630120	900 600 1,500	
		т	otal	101,053	
	MOVING DUSTIN STROM ROYDALE GILKEY TOBY PATRICK JOE RICHARDS KEITH JOHNSON	BUILDING AND GROUNDS COORDINATOR MAINTENANCE SPECIALIST HEAVY EQUIPMENT OPERATOR MAINTENANCE ASSISTANT MAINTENANCE ASSISTANT	630100 630100 630100 630100 630100	32,590 25,521 28,367 25,788 25,788 138,054	
	DUSTIN STROM	CAREER SERVICE	630120	600	
		т	otal	138,654	
	PBX PHYLLIS CAMPBELL	ADMINISTRATIVE SPECIALIST II	630100 otal	23,161 23,161	
	SHUTTLE BUS				
	JIM PARKER	PROJECT SPECIALIST	620100	43,919	
	JIM PARKER	CAREER SERVICE	620120	600	
	BRYAN WAGES RICKEY CLARK JEREMY DECKER RAY JOHNSON LARRY PITTS RONALD COWART ONTEE ROBINSON PAUL BEAVERS	INSTITUTIONAL BUS DRIVER SKILLED TRADESMAN	630100 630100 630100 630100 630100 630100 630100	23,161 21,827 23,625 23,161 21,827 22,045 29,716 31,039	
	BRYAN WAGES JEREMY DECKER	CAREER SERVICE CAREER SERVICE	630120 630120	600 600	

l	RONALD COWART	CAREER SERVICE		ACCT CODE 630120	DEPT SALARY 600 1,800	TOTAL SALARY
			Total		242,720	
	WAREHOUSE JAMES BEATTY	SKILLED TRADES FOREMAN		630100	39,028	
	DENISE GEORGE	ADMINISTRATIVE SPECIALIST III		630100	27,348	
	JASON DAVIS	SHIPPING & RECEIVING CLERK		630100	19,055	
	JON BLACK	SHIPPING & RECEIVING CLERK		630100	19,434	
					104,865	
	JAMES BEATTY	CAREER SERVICE		630120	800	
	DENISE GEORGE	CAREER SERVICE		630120	600	
					1,400	
			Total		106,265	
	BUDGET OFFICE					
	TERRI CANINO	ASSOCIATE VP FOR FINANCE & BUDGET		620100	49,913	99,827
	LINDA LENTZ	BUDGET DIRECTOR		620100	66,300	
	DORIS CARDEN	PROJECT/PROGRAM COORDINATOR		620100	42,054 158,267	
					130,207	
	TERRI CANINO	CAREER SERVICE		620120	400	
	LINDA LENTZ	CAREER SERVICE		620120	600	
	DORIS CARDEN	CAREER SERVICE		620120	700 1,700	
					1,700	
	ALICIA CROW	FISCAL SUPPORT ANALYST		630100	34,142	
			Total		194,109	
	CONTINGENCY RESERVE					
		CONTINGENCY RESERVE		620150	136,272	
				630150	400,824	
			Total		537,096	
	GRANTS & CONTRACTS ACCOUNTING SANDY AHNE	SR. GRANT ACCOUNTANT		620100	47,194	
					, -	
	SANDY AHNE	CAREER SERVICE		620120	700	
	CARMESHA JEMERSON	FISCAL SUPPORT ANALYST		630100	29,544	
			Total		77,438	
	COMPLIANCE OFFICE FOR FINANCE & ADMINISTRATION					
	COMPLIANCE OFFICE FOR FINANCE & ADMINISTRATION  APRIL BURNS	COMPLIANCE OFFICER FOR FINANCE & ADMINISTRATION		620100	61,812	
		SSIII ENTISE OFFICER FOR FRANCE & ADMINISTRATION		320100	01,012	
			Total		61,812	

			ACCT CODE	DEPT SALARY	TOTAL SALARY
<b>VP FINANCE &amp;</b>	FINANCIAL ACCOUNTING				
ADMINISTRATION	JEREMY BRUNER	CONTROLLER	620100	80,912	
	MARCIA GIRDLER	PROJECT/PROGRAM DIRECTOR	620100	47,254	
	MICHELLE BURGIN	ASSOCIATE CONTROLLER	620100	54,519	
	ANGELA PARHAM	PROJECT COORDINATOR	620100	43,293	
				225,978	
	MARCIA GIRDLER	CAREER SERVICE	620120	700	
	MICHELLE BURGIN	CAREER SERVICE	620120	700 1,400	
				1,400	
	MISTY MORAN	FISCAL SUPPORT ANALYST	630100	33,608	
	RAE MILLER	FISCAL SUPPORT ANALYST	630100	30,134	
	PAM GIBLET	FISCAL SUPPORT ANALYST	630100	31,659	
	PEGGY ROBINSON	FISCAL SUPPORT ANALYST	630100	31,659	
	CHRISTINA STANFORD	FISCAL SUPPORT ANALYST	630100	29,251	
	JOLYN SPENCER	FISCAL SUPPORT SPECIALIST	630100	26,812	
	SHANNON LUCEY	FISCAL SUPPORT SPECIALIST	630100	26,812	
	JALEESA FARRIS	FISCAL SUPPORT SPECIALIST	630100	25,268	
				235,203	
			500400		
	MISTY MORAN	CAREER SERVICE	630120	600	
	PEGGY ROBINSON	CAREER SERVICE	630120	900 1,500	
				1,500	
			Total	464,081	
	DUDCHASING				
	PURCHASING CASSANDRA MCCUIEN-SMITH	DIRECTOR	620100	78,810	
	CASSANDRA IVICCULIV-SIVIITI	DIRECTOR	020100	78,810	
	CASSANDRA MCCUIEN-SMITH	CAREER SERVICE	620120	900	
	RYAN KING	ASSETS COORDINATOR/FISCAL SUPPORT ANALYST	630100	32,590	
	BETTYE MCCLENDON	BUYER SUPERVISOR	630100	39,109	
	JERRY COLEMAN	BUYER	630100	32,590	
	MEGHAN COWAN	BUYER	630100	34,142	
	HOLLY GIBBONS	BUYER	630100	31,640	
	ANN DAVIS	FISCAL SUPPORT ANALYST	630100	34,955	
	FAITH HOPKINS	FISCAL SUPPORT TECHNICIAN	630100	22,500	
	VICKIE PAYNE	ADMINISTRATIVE ASSISTANT	630100	20,632	
				248,158	
	BETTYE MCCLENDON	CAREER SERVICE	630120	700	
	ANN DAVIS	CAREER SERVICE	630120	900	
	FAITH HOPKINS	CAREER SERVICE	630120	600	
	VICKIE PAYNE	CAREER SERVICE	630120	700	
				2,900	
			Total	330,768	
	STUDENT ACCOUNTS				
	CHAD HEARNE	DIRECTOR	620100	66,300	
	ELLEN LOVELESS	PROJECT PROGRAM SPECIALIST	620100	44,765	
	AUDREKA PETEN	PROJECT SPECIALIST-HOUSING/STUDENT ACCOUNTS	620100	23,970	47,940
				135,035	•

		ACCT CODE	DEPT TOTAL SALARY SALARY
CHAD HEARNE	CAREER SERVICE	620120	600
LYNETTE MARTIN	HE INST PROGRAM COORDINATOR	630100	37,393
EUGENIA HADDICK	FISCAL SUPPORT ANALYST	630100	31,039
MARIA JOHNSON	FISCAL SUPPORT ANALYST	630100	31,039
LEANNA MCCLENDON	ADMINISTRATIVE SPECIALIST III	630100	25,268
HEATHER CHAPMAN	FISCAL SUPPORT SPECIALIST	630100	27,348
LINDI GEORGE	CASHIER	630100	20,788
PEGGY SUBLETT	CASHIER	630100	26,387
			199,262
LYNETTE MARTIN	CAREER SERVICE	630120	900
MARIA JOHNSON	CAREER SERVICE	630120	600
PEGGY SUBLETT	CAREER SERVICE	630120	800
			2,300
DEDUNG STUDENT LOADS		Total	337,197
PERKINS STUDENT LOANS  EDWINA SMITH	FISCAL CLIDDODT ANALYST	630100	24.020
EDWINA SMITH	FISCAL SUPPORT ANALYST	630100	31,039
EDWINA SMITH	CAREER SERVICE	630120	600
		Total	31,639
STUDENT FINANCIAL AID			
CHERYL LYONS	DIRECTOR	620100	90,306
JULIA ROBISON	ASSOCIATE DIRECTOR OF FINANCIAL AID	620100	63,533
DAVID CASTLEBERRY	ASSISTANT DIRECTOR OF FINANCIAL AID	620100	45,900
LESLIE KNOX	ASSISTANT DIRECTOR OF FINANCIAL AID	620100	46,300
JENNIFER NEWTON	ASSISTANT DIRECTOR OF SCHOLARSHIPS	620100	46,359
LYNETTA MORRIS	FINANCIAL AID COUNSELOR	620100 620100	31,660
KIRAN KIM	FINANCIAL AID COUNSELOR	620100	30,600
EMMA LAFFERTY KIM COLLISTER	SENIOR FINANCIAL AID COUNSELOR FINANCIAL AID COUNSELOR	620100	38,882 33,866
KIIVI COLLISTEN	FINANCIAL AID COUNSELOR	020100 _	427,406
CHERYL LYONS	CAREER SERVICE	620120	800
JULIA ROBISON	CAREER SERVICE	620120	800
LESLIE KNOX	CAREER SERVICE	620120	700
EMMA LAFFERTY	CAREER SERVICE	620120	700
KIM COLLISTER	CAREER SERVICE	620120	700
			3,700
JILL KILLION	HE INST PROGRAM COORDINATOR	630100	34,142
CHRISTY DADE	HE INST PROGRAM COORDINATOR	630100	35,288
SHANECE HILL	FINANCIAL AID ANALYST	630100	29,251
EVONNE MEEKS	FINANCIAL AID ANALYST	630100	33,791
BRANDON HARDY	FINANCIAL AID ANALYST	630100	29,251
LINDA CARTER	ADMINISTRATIVE SPECIALIST III	630100	29,032
APRIL DAVIES	FISCAL SUPPORT SPECIALIST	630100	25,521
FARRAH HORSLEY	FISCAL SUPPORT SPECIALIST	630100	26,812
VERONICA MAKEPEACE	FINANCIAL AID SPECIALIST	630100	28,715
SHERRY COOK	FINANCIAL AID SPECIALIST	630100	28,715

NANCY EARNEY	FISCAL SUPPORT SPECIALIST	ACCT CODE 630100	DEPT SALARY 27,348 327,866	TOTAL SALARY
CHRISTY DADE	CAREER SERVICE	630120	600	
LINDA CARTER	CAREER SERVICE	630120	900	
VERONICA MAKEPEACE	CAREER SERVICE	630120	600	
SHERRY COOK	CAREER SERVICE	630120	600	
NANCY EARNEY	CAREER SERVICE	630120	3,300	
		Total	762,272	
			,	
BOOKSTORE RICK MCCOLLUM	ASSISTANT VP FOR HOUSING AND CONTRACT SERVICES	620100	4,323	88,051
RICK MCCOLLUM	CAREER SERVICE	620120	39	800
		Total	4,362	
HOUSING OFFICE				
RICK MCCOLLUM	ASSISTANT VP FOR HOUSING AND CONTRACT SERVICES	620100	79,405	88,051
STEPHANIE MCBRAYER	DIRECTOR OF HOUSING & RESIDENCE LIFE	620100	68,133	
VACANT	ASSOCIATE DIRECTOR-RESIDENCE LIFE	620100	45,000	
JOSEPH HOOKER	PROJECT MANAGER- ASSOCIATE DIRECTOR OF HOUSING FACILITIES	620100	34,634	
AUDREKA PETEN	PROJECT SPECIALIST-HOUSING/STUDENT ACCOUNTS	620100	23,970	47,940
O'NEAL PAYNE	SYSTEMS ANALYST	620100	44,058 295,200	
RICK MCCOLLUM	CAREER SERVICE	620120	722	800
JOSEPH HOOKER	CAREER SERVICE	620120	600	
STEPHANIE MCBRAYER	CAREER SERVICE	620120	700	
			2,022	
SHON KILLION	NETWORK SUPPORT ANALYST	630100	35,931	
CRAIG SEAGER	ASSISTANT DIRECTOR FOR RESIDENCE LIFE	630100	33,241	
RHEO MORRIS	ASSISTANT DIRECTOR FOR RESIDENCE LIFE	630100	33,241	
APRYL JACKSON	HE INST PROGRAM COORDINATOR	630100	31,640	
CASSIDY NELSON HEATHER ROMINE	ASSISTANT DIRECTOR FOR TRAINING & DEVELOPMENT FISCAL SUPPORT ANALYST	630100 630100	31,020 31,039	
NENA HARNESS	FISCAL SUPPORT ANALYST	630100	33,608	
BETHANY STOVALL	FISCAL SUPPORT ANALYST	630100	29,544	
SHERITA MCGEE	RESIDENCE LIFE COORDINATOR	630100	29,251	
NATALIE SMITH	RESIDENCE LIFE COORDINATOR	630100	29,251	
JOSLYN KUYKENDALL	EDUCATION & INSTRUCTION SPECIALIST	630100	34,825	
THOMAS BRUICK	ASSISTANT DIRECTOR FOR RENTENTION INITIATIVES	630100	32,590	
VICTORIA DOLL	RESIDENTIAL STUDENT CONDUCT COORDINATOR	630100	25,268	
VANESSA FISK	ADMINISTRATIVE SPECIALIST II	630100	25,078	
			435,527	
NENA HARNESS	CAREER SERVICE	630120	700	
VANESSA FISK	CAREER SERVICE	630120	800	
			1,500	

	CONTINGENCY RESERVE		ACCT CODE 630150	DEPT SALARY 27,022	TOTAL SALARY
		Total		761,271	
BEARCARD SYSTEM DAVID ROBINSON	PROGRAM ADMINISTRATOR		620100	43,601	
DAVID ROBINSON	CAREER SERVICE		620120	600	
CARLA RAINS	ADMINISTRATIVE SPECIALIST III		630100	26,812	
		Total		71,013	
GENERAL HOUSING MAINTANENCE					
LARRY STEPHENS	HOUSING HVAC SUPERVISOR		620100	43,293	
LARRY STEPHENS	CAREER SERVICE		620120	600	
TERRY WILLIAMS	SKILLED TRADES FOREMAN		630100	37,053	
DENNIS JOHNSON	SKILLED TRADESMAN HVAC		630100	31,039	
TROY TREAT	SKILLED TRADESMAN		630100	31,659	
PHILLIP GEORGE	SKILLED TRADESMAN		630100	29,251	
DAVID HAUGHENBURY	SKILLED TRADESMAN		630100	31,659	
ROBERT FULMER	SKILLED TRADESMAN		630100	33,608	
BRYCE WARD DANNY PRINCE	SKILLED TRADESMAN SKILLED TRADESMAN		630100 630100	29,251 29,544	
MARK CLEMENTS	SKILLED TRADESMAN SKILLED TRADESMAN		630100	31,659	
KEVIN RAGLAND	SKILLED TRADESIMAN SKILLED TRADESIMAN		630100	30,134	
NATHAN SWAFFER	SKILLED TRADESMAN		630100	31,659	
ANDREW ROHLMAN	SKILLED TRADESMAN		630100	31,039	
PAUL CASTANIER	SKILLED TRADESMAN		630100	31,659	
JOE ACKERSON	SKILLED TRADESMAN		630100	35,314	
DENNIS OSGOOD	SKILLED TRADESMAN HVAC		630100	31,039	
CHARLES RUMMEL	SKILLED TRADES HELPER HVAC		630100	25,788	
NATALIE POTTS	INSTITUTIONAL SERVICES ASSISTANT		630100	19,326	
STANLEY TALLEY	INSTITUTIONAL SERVICES ASSISTANT		630100	19,326	
LINDA MCFARLIN	INSTITUTIONAL SERVICES ASSISTANT		630100	19,326	
MARY CAIN	COORDINATOR OF HOUSEKEEPING		630100	27,650	
ANGELA STRAIN	INSTITUTIONAL SERVICES SUPERVISOR		630100	21,258	
THERESA WHITE	INSTITUTIONAL SERVICES SUPERVISOR		630100	22,406	
ELYSE SIMS GENEVIEVE LINDSEY	INSTITUTIONAL SERVICES ASSISTANT		630100	19,326	
MARIA VELASCO	INSTITUTIONAL SERVICES ASSISTANT INSTITUTIONAL SERVICES ASSISTANT		630100 630100	19,326 19,326	
JULIE HALE	INSTITUTIONAL SERVICES ASSISTANT		630100	19,326	
GISELA ISLAS	INSTITUTIONAL SERVICES ASSISTANT		630100	19,326	
JODY BROCK	INSTITUTIONAL SERVICES ASSISTANT		630100	19,326	
LARRY YOUNG	INSTITUTIONAL SERVICES ASSISTANT		630100	23,316	
BILL ABBOTT	INSTITUTIONAL SERVICES ASSISTANT		630100	19,326	
GARY GRIFFITH	INSTITUTIONAL SERVICES ASSISTANT		630100	19,326	
TONYA KAUFMAN	INSTITUTIONAL SERVICES ASSISTANT		630100	19,326	
LINDA MCCARTHER	INSTITUTIONAL SERVICES ASSISTANT		630100	19,326	
BERTHA ACOSTA OROZCO	INSTITUTIONAL SERVICES ASSISTANT		630100	19,326	
MARY HARVEY	INSTITUTIONAL SERVICES ASSISTANT		630100	21,858	
CHARLES HALE	INSTITUTIONAL SERVICES ASSISTANT		630100	19,326	

			ACCT	DEPT	TOTAL
			CODE	SALARY	SALARY
VP FINANCE &	DONNA PRINCE	INSTITUTIONAL SERVICES ASSISTANT	630100	19,326	
ADMINISTRATION	AMANDA MEIRON	INSTITUTIONAL SERVICES ASSISTANT	630100	19,326	
	LEWIS COLLINS	CAMPUS MAINTENANCE SUPERVISOR	630100	41,028	
	STEVEN MCDANIEL	CONSTRUCTION/MAINTENANCE COORDINATOR	630100	33,241	
	VACANT	INSTITUTIONAL SERVICES ASSISTANT	630100	19,376	
				1,040,030	
	TERRY WILLIAMS	CAREER SERVICE	630120	600	
	TROY TREAT	CAREER SERVICE  CAREER SERVICE	630120	600	
	DAVID HAUGHENBURY	CAREER SERVICE	630120	800	
	ROBERT FULMER	CAREER SERVICE	630120	900	
	MARK CLEMENTS	CAREER SERVICE	630120	600	
	NATHAN SWAFFAR	CAREER SERVICE	630120	600	
	STANLEY TALLEY	CAREER SERVICE	630120	600	
	LINDA MCFARLIN	CAREER SERVICE	630120	600	
	MARY CAIN	CAREER SERVICE	630120	900	
	ANGELA STRAIN	CAREER SERVICE	630120	700	
	THERESA WHITE	CAREER SERVICE	630120	600	
	JULIE HALE	CAREER SERVICE	630120	600	
	LARRY YOUNG	CAREER SERVICE	630120	900	
	GARY GRIFFITH	CAREER SERVICE	630120	900	
	TONYA KAUFMAN	CAREER SERVICE	630120	600	
	MARY HARVEY	CAREER SERVICE	630120	700	
	CHARLES HALE	CAREER SERVICE	630120	600	
	LEWIS COLLINS	CAREER SERVICE	630120	700	
				12,500	
			Total	1,096,423	
	EOOD SERVICE CASETERIA				
	FOOD SERVICE CAFETERIA RICK MCCOLLUM	ASSISTANT VP FOR HOUSING AND CONTRACT SERVICES	620100	4 323	88 051
	FOOD SERVICE CAFETERIA RICK MCCOLLUM	ASSISTANT VP FOR HOUSING AND CONTRACT SERVICES	620100	4,323	88,051
		ASSISTANT VP FOR HOUSING AND CONTRACT SERVICES  CAREER SERVICE	620100 620120	4,323	88,051 800
	RICK MCCOLLUM			,	
	RICK MCCOLLUM		620120	39	
	RICK MCCOLLUM  RICK MCCOLLUM  COLLEGE SQUARE RETIREMENT CENTER	CAREER SERVICE	620120 Total	39 4,362	
	RICK MCCOLLUM  RICK MCCOLLUM  COLLEGE SQUARE RETIREMENT CENTER JAMI RICHARDSON	CAREER SERVICE  EXECUTIVE DIRECTOR	620120 <b>Total</b>	39 4,362 77,695	
	RICK MCCOLLUM  RICK MCCOLLUM  COLLEGE SQUARE RETIREMENT CENTER  JAMI RICHARDSON  DEBRA HARRINGTON	CAREER SERVICE  EXECUTIVE DIRECTOR BUSINESS DIRECTOR	620120 Total 620100 620100	4,362 77,695 44,886	
	RICK MCCOLLUM  RICK MCCOLLUM  COLLEGE SQUARE RETIREMENT CENTER JAMI RICHARDSON	CAREER SERVICE  EXECUTIVE DIRECTOR	620120 <b>Total</b>	77,695 44,886 37,602	
	RICK MCCOLLUM  RICK MCCOLLUM  COLLEGE SQUARE RETIREMENT CENTER  JAMI RICHARDSON  DEBRA HARRINGTON	CAREER SERVICE  EXECUTIVE DIRECTOR BUSINESS DIRECTOR	620120 Total 620100 620100	4,362 77,695 44,886	
	RICK MCCOLLUM  COLLEGE SQUARE RETIREMENT CENTER  JAMI RICHARDSON  DEBRA HARRINGTON  SUSAN LEWIS	EXECUTIVE DIRECTOR BUSINESS DIRECTOR FOOD SERVICE DIRECTOR	620120 <b>Total</b> 620100 620100 620100	77,695 44,886 37,602 160,183	
	RICK MCCOLLUM  COLLEGE SQUARE RETIREMENT CENTER  JAMI RICHARDSON  DEBRA HARRINGTON  SUSAN LEWIS  JAMI RICHARDSON	EXECUTIVE DIRECTOR BUSINESS DIRECTOR FOOD SERVICE DIRECTOR CAREER SERVICE	620120 <b>Total</b> 620100 620100 620100	77,695 44,886 37,602 160,183	
	RICK MCCOLLUM  COLLEGE SQUARE RETIREMENT CENTER  JAMI RICHARDSON  DEBRA HARRINGTON  SUSAN LEWIS	EXECUTIVE DIRECTOR BUSINESS DIRECTOR FOOD SERVICE DIRECTOR	620120 <b>Total</b> 620100 620100 620100	77,695 44,886 37,602 160,183	
	RICK MCCOLLUM  COLLEGE SQUARE RETIREMENT CENTER  JAMI RICHARDSON  DEBRA HARRINGTON  SUSAN LEWIS  JAMI RICHARDSON	EXECUTIVE DIRECTOR BUSINESS DIRECTOR FOOD SERVICE DIRECTOR CAREER SERVICE	620120 <b>Total</b> 620100 620100 620100	77,695 44,886 37,602 160,183 700 700	
	RICK MCCOLLUM  COLLEGE SQUARE RETIREMENT CENTER  JAMI RICHARDSON  DEBRA HARRINGTON  SUSAN LEWIS  JAMI RICHARDSON	EXECUTIVE DIRECTOR BUSINESS DIRECTOR FOOD SERVICE DIRECTOR CAREER SERVICE	620120 <b>Total</b> 620100 620100 620100	77,695 44,886 37,602 160,183 700 700	
	RICK MCCOLLUM  COLLEGE SQUARE RETIREMENT CENTER  JAMI RICHARDSON  DEBRA HARRINGTON  SUSAN LEWIS  JAMI RICHARDSON  DEBRA HARRINGTON  KEVIN STOWE  DARRYL ENNIS	EXECUTIVE DIRECTOR BUSINESS DIRECTOR FOOD SERVICE DIRECTOR  CAREER SERVICE CAREER SERVICE GRAPHIC ARTIST SKILLED TRADES SUPERVISOR	620120  Total  620100 620100 620120 620120 630100 630100	77,695 44,886 37,602 160,183 700 700 1,400 31,935 39,144	
	RICK MCCOLLUM  COLLEGE SQUARE RETIREMENT CENTER  JAMI RICHARDSON DEBRA HARRINGTON SUSAN LEWIS  JAMI RICHARDSON DEBRA HARRINGTON  KEVIN STOWE DARRYL ENNIS PATSY GLOVER	EXECUTIVE DIRECTOR BUSINESS DIRECTOR FOOD SERVICE DIRECTOR  CAREER SERVICE CAREER SERVICE  GRAPHIC ARTIST SKILLED TRADES SUPERVISOR INSTITUTIONAL BUS DRIVER	620120  Total  620100 620100 620120 620120 630100 630100 630100	77,695 44,886 37,602 160,183 700 700 1,400 31,935 39,144 23,625	
	RICK MCCOLLUM  COLLEGE SQUARE RETIREMENT CENTER  JAMI RICHARDSON DEBRA HARRINGTON SUSAN LEWIS  JAMI RICHARDSON DEBRA HARRINGTON  KEVIN STOWE DARRYL ENNIS PATSY GLOVER CHANNING TAYLOR	EXECUTIVE DIRECTOR BUSINESS DIRECTOR FOOD SERVICE DIRECTOR  CAREER SERVICE CAREER SERVICE  GRAPHIC ARTIST SKILLED TRADES SUPERVISOR INSTITUTIONAL BUS DRIVER ADMINISTRATIVE SPECIALIST II	620120  Total  620100 620100 620100 620120 630100 630100 630100 630100	77,695 44,886 37,602 160,183  700 700 1,400 31,935 39,144 23,625 21,827	
	RICK MCCOLLUM  COLLEGE SQUARE RETIREMENT CENTER  JAMI RICHARDSON DEBRA HARRINGTON SUSAN LEWIS  JAMI RICHARDSON DEBRA HARRINGTON  KEVIN STOWE DARRYL ENNIS PATSY GLOVER CHANNING TAYLOR CARRIE TAYLOR	EXECUTIVE DIRECTOR BUSINESS DIRECTOR FOOD SERVICE DIRECTOR  CAREER SERVICE CAREER SERVICE  GRAPHIC ARTIST SKILLED TRADES SUPERVISOR INSTITUTIONAL BUS DRIVER ADMINISTRATIVE SPECIALIST II FOOD PREPARATION MANAGER	620120  Total  620100 620100 620100 620120 620120 630100 630100 630100 630100 630100	39 4,362 77,695 44,886 37,602 160,183 700 700 1,400 31,935 39,144 23,625 21,827 28,137	
	RICK MCCOLLUM  COLLEGE SQUARE RETIREMENT CENTER  JAMI RICHARDSON DEBRA HARRINGTON SUSAN LEWIS  JAMI RICHARDSON DEBRA HARRINGTON  KEVIN STOWE DARRYL ENNIS PATSY GLOVER CHANNING TAYLOR CARRIE TAYLOR TONYA KEITH	EXECUTIVE DIRECTOR BUSINESS DIRECTOR FOOD SERVICE DIRECTOR  CAREER SERVICE CAREER SERVICE  GRAPHIC ARTIST SKILLED TRADES SUPERVISOR INSTITUTIONAL BUS DRIVER ADMINISTRATIVE SPECIALIST II FOOD PREPARATION MANAGER FOOD PREPARATION MANAGER	620120  Total  620100 620100 620100 620120 620120 630100 630100 630100 630100 630100 630100	39 4,362 77,695 44,886 37,602 160,183 700 700 1,400 31,935 39,144 23,625 21,827 28,137 27,858	
	RICK MCCOLLUM  COLLEGE SQUARE RETIREMENT CENTER  JAMI RICHARDSON DEBRA HARRINGTON SUSAN LEWIS  JAMI RICHARDSON DEBRA HARRINGTON  KEVIN STOWE DARRYL ENNIS PATSY GLOVER CHANNING TAYLOR CARRIE TAYLOR	EXECUTIVE DIRECTOR BUSINESS DIRECTOR FOOD SERVICE DIRECTOR  CAREER SERVICE CAREER SERVICE  GRAPHIC ARTIST SKILLED TRADES SUPERVISOR INSTITUTIONAL BUS DRIVER ADMINISTRATIVE SPECIALIST II FOOD PREPARATION MANAGER	620120  Total  620100 620100 620100 620120 620120 630100 630100 630100 630100 630100	39 4,362 77,695 44,886 37,602 160,183 700 700 1,400 31,935 39,144 23,625 21,827 28,137	

			ACCT	DEPT	TOTAL
			CODE	SALARY	SALARY
VP FINANCE &	MARGARET WARREN	COOK	630100	18,509	
ADMINISTRATION	LUZ NEWMAN	COOK	630100	18,786	
	DELORES WOODY	RESIDENTIAL CARE ASSISTANT	630100	20,007	
	DEANNA ACKERSON	RESIDENTIAL CARE ASSISTANT	630100	18,855	
	WANDA HARRIS	RESIDENTIAL CARE ASSISTANT	630100	20,407	
	STEPHANIE VEST	INSTITUTIONAL SERVICES SHIFT SUPERVISOR	630100	22,448	
				339,668	
	KEVIN STOWE	CAREER SERVICE	630120	600	
	DARRYL ENNIS	CAREER SERVICE	630120	600	
	TONYA KEITH	CAREER SERVICE	630120	700	
	WANDA HARRIS	CAREER SERVICE	630120	600	
	STEPHANIE VEST	CAREER SERVICE	630120	600	
				3,100	
		CONTINGENCY RESERVE	630150	5,499	
			Total	509,850	

DIVISION TOTAL

10,331,502

				ACCT		TOTAL
VP STUDENT	V P STUDENT SERVICES & INSTITUTIONAL DIVERSITY			CODE	SALARY	SALARY
SERVICES &	RONALD WILLIAMS	VP FOR STUDENT SERVICES & INSTITUTIONAL DIVERSITY		620100	178,637	
INSTITUTIONAL DIVERSITY	DENICHA KEMP LATONYA MATHENEY	PROGRAM PROJECT SPECIALIST PROGRAM PROJECT SPECIALIST		620100 620100	38,383 36,028	
DIVERSITY.	BIORIXMANIENE	Thousand Those of Steen and Thos		020100	253,048	
	RONALD WILLIAMS	CAREER SERVICE		620120	900	
			Total		253,948	
	ASSOCIATE VP FOR INSTITUTIONAL DIVERSITY					
	ANGELA WEBSTER-SMITH	ASSOCIATE VP FOR INSTITUTIONAL DIVERSITY/ASSOCIATE PROFESSOR		620100	103,020	
	REESA RAMSAHAI	STAFF PSYCHOLOGIST		620100	2,622	47,602
					105,642	
		CONTINGENCY RESERVE		620115	35,100	
	REESA RAMSAHAI	CAREER SERVICE		620120	38	700
	MICHELLE KEPKE	ADMINISTRATIVE SPECIALIST III		630100	25,268	
			Total		166,048	
	UNIVERSITY TRAINING					
	CHARLOTTE STRICKLAND	PROFESSIONAL DEVELOPMENT & TRAINING COORDINATOR		620100	54,116	
	CHARLOTTE STRICKLAND	CAREER SERVICE		620120	700	
			Total		54,816	
	CAREER SERVICES					
	KATHERINE RICE CLAYBORN	EXECUTIVE DIRECTOR		620100	80,080	
	BETH THOMPSON	ASSISTANT DIRECTOR OF CAREER SERVICES		620100	34,749	
	MARIE SMALLWOOD	ASSISTANT DEAN/ASSOCIATE DIRECTOR OF CAREER SERVICES		620100	38,547 153,376	
	KATHERINE RICE CLAYBORN	CAREER SERVICE		620120	900	
				020120	500	
	MEGAN HELMS	ADMINISTRATIVE SPECIALIST II		630100	16,370	21,827
	TERESA MURPHY	ADMINISTRATIVE SPECIALIST III		630100	27,586	
					43,956	
			Total		198,232	
	<u>COPY CENTER</u>					
	LANNY NOGGLE	PRINT SHOP MANAGER		630100	46,622	
	LANNY NOGGLE	CAREER SERVICE		630120	900	
			Total		47,522	
	COUNSELING CENTER					
	SUSAN SOBEL	DIRECTOR		620100	86,692	
	JAMES GUINEE	DIRECTOR DEVELOPMENTAL SKILLS		620100	47,991	

VP STUDENT SERVICES & INSTITUTIONAL DIVERSITY	REESA RAMSAHAI JASON RIBBING TINA LIVINGSTON  JAMES GUINEE	STAFF PSYCHOLOGIST STAFF COUNSELOR STAFF COUNSELOR CAREER SERVICE		ACCT CODE 620100 620100 620100	DEPT SALARY 44,980 43,268 43,293 266,224	TOTAL SALARY 47,602
	MARY MOODY KATHLEEN HINTON	ADMINISTRATIVE SPECIALIST III ADMINISTRATIVE SPECIALIST II		620120 630100 630100	26,812 17,094 43,906	700
			Total		311,592	
	COOPERATIVE EDUCATION PROGRAM CLIFTON FORD	ASSOCIATE DIRECTOR OF COOPERATIVE EDUCATION		620100	40,800	
	MEGAN HELMS CANDICE ASHCRAFT	ADMINISTRATIVE SPECIALIST II ADMINISTRATIVE SPECIALIST II		630100 630100	5,457 21,827 27,284	21,827
			Total		68,084	
	DEAN OF STUDENT SERVICES GARY ROBERTS	DEAN OF STUDENTS		620100	75,087	
	GARY ROBERTS	CAREER SERVICE		620120	900	
			Total		75,987	
	DISABILITY SUPPORT SERVICES CRYSTAL HILL DORIS PIERCE VACANT	DIRECTOR ASSOCIATE DIRECTOR ASSISTANT DIRECTOR		620100 620100 620100	54,454 43,860 33,000 131,314	
	CRYSTAL HILL DORIS PIERCE	CAREER SERVICE CAREER SERVICE		620120 620120	700 700 1,400	
	RACHEL MEREDITH	ADMINISTRATIVE SPECIALIST II		630100	21,827	
			Total		154,541	
	DIVISION STRATEGY JOHN FINCHER MATHILDA HATFIELD	ASSISTANT VP OF DIVISION STRATEGY & ASSESSMENT ASSISTANT DIRECTOR		620100 620100	36,373 45,152 81,525	72,746
	JOHN FINCHER	CAREER SERVICE		620120	300	

MATHILDA HATFIELD	CAREER SERVICE	Total	ACCT CODE 620120	DEPT SALARY 700 1,000 82,525	TOTAL SALARY
STUDENT WELLNESS AND DEVELOPMENT					
JOHN FINCHER	ASSISTANT VP OF DIVISION STRATEGY & ASSESSMENT		620100	36,373	72,746
JENNA DAVIDSON	DIRECTOR OF STUDENT WELLNESS & DEVELOPMENT		620100	38,084	, -
				74,457	
JOHN FINCHER	CAREER SERVICE		620120	300	
ALICIA HINECLEV	ADMINISTRATIVE SPECIALIST II		620100	22.625	
ALICIA HINESLEY	ADMINISTRATIVE SPECIALIST II		630100	23,625	
		Total		98,382	
STUDENT LEADERSHIP					
STEVEN SHOOK	ASSISTANT DIRECTOR STUDENT LEADERSHIP		620100	30,600	
		Total		30,600	
DIVERSITY AND COMMUNITY					
ANGELA JACKSON	DIRECTOR/ASSOCIATE DEAN		620100	54,915	
KAYLON BRADFORD	ASSOCIATE DIRECTOR		620100	35,728	
				90,643	
ANGELA JACKSON	CAREER SERVICE		620120	600	
		Total		91,243	
STUDENT LIFE					
WENDY HOLBROOK	ASSOCIATE DEAN FOR STUDENT LIFE		620100	63,744	
DUSTIN HARGIS	ASSISTANT DIRECTOR OF STUDEN LIFE		620100	36,720	
MARILYN SHURLEY	DIRECTOR OF SORORITY LIFE		620100	37,793	
BRANDON PRICE	COORDINATOR OF STUDENT ORGANIZATIONS & UNIVERSITY EVENTS		620100	31,833	
				170,090	
WENDY HOLBROOK	CAREER SERVICE		620120	700	
TERESSA BOLLINGER	ADMINISTRATIVE SPECIALIST II		630100	23,625	
TENESSA BOLLINGEN	ADMINISTRATIVE SI EGIALIST II		030100	23,023	
		Total		194,415	
INTRAMURALS					
LOGAN WILE	PROJECT COORDINATOR		620100	6,454	34,823
DALIJA CTDA CIV	ADAMANGED ATIVE COECIALIST III		620122	= 0.0 -	20.022
PAULA STRACK	ADMINISTRATIVE SPECIALIST III		630100	5,806	29,032
PAULA STRACK	CAREER SERVICE		630120	180	900
	o men service		330120	100	500
		Total		12,440	

VP STUDENT SERVICES & INSTITUTIONAL DIVERSITY

				ACCT	DEPT	TOTAL
				CODE	SALARY	SALARY
VP STUDENT	CAMPUS MAIL SERVICE					
SERVICES & INSTITUTIONAL	STEPHEN HILL	MAIL SERVICES OFFICER	<b>-</b> 1	630100	9,527	19,055
DIVERSITY			Total		9,527	
	HPER RECREATION					
	RICHARD HAMMOND	DIRECTOR		620100	80,580	
	ARACELIS SERVEDIO	ASSOCIATE DIRECTOR		620100	51,999	
	VACANT	ASSISTANT DIRECTOR- HPER FACILITIES NIGHT MANAGER		620100	30,300	
	LOGAN WILE	PROJECT COORDINATOR		620100	28,369	34,823
	ARIAN STORY	PROGRAM COORDINATOR- FITNESS CENTER		620100	44,106	
	JAROD MATHENEY	PROGRAM COORDINATOR- FACILITIES		620100	34,823	
	ANTHONY FILLIPPINO	PROJECT COORDINATOR- OUTDOOR RECREATION		620100	35,792	
	JACK FULMER	PROJECT COORDINATOR, ASSISTANT DIRECTOR- INTRAMURALS & RECREATION		620100	34,190	
					340,159	
	ARACELIS SERVEDIO	CAREER SERVICE		620120	700	
	Allacello Sellacolo	CARLER SERVICE		020120	700	
	KARI GRAY	ASSISTANT DIRECTOR OF CAMPUS RECREATION-AQUATICS		630100	31,020	
	JENNIFER ADAMS	ADMINISTRATIVE SPECIALIST II		630100	22,488	
	PAULA STRACK	ADMINISTRATIVE SPECIALIST III		630100	23,226	29,032
					76,734	
	JACK FULMER	CAREER SERVICE		630120	800	
	PAULA STRACK	CAREER SERVICE		630120	720	900
					1,520	
		CONTINCENCY DESERVE		620150	1.525	
		CONTINGENCY RESERVE		630150	1,535	
			Total		420,648	
	STUDENT CENTER					
	HENRY PHELPS IV	DIRECTOR/ASSOCIATE DEAN		620100	76,351	
	WILLIAM STANTON	DIRECTOR OF NEW STUDENT PROGRAMS		620100	44,494	
	MONTY ROWELL	ASSISTANT DIRECTOR OF THE STUDENT CENTER		620100	47,380	
	KENDRA REGEHR	ASSISTANT DEAN OF STUDENTS		620100	47,798	
					216,023	
	HENRY PHELPS IV	CAREER SERVICE		620120	900	
	MONTY ROWELL	CAREER SERVICE		620120	700	
	KENDRA REGEHR	CAREER SERVICE		620120	700	
	NEIDIN NEGETI	S. IN. E. I. S. E. I.		020120	2,300	
	CARLA CRANT	ADMINISTRATIVE SPECIALIST III		620100	20.05	
	CARLA GRANT HEATHER HARRISON	ADMINISTRATIVE SPECIALIST III		630100	29,836	
	GREGORY CHATMAN	ADMINISTRATIVE SPECIALIST II INSTITUTIONAL SERVICES ASSISTANT		630100 630100	21,827 19,326	
	ANTHONY LIND	SPECIAL EVENTS COORDINATOR		630100	25,521	
	MARCUS CHANDLER	INSTITUTIONAL SERVICES ASSISTANT		630100	19,326	
	CHARLOTTE HUCKABAY	INSTITUTIONAL SERVICES ASSISTANT		630100	19,326	
	JANELL KELLEY	INSTITUTIONAL SERVICES ASSISTANT		630100	20,634	
	SHERMAN EARNEST	INSTITUTIONAL SERVICES ASSISTANT		630100	19,326	
	IARER WOOD	COMPLITED CLIDDOODT CDECIALIST		630100	25,020	

COMPUTER SUPPPORT SPECIALIST

JARED WOOD

35,910

211,032

630100

			-	ACCT	DEPT	TOTAL
			(	CODE	SALARY	SALARY
VP STUDENT	CARLA GRANT	CAREER SERVICE	63	30120	900	
SERVICES &	GREGORY CHATMAN	CAREER SERVICE	63	30120	600	
INSTITUTIONAL	MARCUS CHANDLER	CAREER SERVICE		30120	600	
DIVERSITY	CHARLOTTE HUCKABAY	CAREER SERVICE	63	30120	600	
	JANELL KELLEY	CAREER SERVICE	63	30120	700	
					3,400	
		SHIFT DIFFERENTIAL	63	30125	1,000	
		CONTINGENCY RESERVE	63	30150	3,836	
			Total		437,591	
	STUDENT HEALTH SERVICES					
	RANDY PASTOR	CLINIC PHYSICIAN/MEDICAL DIRECTOR		20100	182,842	
	ROCHELLE MCFERGUSON	CLINIC COORDINATOR		20100	73,598	
	SANDY CHILDRESS	MEDICAL COORDINATOR		20100	62,276	
	STEPHANIE HINSLEY	X-RAY LABORATORY SPECIALIST		20100	34,680	
	VIRGINIA HENSLEY-SEAMON	ADVANCED PRACTICE NURSE		20100	81,175	
	AMBER HARRELL	ADVANCED PRACTICE NURSE/10 MONTHS		20100	67,646	
	LEAH MARTIN	ADVANCED PRACTICE NURSE	62	20100	86,586	
					588,803	
	SANDY CHILDRESS	CAREER SERVICE	62	20120	600	
	S. H.O. I. C. H.E. H.E. S.	o meen believe	0.	20120	000	
	LISA CRAFFORD	FISCAL SUPPORT ANALYST	63	30100	31,039	
	CHRISTINA BERGMANN	LAB SUPERVISOR/COORDINATOR	63	30100	25,987	
	WILMA SANDERS	HEALTH SERVICES SPECIALIST II	63	30100	25,987	
	JENNIFER ROBINSON	LICENSED PRACTICAL NURSE	63	30100	27,333	
	KATHRYN EDWARDS	LICENSED PRACTICAL NURSE	63	30100	38,897	
	SANDRA KEMP	LICENSED PRACTICAL NURSE	63	30100	28,715	
	PHUSHONA WRIGHT	LICENSED PRACTICAL NURSE	63	30100	28,715	
					206,673	
	LISA CRAFFORD	CAREER SERVICE	63	30120	600	
	WILMA SANDERS	CAREER SERVICE	63	30120	700	
	KATHRYN EDWARDS	CAREER SERVICE	63	30120	700	
	SANDRA KEMP	CAREER SERVICE	63	30120	700	
	PHUSHONA WRIGHT	CAREER SERVICE	63	30120	600	
					3,300	
		CONTINGENCY RESERVE	63	30150	4,134	
			Total		803,510	
			. 0		555,510	
	POST OFFICE					
	JAMES HAYES	FACILITY MANAGER I	63	30100	26,752	
	STEPHEN HILL	MAIL SERVICES OFFICER		30100	9,528	19,055
	RICHARD SUITS	MAIL SERVICES COORDINATOR	63	30100	20,961	
					57,241	

630120

700

CAREER SERVICE

JAMES HAYES

VP STUDENT SERVICES & INSTITUTIONAL DIVERSITY RADIO STATION STEVEN OWENS	RADIO STATION	CONTINGENCY RESERVE	Total	ACCT CODE 630150	DEPT SALARY 1,145 59,086	TOTAL SALARY
		DIRECTOR OF BROADCAST SERVICES		620100	39,526	
	STEVEN OWENS	CAREER SERVICE		620120	600	
			Total		40,126	
		DIVISIO	N TOTAL		3,610,863	

		ACCT	DEPT	TOTAL
		CODE	SALARY	SALARY
VP FOR INSTITUTIONAL ADVANCEMENT				
KALE GOBER	VP FOR INSTITUTIONAL ADVANCEMENT	620100	165,000	
		Total	165,000	
OFFICE FOR INSTITUTIONAL ADVANCEMENT				
VACANT	EXECUTIVE DIRECTOR OF DEVELOPMENT	620100	65,650	
VACANT	DIRECTOR PLANNED GIVING	620100	60,600	
MAEGAN DYSON	DEVELOPMENT ASSOCIATE	620100	12,500	49,449
JOAN SHOFNER	DIRECTOR OF ADVANCEMENT RESEARCH	620100	76,846	
VACANT	MAJOR GIFTS OFFICER	620100	52,520	
PENNY HATFIELD	DIRECTOR OF ADVANCEMENT COMMUNICATIONS	620100	77,806	
HALEY FOWLER	DIRECTOR OF ANNUAL GIVING	620100	53,570	
BETH ADAIR	ASSISTANT TO THE VICE PRESIDENT	620100	32,640	
BRAD TEAGUE	ATHLETIC DIRECTOR	620100		157,973
STEVE CAMPBELL	HEAD COACH	620100		190,587
VACANT	MAJOR GIFTS OFFICER	620100	50,267	
			557,044	
CAROLYN ISHEE	CAREER SERVICE	620120	700	
PENNY HATFIELD	CAREER SERVICE	620120	900	
HALEY FOWLER	CAREER SERVICE	620120	600	
BRAD TEAGUE	CAREER SERVICE	620120	150	
			2,350	
GLEB POLOVTSEV	COMPUTER SUPPORT SPECIALIST	630100	37,357	
TRACY MONIN	FISCAL SUPPORT ANALYST	630100	29,251	
VICKIE PARKE	COMPUTER SUPPORT TECHNICIAN	630100	31,038	
			97,646	
VICKIE PARKE	CAREER SERVICE	630120	700	
		Total	657,740	
OFFICE OF ALUMNI RELATIONS				
JESSE THILL	DIRECTOR	620100	64,260	
CARMEN HARPER	ASSISTANT DIRECTOR OF ALUMNI SERVICES	620100	36,057	
VACANT	ASSISTANT DIRECTOR OF MEMBERSHIP & MARKETING	620100	40,400	
			140,717	
EMILY HARTLE	ADMINISTRATIVE SPECIALIST III	630100	25,268	
		050100	23,200	
		Total	165,985	

VP INSTITUTIONAL ADVANCEMENT

DIVISION TOTAL

988,725

			ACCT CODE	DEPT SALARY	TOTAL SALARY
VP INFORMATION	VP INFORMATION SYSTEMS & TECHNOLOGY		CODE	JALANI	JALAKI
SYSTEMS &	BASE SALARY DOES NOT INCLUDE SHIFT				
TECHNOLOGY	CHRIS DAVIS	VP FOR INFORMATION SYSTEMS & TECHNOLOGY	620100	163,200	
	TERRY BREWER	ASSOCIATE DIRECTOR PROGRAMMING & OPERATIONS	620100	83,887	
	CARL BAILEY	MANAGER OF DATABASE ADMINISTRATION	620100	55,631	
	KEVIN CARMICAL	ASSOCIATE DIRECTOR OF INFORMATION SECURITY	620100	64,388	
	WAYNE LUNSFORD	DIRECTOR OF NETWORKING & SYSTEMS ADMINISTRATION	620100	62,842	
	LEE STEVENS	SENIOR DATABASE ADMINISTRATOR	620100	60,782	
	JAMES XIN	FINANCE TECHNICAL SUPPORT SPECIALIST	620100	59,528	
	CORDELL DIELMANN	MANAGER OF USER SUPPORT	620100	55,080	
	ROBERT COAN	MANAGER OF SYSTEMS ADMINISTRATION	620100	55,080	
	TONYA MCKINNEY	PROJECT/PROGRAM ADMINISTRATOR	620100	54,612	
	JASON COLE	INSTITUTION INFORMATION TECHNOLOGY COORDINATOR	620100	58,261	
			-	773,291	
				,	
	CHRIS DAVIS	CAREER SERVICE	620120	700	
	TERRY BREWER	CAREER SERVICE	620120	900	
	CARL BAILEY	CAREER SERVICE	620120	600	
	KEVIN CARMICAL	CAREER SERVICE	620120	700	
	WAYNE LUNSFORD	CAREER SERVICE	620120	800	
	LEE STEVENS	CAREER SERVICE	620120	800	
	CORDELL DIELMANN	CAREER SERVICE	620120	600	
	TONYA MCKINNEY	CAREER SERVICE	620120	700	
	JASON COLE	CAREER SERVICE	620120	600	
				6,400	
				ŕ	
	DELOISE MOWDY	SYSTEMS SPECIALIST	630100	54,193	
	JEREMY BULLOCK	MANAGER OF NETWORKING	630100	48,480	
	HANS PFEIL	SYSTEMS ANALYST	630100	47,290	
	SUSAN HALL	SYSTEMS ANALYST	630100	52,525	
	JUDITH KINNISON	NETWORK SUPPORT ANALYST	630100	48,495	
	TED JOHNSON	NETWORK SUPPORT ANALYST	630100	48,495	
	ALAN HATTER	NETWORK SUPPORT ANALYST	630100	33,861	
	MICHAEL WARHURST	NETWORK SUPPORT ANALYST	630100	40,758	
	ROGER GELWICKS	COMPUTER SUPPORT SPECIALIST	630100	40,000	
	VACANT	INFORMATION SYSTEMS ANALYST	630100	43,217	
	JANICE AUSTIN	COMPUTER OPERATOR	630100	36,405	
	SCOTT WEAVER	NETWORK SUPPORT SPECIALIST	630100	43,217	
	PHILLIP ARNOLD	NETWORK SUPPORT SPECIALIST	630100	48,415	
	RAYMOND STAHL	NETWORK SUPPORT SPECIALIST	630100	44,936	
	TINA WELLS	NETWORK SUPPORT SPECIALIST	630100	44,054	
	CASPER ZIMMEREBNER	NETWORK SUPPORT SPECIALIST	630100	44,936	
	NATHAN SAIN	NETWORK SUPPORT SPECIALIST	630100	44,440	
	RAYMOND TISTLE	SOFTWARE SUPPORT ANALYST	630100	41,088	
	CANDACE FISHER	COMPUTER SUPPORT ANALYST	630100	39,711	
	KEVIN HOLLINS	COMPUTER SUPPORT TECHNICIAN	630100	29,251	
	KENNETH HOYT	COMPUTER SUPPORT TECHNICIAN	630100	30,134	
	ROBERT BLAND	COMPUTER SUPPORT TECHNICIAN	630100	33,166	
	DAVID HAMILTON	COMPUTER SUPPORT TECHNICIAN	630100	33,166	
	MARY JACKSON	COMPUTER SUPPORT TECHNICIAN	630100	35,349	
	JOCELYN WHITE	SOFTWARE SUPPORT SPECIALIST	630100	33,666	
			_	1,039,248	
	DELOISE MOWDY	CAREER SERVICE	630120	800	

			CODE	SALARY	SALARY
VP INFORMATION	JEREMY BULLOCK	CAREER SERVICE	630120	700	
SYSTEMS &	HANS PFEIL	CAREER SERVICE	630120	600	
TECHNOLOGY	SUSAN HALL	CAREER SERVICE	630120	700	
	JUDITH KINNISON	CAREER SERVICE	630120	700	
	TED JOHNSON	CAREER SERVICE	630120	700	
	MICHAEL WARHURST	CAREER SERVICE	630120	700	
	JANICE AUSTIN	CAREER SERVICE	630120	900	
	PHILLIP ARNOLD	CAREER SERVICE	630120	600	
	RAYMOND STAHL	CAREER SERVICE	630120	700	
	CASPER ZIMMEREBNER	CAREER SERVICE	630120	700	
	CANDACE FISHER	CAREER SERVICE	630120	600	
	ROBERT BLAND	CAREER SERVICE	630120	600	
	MARY JACKSON	CAREER SERVICE	630120	900	
	JOCELYN WHITE	CAREER SERVICE	630120	600	
				10,500	
		SHIFT DIFFERENTIAL	630125	2,500	
		Tota	1	1,831,939	
	AUDIO VISUAL				
	MATTHEW TANNER	CLASSROOM TECHNOLOGY COORDINATOR	630100	38,816	
	MATTHEW TANNER	CAREER SERVICE	630120	600	
				20.446	
		Tota	1	39,416	
		DIVISION TOTAL		1 071 255	
		DIVISION TOTAL	1	1,871,355	

ACCT

DEPT TOTAL

				ACCT	DEPT	TOTAL
				CODE	SALARY	SALARY
ATHLETIC DIRECTOR	ATHLETICS ADMINISTRATION					
	BRAD TEAGUE	ATHLETIC DIRECTOR		620100		157,973
	MAEGAN DYSON	DEVELOPMENT ASSOCIATE		620100	25,383	49,449
	NATALIE SHOCK	ASSISTANT COMPLIANCE COORDINATOR		620100	57,207	
	KAI CADDY	VIDEO MARKETING COORDINATOR		620100	33,997	
	JOSHUA HEWITT	EQUIPMENT MANAGER		620100	30,906	
	DEREK WALTER	DIRECTOR OF TICKET OPERATIONS		620100	25,755	
					291,729	
	BRAD TEAGUE	CAREER SERVICE		620120	450	
	NATALIE SHOCK	CAREER SERVICE		620120	800	
	NATALLE SHOCK	CARLER SERVICE			1,250	
					1,230	
	NEIL SWANSON	AUDIO VISUAL COORDINATOR/PHOTOGRAPHER		630100	28,715	
	MILISA MOORE	HE INSTITUTIONS PROGRAM COORDINATOR		630100	31,643	
	CAROLE GOOD	ADMINISTRATIVE SPECIALIST II		630100	25,078	
	FELICIA LEONARD	ADMINISTRATIVE SPECIALIST III		630100	27,586	
					113,022	
					-,-	
	NEIL SWANSON	CAREER SERVICE		630120	600	
	MILISA MOORE	CAREER SERVICE		630120	600	
	CAROLE GOOD	CAREER SERVICE		630120	700	
	FELICIA LEONARD	CAREER SERVICE		630120	700	
					2,600	
		TEAM PHYSICIAN		620115	6,000	
		CONTINGENCY RESERVE		620130	85,000	
		CONTINGENCY RESERVE		620150	2,797	
			Total		E02 200	
			Total		502,398	
	WOMENS STRENGTH TRAINING					
	ALEXANDER FOTIOO	ASSISTANT COACH WOMEN'S STRENGTH		620100	30,906	
	ALEXANDER FOTIOO	ASSISTANT COACH WOWEN 3 STRENGTH		620100	30,900	
			Total		30,906	
			Total		30,300	
	CHEERLEADERS					
	MAEGAN DYSON	DEVELOPMENT ASSOCIATE		620100	6,611	49,449
					-,-	-,
		CONTINGENCY RESERVE		620115	6,000	
			Total		12,611	
	DANCE TEAM					
	MAEGAN DYSON	DEVELOPMENT ASSOCIATE		620100	4,955	49,449
			Total		4,955	
	SPORTS INFORMATION					
	STEVEN EAST	ASSISTANT DIRECTOR FOR MEDIA RELATIONS		620100	48,333	54,502
	JOSH GOFF	DIRECTOR OF BRANDING & STRATEGIC COMM.		620100	27,275	43,293

ATHLETIC DIRECTOR	CHARLES SKINNER	SPORTS INFO SPECIALIST		ACCT CODE 620100	<b>DEPT SALARY</b> 20,155 95,763	TOTAL SALARY 30,453
	STEVEN EAST	CAREER SERVICE	гоtal	620120	704 96,467	800
		'	IOLAI		96,467	
	STADIUM					
	DARRELL WALSH	SR ASSISTANT ATHLETIC DIR/OPERATIONS	6	620100	35,176	70,352
	GUNNAR BOYKIN	FACILITY COORDINATOR	6	620100	26,250	
					61,426	
	DARRELL WALSH	CAREER SERVICE	6	620120	400	800
		ELECTRICIAN	ŧ	620115	1,000	
		1	Γotal		62,826	
					02,020	
	STRENGTH & CONDITIONING					
	ROBERT STINER	ASSISTANT COACH	$\epsilon$	620100	46,359	
		٦	Γotal		46,359	
	FOOTBALL					
	STEVE CAMPBELL	HEAD COACH FOOTBALL		620100	155,434	190,587
	TONY DAVIS	ASSISTANT COACH FOOTBALL		620100	23,000	150,567
	JOSHUA JONES	ASSISTANT COACH FOOTBALL		620100	40,000	
	GREGORY STEWART	ASSISTANT COACH FOOTBALL		620100	82,396	
	NATHAN BROWN	ASSISTANT COACH FOOTBALL		620100	74,701	
	LARRY WARNER	ASSISTANT COACH FOOTBALL	6	620100	50,000	
	DANIEL AUGUSTINE	ASSISTANT COACH FOOTBALL	6	620100	76,586	
	PETER BENNETT	ASSISTANT COACH FOOTBALL		620100	47,308	
	MATTHEW KITCHENS	ASSISTANT COACH FOOTBALL		620100	38,760	
	RYAN HOWARD	ASSISTANT COACH FOOTBALL	6	620100	25,500	
					613,685	
	STEPHANIE CRAIN	ADMINISTRATIVE SPECIALIST III	6	630100	26,812	
	STEPHANIE CRAIN	CAREER SERVICE		630120	700	
	STELLIANTE CHAIN	CANCER SERVICE	,	030120	700	
		Т	otal		641,197	
	BASKETBALL - MEN					
	RUSS PENNELL	HEAD COACH		620100	139,077	
	MATTHEW SCHERBENSKE	ASSISTANT COACH BASKETBALL		620100	30,906	
	ANTHONY BOONE	ASSISTANT COACH BASKETBALL		620100	82,416	
	JOSHUA LOWERY	ASSISTANT COACH BASKETBALL	6	620100	25,500	
					277,899	
		,	Γotal		277,899	
	BASEBALL - MEN					
	ALLEN GUM	HEAD COACH BASEBALL	f	620100	84,064	
	NICK HARLAN	ASSISTANT COACH BASEBALL		620100	52,540	
					,	

ATHLETIC DIRECTOR	TRENT KLINE	ASSISTANT COACH BASEBALL		<b>ACCT</b> <b>CODE</b> 620100	DEPT SALARY 25,220 161,824	TOTAL SALARY
	ALLEN GUM	CAREER SERVICE		620120	600	
		T	otal		162,424	
	CROSS COUNTRY - MEN					
	RICHARD MARTIN JR	HEAD COACH CROSS COUNTRY		620100	20,883	83,530
	BEAU THERIOT	ASSISTANT COACH CROSS COUNTRY	(	620100	8,280 29,163	33,117
					29,163	
	RICHARD MARTIN JR	CAREER SERVICE		620120	225	900
		_				
		T	otal		29,388	
	TRACK & FIELD- MEN					
	RICHARD MARTIN JR	HEAD COACH CROSS COUNTRY		620100	20,883	83,530
	BEAU THERIOT	ASSISTANT COACH CROSS COUNTRY		620100	8,279	33,117
					29,162	
	RICHARD MARTIN JR	CAREER SERVICE		620120	225	900
		Т	otal		29,387	
	COLE MEN					
	GOLF - MEN STEVE RUNGE	HEAD COACH GOLF		620100	54,601	
	STEVERONGE	TEND CONCIL COLI	•	020100	34,001	
		T	otal		54,601	
	SOCCER - MEN ROSS DUNCAN	HEAD COACH SOCCER		620100	54,227	
	MITCHELL MCKAY	ASSISTANT COACH SOCCER		620100	34,569	
					88,796	
		Ţ	otal		88,796	
	BASKETBALL - WOMEN					
	SANDRA RUSHING	HEAD COACH WOMENS BASKETBALL	(	620100	105,088	
	GREG LONG	ASSISTANT COACH WOMENS BASKETBALL	(	620100	49,980	
	VACANT	ASSISTANT COACH WOMENS BASKETBALL		620100	18,360	
	MARY ROGERS	ASSISTANT COACH WOMENS BASKETBALL	(	620100	37,087	
					210,515	
		T	otal		210,515	
	SOFTBALL - WOMEN	HEAD COACH COFTDAIL		C20100	62.040	
	DAVID KUHN JENNIFER PARSONS	HEAD COACH SOFTBALL ASSISTANT COACH SOFTBALL		620100 620100	62,919 42,107	
	BRANDI DANNELLY	ASSISTANT COACH SOFTBALL ASSISTANT COACH SOFTBALL		620100 620100	42,107 36,793	
	on the statelline	ASSISTANT CONCIL SOFTENEE	,	020100	141,819	
					,	
		ī	otal		141,819	

ATHUSTIC DIDECTOR	CROCK COUNTRY WOMEN			ACCT CODE	DEPT SALARY	TOTAL SALARY
ATHLETIC DIRECTOR	CROSS COUNTRY - WOMEN RICHARD MARTIN JR	HEAD COACH CROSS COUNTRY		620100	20,882	83,530
	BEAU THERIOT	ASSISTANT COACH CROSS COUNTRY		620100	8,279 29,161	33,117
	RICHARD MARTIN JR.	CAREER SERVICE		620120	225	900
			Total		29,386	
	TRACK & FIELD- WOMEN					
	RICHARD MARTIN JR	HEAD COACH CROSS COUNTRY		620100	20,882	83,530
	BEAU THERIOT	ASSISTANT COACH CROSS COUNTRY		620100	8,279	33,117
	ARTHUR IGNACZAK	ASSISTANT COACH CROSS COUNTRY		620100	30,906 60,067	
	RICHARD MARTIN JR.	CAREER SERVICE		620120	225	900
			Total		60,292	
	GOLF - WOMEN					
	NATASHA VINCENT	HEAD COACH WOMENS GOLF		620100	54,601	
			Total		54,601	
	SOCCER - WOMEN					
	JEREMY BISHOP	HEAD COACH WOMENS SOCCER		620100	56,288	
	DEREK NICHOLS	ASSISTANT COACH WOMEN'S SOCCER/INSTRUCTOR		620100	42,211	
					98,499	
			Total		98,499	
	TENNIS-WOMEN					
	CASEY WHARTON	HEAD COACH WOMENS TENNIS/INSTRUCTOR		620100	36,057	
			Total		36,057	
	VOLEYPALL MOMEN					
	VOLLEYBALL - WOMEN JENNIFER JONES	HEAD COACH VOLLEYBALL		620100	61,200	
	MATTHEW HUSKEY	ASSISTANT COACH VOLLEYBALL		620100	40,290	
	JENNA JESTER	ASSISTANT COACH VOLLEYBALL		620100	28,560	
					130,050	
			Total		130,050	
	BEACH VOLLEYBALL					
		CONTINGENCY RESERVE		620150	28,000	
			Total		28,000	

DIVISION TOTAL

2,829,433

## **SALARY INDEX**

TITLE	PAGE
ACADEMIC ADVISING CENTER	61
ACCOUNTING	31
ADMISSIONS & ENROLLMENT SERVICES	29
ART	36
ASSOCIATE PROVOST	54
ASSOCIATE VP FOR INSTITUTIONAL DIVERSITY	76
ATHLETIC ACADEMIC ADVISING	56
ATHLETICS ADMINISTRATION	85
AUDIO VISUAL	84
BASEBALL-MEN	86
BASKETBALL-MEN	86
BASKETBALL-WOMEN	87
BEACH VOLLEYBALL	88
BEARCARD SYSTEM	73
BIOLOGY	50
BOOKSTORE	72
BUDGET OFFICE	69
BUILDING MAINTENANCE	63
CAMPUS MAIL SERVICE	79
CANDIDATE SERVICES & FIELD EXPERIENCE	35
CAREER SERVICES	76
CENTER FOR COMMUNITY AND ECONOMIC DEVELOPMENT	29
CENTER FOR TEACHING EXCELLENCE	55
CHANNEL 6	38
CHEERLEADERS	85
CHEMISTRY	51
CHIEF OF STAFF	27
CHILD STUDY CENTER	34
COLLEGE SOUARE RETIREMENT CENTER	74

TITLE	PAGE
COMMUNITY SCHOOL OF MUSIC	40
COMPLIANCE OFFICE FOR FINANCE & ADMINISTRATION	69
COMPUTER SCIENCE	52
CONCURRENT ENROLLMENT	59
CONTINGENCY RESEVE	69
COOPERATIVE EDUCATION PROGRAM	77
COPY CENTER	76
COUNSELING CENTER	76
CROSS COUNTRY-WOMEN	88
CROSS COUNTRY-MEN	87
CUSTODIAL CARE	65
DANCE TEAM	85
DEAN OF STUDENT SERVICES	77
DEAN/BUSINESS	31
DEAN/EDUCATION	33
DEAN/FINE ARTS & COMMUNICATION	36
DEAN/GRADUATE SCHOOL	59
DEAN/HEALTH & BEHAVIORAL SCIENCES	41
DEAN/HEALTH & BEHAVIORAL SCIENCES-PART TIME TEACHING	41
DEAN/LIBERAL ARTS	46
DEAN/LIBERAL ARTS-PART TIME TEACHING	46
DEAN/NATURAL SCIENCE/MATH	50
DEPARTMENT OF COMMUNICATION SCIENCE AND DISORDERS	45
DEPARTMENT OF ELEMENTARY, LITERACY AND SPECIAL EDUCATION	34
DISABILITY SUPPORT SERVICES	77
DIVERSITY AND COMMUNITY	78
DIVISION STRATEGY	77
DRAMA	37
ECONOMICS	31
ENGLISH	46

TITLE	PAGE
ENVIRONMENTAL HEALTH & SAFETY	63
EXECUTIVE VICE PRESIDENT & PROVOST	54
EXERCISE & SPORTS SCIENCE	42
FAMILY & CONSUMER SCIENCE	41
FILM, THEATRE, & CREATIVE WRITING	37
FINANCIAL ACCOUNTING	70
FOOD SERVICE CAFETERIA	74
FOOTBALL	85
GENERAL HOUSING MAINTENANCE	73
GEOGRAPHY	54
GOLF-MEN	87
GOLF-WOMEN	88
GRANTS & CONTRACTS ACCOUNTING	69
GROUNDS MAINTENANCE	67
HEALTH SCIENCES	41
HISTORY	47
HONORS COLLEGE	55
HOUSING OFFICE	72
HPER RECREATION	79
HUMAN RESOURCES & RISK MANAGEMENT	27
INSTITUTIONAL RESEARCH	60
INSTRUCTIONAL RESERVES	56
INTENSIVE ENGLISH	49
INTERNAL AUDITOR	26
INTERNATIONAL ENGAGEMENT	60
INTRAMURALS	78
LEADERSHIP PHD	33
LEADERSHIP STUDIES	36
LEARNING COMMUNITIES	62
LEGAL COUNSEL & FEES	25

TITLE	PAGE
LIBRARY 24/5 PROJECT	58
MANAGEMENT INFORMATION SYSTEMS	32
MARKETING/MANAGEMENT	32
MASHBURN INSTITUTE	34
MASTER BUSINESS ADMINISTRATION	33
MATHEMATICS	52
MILITARY SCIENCE	46
MOTOR POOL	68
MOVING	68
MUSIC	38
NCATE	33
OCCUPATIONAL THERAPY	43
OFFICE FOR INSTITUTIONAL ADVANCEMENT	82
OFFICE OF ALUMNI RELATIONS	82
OFFICE OF ARCHIVES	58
OFFICE OF ASSESSMENT	55
OFFICE OF STUDENT SUCCESS	61
OTHER CREDIT COURSES	59
OUTREACH AND COMMINUTY ENGAGEMENT-ADMININSTRATION	28
OUTREACH AND COMMUNITY ENGAGEMENT-CAMPS AND CONFERENCES	28
OUTREACH AND COMMUNITY ENGAGEMENT-NON-CREDIT	28
PBX	68
PERKINS STUDENT LOANS	71
PHILOSOPHY & RELIGION	47
PHYSICAL PLANT ADMINISTRATION	63
PHYSICAL THERAPY	44
PHYSICS & ASTRONOMY	53
POLITICAL SCIENCE	48
POST OFFICE	80
PRESIDENT'S OFFICE	25

TITLE	PAGE
PROVOST'S PART-TIME TEACHING POOL	56
PSYCHOLOGY/COUNSELING	45
PURCHASING	70
RADIATION SAFETY EQUIPMENT	54
RADIO STATION	81
REGISTRAR'S OFFICE	58
RESEARCH ADMINISTRATION	60
RESEARCH COMPLIANCE	60
REYNOLDS PERFORMANCE HALL	40
SABBATICALS	56
SCHOOL OF NURSING	43
SERVICE LEARNING	29
SHUTTLE BUS	68
SOCCER-MEN	87
SOCCER-WOMEN	88
SOCIOLOGY, CRIMONOLOGY, & ANTHROPOLOGY	48
SOFTBALL-WOMEN	87
SPONSORED PROGRAMS ADMINISTRATION	60
SPORTS INFORMATION	85
STADIUM	86
STRENGTH & CONDITIONING	86
STUDENT ACCOUNTS	70
STUDENT CENTER	79
STUDENT FINANCIAL AID	71
STUDENT HEALTH SERVICES	80
STUDENT LEADERSHIP	78
STUDENT LIFE	76
STUDENT WELLNESS AND DEVELOPMENT	78
SUMMER TEACHING SALARIES	60
TEACHING AND LEARNING	34

TITLE	PAGE
TECHNOLOGY LEARNING CENTER	35
TENNIS-WOMEN	88
TORREYSON LIBRARY	57
TRACK & FIELD-MEN	87
TRACK & FIELD-WOMEN	88
TUTORING SERVICES	62
UCA CORE/GENERAL EDUCATION	55
UCA STEM INSTITUTE	53
UNIVERSITY COLLEGE	56
UNIVERSITY POLICE	25
UNIVERSITY RELATIONS & CREATIVE SERVICES	27
UNIVERSITY TESTING	57
UNIVERSITY TRAINING	76
VETERAN SERVICES	59
VOLLEYBALL-WOMEN	88
VP FINANCE & ADMINISTRATION	63
VP FOR INSTITUTIONAL ADVANCEMENT	82
VP INFORMATION SYSTEMS & TECHNOLOGY	83
VP STUDENT SERVICES & INSTITUTIONAL DIVERSITY	76
WAREHOUSE	69
WELLNESS COORDINATOR	28
WOMENS STRENGTH TRAINING	85
WORLD LANGUAGE, LITERATURES, & CULTURES	49
WRITING, COMMUNICATION, PUBLIC RELATIONS, JOURNALISM	39

